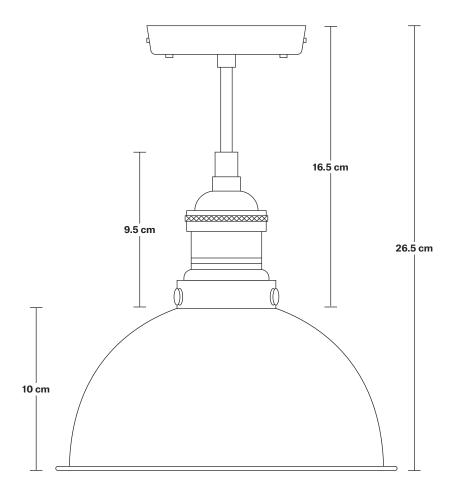
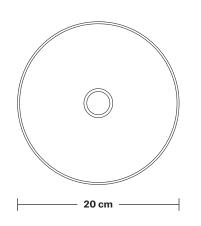
Brooklyn Dome Flush Mount - 8 Inch

Product Code: BR-DFM8

H: 26.5 cm x W: 20 cm x D: 20 cm







SPECIFICATIONS

We meet all UK and EU lighting and safety regulations.

Our products are hand finished to ensure an authentic vintage look and therefore the may vary slightly from those shown in the images.

Bulb required: Standard screw (E27) fitting, max 40W.

Shade weight: 0.4 kg | **Holder weight:** 0.5 kg

Maximum weight: 0.9kg

INFORMATION

Finishes: Brass, Pewter, Copper, Copper & Pewter, Brass & Pewter.

Ready to be installed, installation required.

Wall mount screws not included.

Holders available: Brass, Pewter and Copper.

DIMENSIONS

Shade Diameter: 20 cm / 8"

Shade Height (no holder): 10 cm / $4^{\prime\prime}$

Holder Diameter: 6 cm / 2.5"

Holder Height: 18 cm / 7.1"

Ceiling Rose Diameter: 12 cm / 4.9"

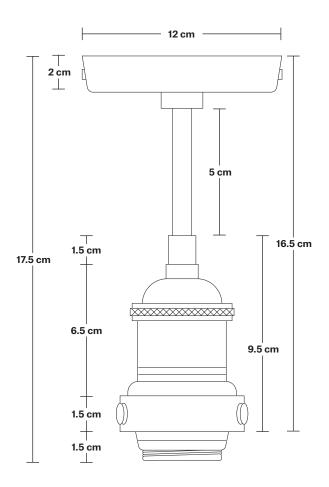
Ceiling Rose Height: 2 cm / 0.8"

INDUSTVILLE

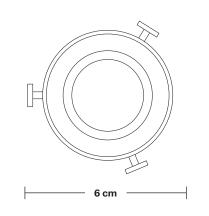
Brooklyn Flush Mount Holder

Product Code: BR-FM

H: 17.5 cm x W: 12 cm x D: 12 cm







SPECIFICATIONS INFORMATION DIMENSIONS We meet all UK and EU lighting and Finishes: Brass, Pewter and Copper. Holder Diameter: 12 cm / 4.7" safety regulations.

Our products are hand finished to ensure an

authentic vintage look and therefore the may vary slightly from those shown in the images.

Bulb required: Standard screw (E27) fitting, max 40W.

Weight: 0.5 kg

Ready to be installed, installation required.

Wall mount screws not included.

Ceiling rose: Pewter.

Holder Height: 17.5 cm / 6.9"

Ceiling Rose Diameter: 12 cm / 4.7"

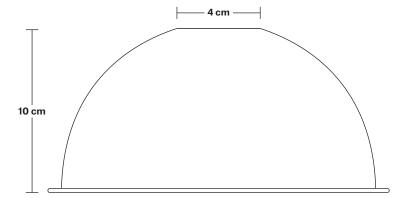
Ceiling Rose Depth: 2 cm / 0.8"

INDUSTVILLE

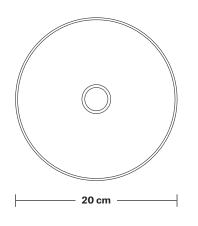
Dome - 8 Inch - Shade Only

Product Code: D8-SO

H: 10 cm x W: 20 cm x D: 20 cm







SPECIFICATIONS	INFORMATION	DIMENSIONS
Ve meet all UK and EU lighting and after regulations.	Finishes: Brass, Pewter, Copper, Copper & Pewter, Brass & Pewter.	Shade Diameter: 20 cm / 8" Shade Height: 10 cm / 4"
safety regulations.		
Our products are hand finished to ensure an authentic vintage look and therefore the may vary slightly from those shown in the images.	Ready to be installed, installation required.	_
	Wall mount screws not included.	
ulb required: Standard screw (E27) fitting, nax 40W.		_
Shade weight: 0.4 kg	_	

INDUSTVILLE

Dome - 8 Inch - Pewter & Brass

Shade Only		
Dome - 8 Inch - Pewter & Brass - Shade Only	D8-BP-SO	
Brooklyn Dome Pendant - 8 Inch - Pewter & Brass		
Brooklyn Dome Pendant - 8 Inch - Pewter & Brass - Brass Holder	BR-DP8-BP-BH	
Brooklyn Dome Pendant - 8 Inch - Pewter & Brass - Pewter Holder	BR-DP8-BP-PH	
Brooklyn Dome Flush Mount - 8 Inch - Pewter & Brass Brooklyn Dome Flush Mount - 8 Inch - Pewter & Brass - Brass Holder	BR-DFM8-BP-BH	
Brooklyn Dome Flush Mount - 8 Inch - Pewter & Brass - Brass Holder	BR-DFM8-BP-BH	
Brooklyn Dome Flush Mount - 8 Inch - Pewter & Brass - Pewter Holder	BR-DFM8-BP-PH	
Brooklyn Dome Wall Light - 8 Inch - Pewter & Brass		
Brooklyn Dome Wall Light - 8 Inch - Pewter & Brass - Brass Holder	BR-DWL8-BP-BH	

Sleek Dome Pendant - 8 Inch - Pewter & Brass

Sleek Dome Pendant - 8 Inch - Pewter & Brass - Brass Holder	SL-DP8-BP-BH
Sleek Dome Pendant - 8 Inch - Pewter & Brass - Pewter Holder	SL-DP8-BP-PH