# melr.

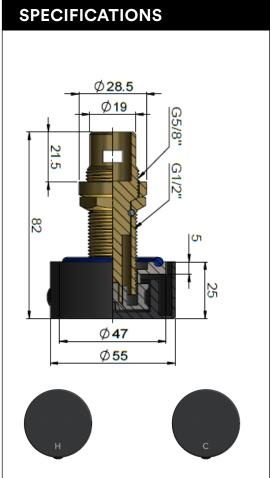


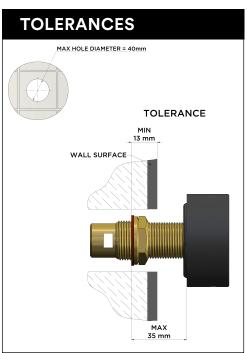
### **FEATURES**

- Refer to the Meir website for warranty terms & conditions, and available finishes.
- Flow rate 20 L p/m
- European ceramic cartridge
- · Solid brass construction
- · Box Weight 0.8 kg

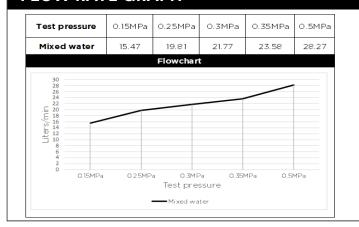
#### **CARE**

- Do not install tapware using any form of acetone silicones.
- Do not apply physical items (such as tools)directlytoproduct.
- Never use house-hold or commercial detergents, citrus based cleaners, or abrasive cleaners.
- Clean using a mild washing soap solution rinsed, and dry with a soft cloth.
- Check for any product defects before installation.
- Refer to the installation manual for correct installation.





## **FLOW RATE GRAPH**



# **CREDENTIALS**

• WaterMark AS/NZS 3718:2005

