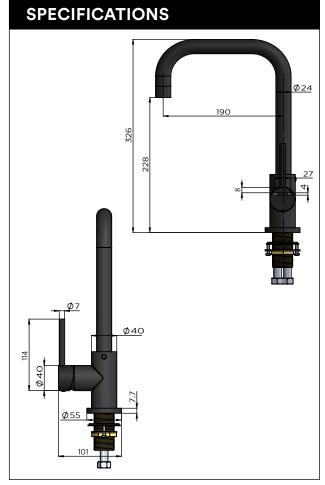
# meir.

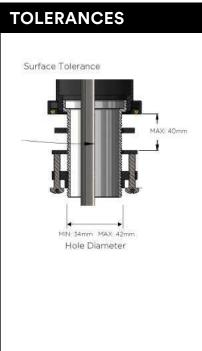
# **FEATURES**

- Refer to the Meir website for warranty terms & conditions, and available finishes.
- Flow rate **6** L p/m at 3 bar pressure.
- European components and cartridge
- Solid brass construction
- Box Weight 2.1 Kg

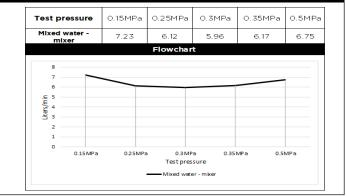
### **CARE**

- Do not install tapware using any form of acetone silicones.
- Do not apply physical items (such as tools) directly to product.
- Never use house-hold or commercial detergents, citrus based cleaners, or abrasive cleaners.
- Clean using a mild washing soap solution rinsed, and dry with a soft cloth.
- Check for any product defects before installation.
- Refer to the installation manual for correct installation.





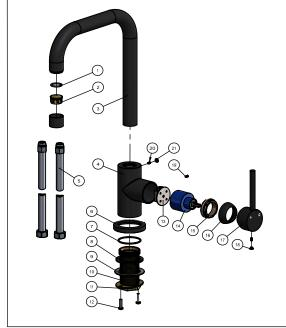
# **FLOW RATE GRAPH**



# **CREDENTIALS**

- Watermark AS/NZS3718WMKA25013
- 5-star WELS rated
- 6 litres p/minute
- WELS registration No: T36450

# **EXPLODED VIEW**



NO.	Part Number
1	Flat washer
2	Aerator
3	Spout
4	Body shell
5	SS Inlet hose
6	Base
7	O-ring
8	Flat washer
9	Washer
10	Mounting threaded pipe
11	Lock nut
12	Bolt
13	cartridge Base
14	D35 Cartridge
15	Nut
16	Decorative Cover
17	Handle
18	Screw Cover
19	Screw
20	Bolt
21	Grub screw cover