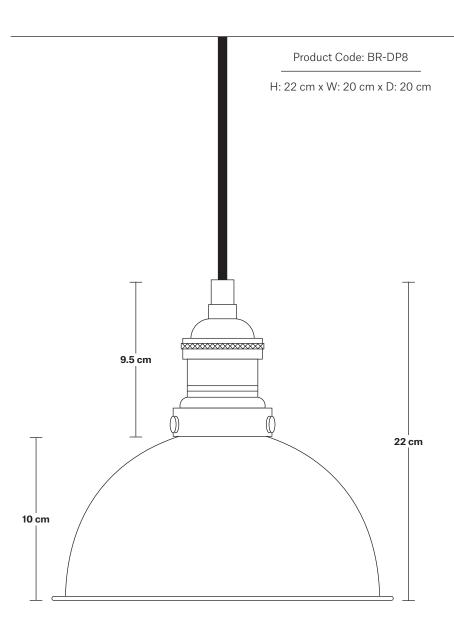
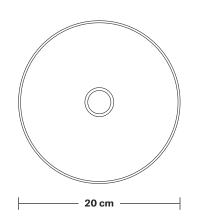
Brooklyn Dome Pendant - 8 Inch







SPECIFICATIONS

Finishes: Brass, Pewter, Copper, Copper &

DIMENSIONS

We meet all UK and EU lighting and safety regulations.

Our products are hand finished to ensure an authentic vintage look and therefore the may vary slightly from those shown in the images.

Bulb required: Standard screw (E27) fitting,

Holder weight: 0.5 kg **Shade weight:** 0.4 kg

Maximum weight: 0.9kg

Pewter, Brass & Pewter.

INFORMATION

Ready to be installed, installation required.

Wall mount screws not included.

Holders available: Brass, Pewter and Copper.

Flex: 1m Black Round Fabric Flex.

Ceiling rose: Pewter.

Shade Diameter: 20 cm / 8"

Shade Height: 10 cm / 4"

Holder Diameter: 6 cm / 2.5"

Holder Height: 11 cm / 4.3"

Ceiling Rose Diameter: 12 cm / 4.9"

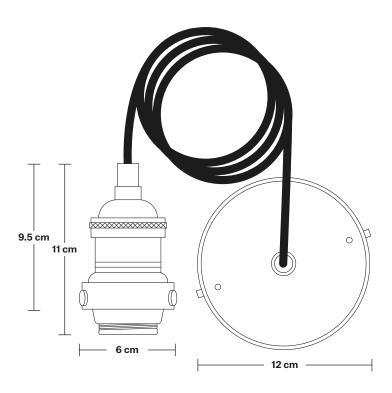
Ceiling Rose Height: 2 cm / 0.8"

INDUSTVILLE

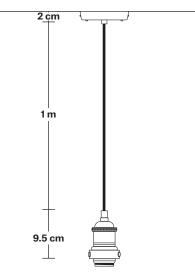
Brooklyn Cord Set ES E27 Bulb Holder

Product Code: BR-CS

H: 113 cm x W: 12 cm x D: 12 cm







SPECIFICATIONS INFORMATION DIMENSIONS

We meet all UK and EU lighting and safety regulations.

Our products are hand finished to ensure an authentic vintage look and therefore the may vary slightly from those shown in the images.

Bulb required: Standard screw (E27) fitting, max 40W.

Weight: 0.5 kg

Finishes: Brass, Pewter and Copper.

Ready to be installed, installation required.

Wall mount screws not included.

Flex: 1m Black Round Fabric Flex.

Ceiling rose: Pewter.

Bulb Holder Diameter: 6 cm / 2.5"

Bulb Holder Height: 11 cm / 4.3"

Ceiling Rose height: 12 cm / 4.9"

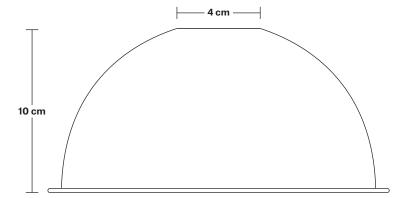
Full Drop: 113 cm / 44.5"

INDUSTVILLE

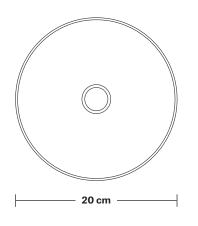
Dome - 8 Inch - Shade Only

Product Code: D8-SO

H: 10 cm x W: 20 cm x D: 20 cm







SPECIFICATIONS	INFORMATION	DIMENSIONS
Ve meet all UK and EU lighting and after regulations.	Finishes: Brass, Pewter, Copper, Copper & Pewter, Brass & Pewter. Ready to be installed, installation required. Wall mount screws not included.	Shade Diameter: 20 cm / 8"
arety regulations.		— Shade Height: 10 cm / 4"
Our products are hand finished to ensure an authentic vintage look and therefore the may		
ary slightly from those shown in the images.		
ulb required: Standard screw (E27) fitting, nax 40W.		_
Shade weight: 0.4 kg	_	

INDUSTVILLE

Dome - 8 Inch - Copper

Sha	de	On	lν
JIIa	uc		

Dome - 8 Inch - Copper - Shade Only

D8-C-S0

Brooklyn Dome Pendant - 8 Inch - Copper

Brooklyn Dome Pendant - 8 Inch - Copper - Pewter Holder	BR-DP8-C-PH
Brooklyn Dome Pendant - 8 Inch - Copper - Copper Holder	BR-DP8-C-CH

Brooklyn Dome Flush Mount - 8 Inch - Copper

Brooklyn Dome Flush Mount - 8 Inch - Copper - Pewter Holder	BR-DFM8-C-PH
Brooklyn Dome Flush Mount - 8 Inch - Copper - Copper Holder	BR-DFM8-C-CH

Brooklyn Dome Wall Light - 8 Inch - Copper

Brooklyn Dome Wall Light - 8 Inch - Copper - Pewter Holder	BR-DWL8-C-PH
Brooklyn Dome Wall Light - 8 Inch - Copper - Copper Holder	BR-DWL8-C-CH

Sleek Dome Pendant - 8 Inch - Copper

Sleek Dome Pendant - 8 Inch - Copper - Pewter Holder	SL-DP8-P-PH
Sleek Dome Pendant - 8 Inch - Copper - Copper Holder	SL-DP8-P-CH