## **CREATE A 5-STAR MEAL** WITHOUT LEAVING HOME.

And the second se

0

(2)39

300

COMPONENTS



inn

## YOUR INDOOR KITCHEN WILL WONDER WHERE YOU'VE BEEN. DON'T WORRY, WE WON'T TELL.

Napoleon takes the art of grilling to a higher level. Every feature, every material, is engineered to give the ultimate performance - so you can create unforgettable meals and memorable moments. And just like you, we're not some rookie behind the grill. Napoleon is a family-owned company with over 20 passionate years of grill-making experience. Every great meal starts with the best ingredients. Start yours with the best grill out there: Napoleon.



MILLI IIIII

## TABLE OF CONTENTS

# Choose your Grill:Prestige PRO° and Prestige\*4 - 7700 & 500 Series8 - 11Built-In Burners12 - 13

### **Building Your Outdoor Kitchen:**

Built-In Components	14 - 15
Oasis Modular Islands - Choosing Your Configuration	16 - 17
Oasis <sup>®</sup> Modular Island Components	18
Oasis" Modular Island - Installation and Specifications	19

### Cooking with your Oasis / Built-In:

Essential Accessories	20 - 21
Specifications	22 - 23



## PRESTIGE PRO<sup>®</sup> BUILT-INS

**PRESTIGE PRO**<sup>®</sup> Series Built-In Grills feature stainless steel construction and chrome accents for durable luxury.





Proximity light included on PRO models only





LED Spectrum NIGHT LIGHT Instant JETFIRE Ignition Control Knobs with SafetyGlow Easy to use ignition system The control knobs with SafetyGlow turn to red when a gas burner individually for quick burner is in use



shoots a jet flame to light each start-ups



Rear Infrared Rotisserie Burner Is perfect for creating meals with the included rotisserie kit and four forks



Infrared SIZZLE ZONE<sup>®</sup> Bottom Burners (BIPRO825RBI) Produce intense heat for even searing and perfect grill marks



9.5 mm Stainless Steel Iconic WAVE<sup>®</sup> Cooking Grids Contour design and construction The dual-level set up creates ensures consistent cooking



Dual-Level Stainless Steel Sear Plates even heat distribution and protects the burners



Integrated Wood Chip Smoker Tray Chip Smoker TrayInterior halogen lights illuminateThe smoker tray pulls out and is litthe cooking surface for with a dedicated gas tube burner night-time grilling (BIPRO825RBI & BIPRO665RB)



Interior Grill Lights

## **PRESTIGE PRO**<sup>TM</sup> **AND PRESTIGE**<sup>TM</sup> **GRILLS**



## PRESTIGE PRO<sup>®</sup>825

### BIPR0825RBI

Available in Propane BIPR0825RBIPSS-3 and Natural Gas BIPR0825RBINSS-3

106,000 BTU's 4 Stainless Steel Main Burners 2 Infrared Bottom Burners 1 Infrared Rear Burner 1 Stainless Steel Smoker Tray Burner 1 Stainless Steel Warming Burner Total Cooking Area: 1245 in<sup>2</sup> (8140 cm<sup>2</sup>)

Cart model available



Integrated **Wood Chip Smoker** Tray The smoker tray pulls out and is lit with a dedicated gas tube burner



Infrared **SIZZLE ZONE** Bottom Burners Produce intense heat for even searing and perfect grill marks



Rear Infrared Rotisserie Burner Is perfect for creating meals with the included rotisserie kit and four forks



## PRESTIGE PRO<sup>®</sup>665

### BIPR0665RB

Available in Propane BIPR0665RBPSS-3 and Natural Gas BIPR0665RBNSS-3

86,000 BTU's 5 Stainless Steel Main Burners 1 Infrared Rear Burner 1 Stainless Steel Smoker Tray Burner Total Cooking Area: 1000 in<sup>2</sup> (6510 cm<sup>2</sup>)

Cart model available



Integrated **Wood Chip Smoker** Tray





Rear Infrared Rotisserie Burner Is perfect for creating m with the included rotisse

Is perfect for creating meals with the included rotisserie kit and four forks



## PRESTIGE<sup>TT</sup> PRO 500 BIPR0500RB

Available in Propane BIPR0500RBPSS-3 and Natural Gas BIPR0500RBNSS-3

66,000 BTU's 4 Stainless Steel Main Burners 1 Infrared Rear Burner Total Cooking Area: 760 in<sup>2</sup> (4880 cm<sup>2</sup>)

Cart model available



Rear Infrared Rotisserie Burner Is perfect for creating meals with the included rotisserie kit and four forks



## PRESTIGE<sup>®</sup> 500 BIP500RB

Available in Propane BIP500RBPSS-3 and Natural Gas BIP500RBNSS-3

66,000 BTU's 4 Stainless Steel Main Burners 1 Infrared Rear Burner Total Cooking Area: 760 in<sup>2</sup> (4880 cm<sup>2</sup>)

Cart model available



Rear Infrared Rotisserie Burner Is perfect for creating meals with the included rotisserie kit and two forks

## 700 & 500 SERIES BIG44, BIG38, BIG32 & BI32

Made with 304 grade stainless steel and featuring seamless installation, the hub of your outdoor kitchen is as tough as it is beautiful. Stylish longevity, unparalleled performance.









NIGHT LIGHT Control Knobs with SafetyGlo The control knobs with S turn red when a burner is in use (700 Series Only)



Rear Infrared Rotisserie Burner Commercial quality rotisserie kit and forks utilizing the Contour design and construction rear infrared burner (700 Series Only) ensures consistent cooking



Instant JETFIRE<sup>®</sup> Ignition Easy to use ignition system shoots a jet flame to light each gas burner individually for quick start-ups



9.5mm Shot Blasted Stainless Steel Iconic WAVE Cooking Grids (7.5mm on 500 Series)



**Dual Position** Warming Racks provide added space for warming, toasting or baking (Two included on BIG44)



Temperature Gauge With Smoke 304 Stainless Steel and Sear Range Accurately measures the temperature of your grill for optimal seamless design temperature control



Trimless Design for Seamless Installation Built-in trim for better tolerance with cut-outs and no modifications to create a trimless design



**Dual-Level Stainless** Steel Sear Plates The multi-level set up creates even heat distribution and protects the burners (700 Series only)



Construction with brushed stainless steel trim for



Integrated Rotisserie Kit Storage On-hand for easy access for convenient rotisserie cooking

## 700 & 500 SERIES GRILLS



## BUILT-IN 700 SERIES 44" **BIG44RB**

Available in Propane BIG44RBPSS and Natural Gas BIG44RBNSS

108,000 BTU's 6 Stainless Steel Main Burners 2 Infrared Rear Burners Two Dual Position warming racks Total Cooking Area: 1100 in<sup>2</sup> (7090 cm<sup>2</sup>)



Rear Infrared Rotisserie Burner Is perfect for creating meals with the included rotisserie kit and four forks



## **BUILT-IN 700 SERIES 38" BIG38RB**

Available in Propane BIG38RBPSS and Natural Gas BIG38RBNSS

78,000 BTU's 5 Stainless Steel Main Burners 1 Infrared Rear Burner Total Cooking Area: 945 in<sup>2</sup> (6095cm<sup>2</sup>)



## BIG32RB

Available in Propane BIG32RBPSS and Natural Gas BIG32RBNSS

60,000 BTU's 4 Stainless Steel Main Burners 1 Infrared Rear Burner



Rear Infrared Rotisserie Burner Is perfect for creating meals with the included rotisserie kit and two forks



Rear Infrared Rotisserie Burner Is perfect for creating meals with the included rotisserie kit and two forks

## BUILT-IN 700 SERIES 32"

Total Cooking Area: 785 in<sup>2</sup> (3385 cm<sup>2</sup>)



## **BUILT-IN 500 SERIES 32" BI32**

Available in Propane BI32PSS and Natural Gas BI32NSS

48,000 BTU's 4 Stainless Steel Main Burners 7.5 mm Stainless Steel Iconic WAVE™ Cooking Grids Total Cooking Area: 785 in<sup>2</sup> (3385 cm<sup>2</sup>)



## **BUILT-IN BURNERS**



### **BUILT-IN 700 SERIES 18" DUAL INFRARED** BURNER **BIB18IR**

Available in Propane BIB18IRPSS and Natural Gas BIB18IRNSS

### 30.000 BTU's

Infrared SIZZLE ZONE Cooking Area: 17.5" x 18" Stainless Steel Protective Cover 9.5 mm Shot-blasted Stainless Steel Iconic WAVE<sup><sup>°</sup></sup> cooking grids



### **BUILT-IN 700 SERIES 18" POWER** BURNER BIB18PB

Available in Propane BIB18PBPSS and Natural Gas BIB18PBNSS

60.000 BTU's Inner ring burner: 25,000 BTU's Outer ring burner: 35.000 BTU's Dual Ring Range Burner for two-setting heat control Cooking Area: 17.5" x 18" Stainless Steel Protective Cover 9.5 mm Stainless Steel Rod cooking grid and features removable center ring for wok cooking



### **BUILT-IN 700 SERIES 18" DUAL RANGE** BURNER BIB18RT

Available in Propane BIB18RTPSS and Natural Gas BIB18RTNSS

30.000 BTU's Dual Range Burners Cooking Area: 17.5" x 18" Stainless Steel Protective Cover 9.5 mm Shot-blasted Stainless Steel **Iconic WAVE**<sup>®</sup> cooking grids



## **BUILT-IN 700 SERIES** 12" INLINE DUAL **RANGE BURNER** BIB12RT

Available in Propane BIB12RTPSS and Natural Gas BIB12RTNSS

30.000 BTU's Inline Dual Range Burners Cooking Area: 11.5" x 18" Stainless Steel Protective Cover 9.5 mm Shot-blasted Stainless Steel Iconic WAVE<sup>®</sup> cooking grids



# **BIB10IR**

and Natural Gas BIB10IRNSS

10.000 BTU's Infrared SIZZLE ZONE Cooking Area: 9" x 10.5"



### **E PERFECT STEAK.**

When buying a large steak, choose one that has a uniform thickness of about 1<sup>1</sup>/<sub>2</sub>". Buy a top quality cut that is well marbled to ensure tenderness. The better the quality of beef, the tastier your steak will be. For a quick sauce, jazz up store-bought BBQ sauce by adding chopped chilies, a little Worcestershire sauce, a splash of vinegar, some chopped fresh onions or garlic, or get creative.

## **BUILT-IN 700 SERIES 10" SINGLE INFRARED DROP-IN BURNER**

Available in Propane BIB10IRPSS

Stainless Steel Protective Cover 7.5 mm Shot-blasted Stainless Steel **Iconic WAVE**<sup>\*</sup> cooking grids



## **BUILT-IN 700 SERIES 10" SINGLE RANGE DROP-IN BURNER BIB10RT**

Available in Propane BIB10RTPSS and Natural Gas BIB10RTNSS

10.000 BTU's Single Range Burner Cooking Area: 9" x 10.5" Stainless Steel Protective Cover 7.5 mm Shot-blasted Stainless Steel **Iconic WAVE**<sup>•</sup> cooking grids



## **BUILT-IN 500** SERIES12" INLINE **DUAL RANGE BURNER** BI12RT

Available in Propane BI12RTPSS and Natural Gas BI12RTNSS

30.000 BTU's Dual Inline Range Burners Cooking Area: 11.75" x 18" Stainless Steel Protective Cover 7.5 mm Shot-blasted Stainless Steel Iconic WAVE<sup>®</sup> cooking grids



## **BUILT-IN 500 SERIES 10" SINGLE RANGE BURNER**

### **BI10RT**

Available in Propane BI10RTPSS and Natural Gas BI10RTNSS

10.000 BTU's Single Range Burner Cooking Area: 9" x 10.5" Stainless Steel Protective Cover 7.5 mm Shot-blasted Stainless Steel Iconic WAVE<sup>®</sup> cooking grids

NOTE: To provide power to the 700 Series Burner NIGHT LIGHT control knobs N370-1091-SER - Power Supply Kit is required when a Built-in 700 Series burner is installed without connecting to a Built-in 700 Series Grill. N750-0087 - 3ft Extension Wire is required if a Built-in 700 Series burner is installed beyond 3ft of a Built-in 700 Series Grill.

## **BUILT-IN COMPONENTS**



Stainless steel construction Integrated hangers for balanced installation Used for more versatile installation in a wide range of materials and finishes



### ZERO CLEARANCE LINERS

Expand design horizons with zero clearance liners allowing for more finishing material options on your custom outdoor kitchen. Each is constructed of 304 grade stainless steel and feature integrated balancing brackets.





30" X 24" DOUBLE DOOR BI-3024-2D



36" X 16" SINGLE DOOR & DOUBLE DRAWER CABINET DESIGNED FOR: BUILT-IN 38" GRILL (BIG38RB)

18" X 24"

BI-1824-1D



BI-3616-1D2DF

18" X 16" SINGLE SINGLE DOOR DRAWER BI-1816-1DR



18" ZERO **CLEARANCE LINER** DESIGNED FOR: BUILT-IN 18" BURNERS

(BIB18IR | BIB18RT | BIB18PB) BI-2423-ZCL



### SLIDE-OUT PROPANE TANK KIT **BI-TSK**



**BEVERAGE CENTER** BI-2418-BEV

### Napoleon has a vast offering of Built-in components to customize your grill island.

Many options of door and drawer components propane tank slider kits and zero clearance liners. The sleek stainless steel components complement any design.

- » Soft-closing cabinet doors and drawers
- » Seamless trim around all components provides flawless finish
- » Versatile solutions for endless design opportunities
- Anodized aluminum handles

BI-4224-1D1W shown: 42" x 24" large door & waste bin drawer and paper towel holder with Napoleon stamp detail inside components

## OASIS" MODULAR ISLAND

Choosing your configuration possibilities

## Select your Grill

Choose from Napoleon's line of grills ranging in sizes and features. Feed a crowd of up to 52 people with the Prestige PRO<sup>™</sup> 825 boasting a wide range of cooking methods from rotisserie grilling, smoking, and infrared grilling. If you're looking for something more economical, try the Built-in PRO<sup>™</sup> 500 Grill with four main burners and a cooking area that feeds up to 31 people.

# Select your Shape with Cabinets

Napoleon makes it easy with four configuration package options; the 100, 200, 300, and 400. You just have to select the desired cabinets starting with the under grill cabinet for your selected grill, and then the remaining cabinets. The 100 and 200 packages consist of 3 cabinets each, the 300 and 400 consist of 5 cabinets each. Remember that configuration possibilities are endless so you can add as many cabinets as needed to complete the outdoor oasis of your dreams.



Select your Top

0000000

To complete your outdoor oasis, you will need a finishing countertop. Consider stylish yet durable materials like granite or other stone that will hold up to harsh outdoor elements. Napoleon does not provide countertops so refer to your local authorized Napoleon dealer for assistance and inspiration.

.

Q Q Q -







Please use manual to properly assemble your built-in grill. Refer to the main manual for operating, cleaning, and maintenance instructions. This grill is designed for non-combustible enclosures only, and must be installed and serviced by a qualified installer to local codes. Drawings for reference only. Minimum 6" clearance required between grill and other appliance. Specifications subject to change without notice. \* Additional clearance may be required for openings. See owners manual

### LATE NIGHT ENTERTAINING

Being the biggest fans of BBQ, Napoleon feels you should always be able to enjoy your favorite grilled meal and we have developed technology that makes every meal better and more easily prepared. You can entertain into the late hours with features such as interior grill lights and NIGHT LIGHT<sup>™</sup> control knobs that illuminate for easy grilling and food preparation. Wishing you many unforgettable meals – grilled to perfection.

16

THE NAPOLEON OASIS<sup>®</sup> MODULAR ISLAND SERIES HAVE BEEN DEVELOPED WITH VERSATILITY IN MIND.





## PERSONALIZE YOUR OUTDOOR LIVING SPACE WITH THE LUXURIOUS OASIS" MODULAR ISLANDS

Choose the modules that fit your lifestyle and your budget. The cabinets can be assembled in virtually any combination to suit your individual needs. All cabinets are 35 ½" tall and 24" deep with 4 leveling feet for easy adjustment on any surface. The OASIS" OUTDOOR MODULAR ISLAND series can be assembled against any non-combustible wall of your home or as a standalone island.



## **OASIS<sup>™</sup> MODULAR ISLAND COMPONENTS**



**UNDER GRILL CABINET FOR:** 



UNDER GRILL CABINET FOR BIPR0665RB IM-UGC665-CN



**UNDER GRILL CABINET FOR BIPRO500RB & BIP500RB** IM-UGC500-CN



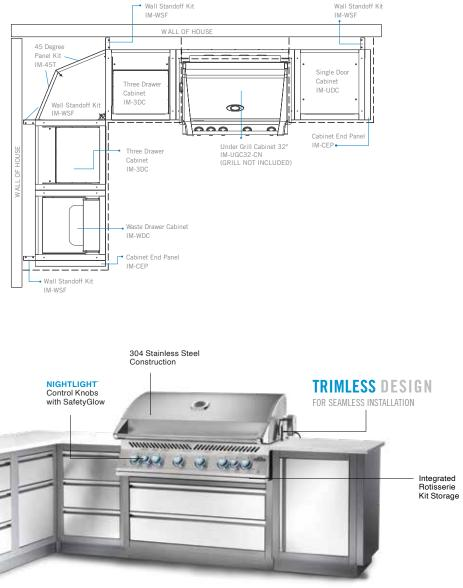
**UNDER GRILL CABINE FOR BIG32 & BI32** IM-UGC32-CN



**UNDER GRILL CABINET** FOR BIG38RB IM-UGC38-CN



**UNDER GRILL CABINET** FOR BIG44RB IM-UGC44-CN





BIPR0825RBI

IM-UGC825-CN

UNDER GRILL CABINET FOR BIB18IR, BIB18RT **& BIB18PB** IM-UGC18-CN



THREE DRAWER CABINET IM-3DC-CN



WASTE DRAWER WITH TWO DRAWER CABINET PAPER TOWEL HOLDER IM-WDC-CN



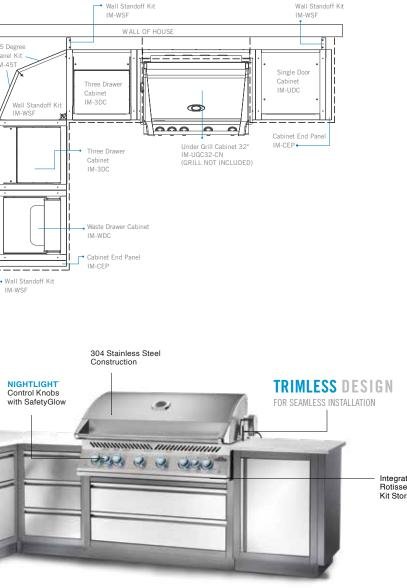
**PROPANE TANK OR** UNIVERSAL CABINETS IM-UTC-CN (SHOWN), IM-UDC-CN NFR0550USS LEFT OR RIGHT OPENING



STEEL FRIDGE

### OUTDOOR RATED STAINLESS OASIS" 45° LARGE TRANSITION PIECE

IM-45LT-CN DESIGNED FOR BIPRO665, BIPRO825 AND 18" BURNERS





WALL SPACER IM-WSE-CN



IM-45T-CN = 45° MUST USE IM-45LT-CN FOR BIPRO665. BIPRO825 AND 18" BURNERS



IM-2DC-CN

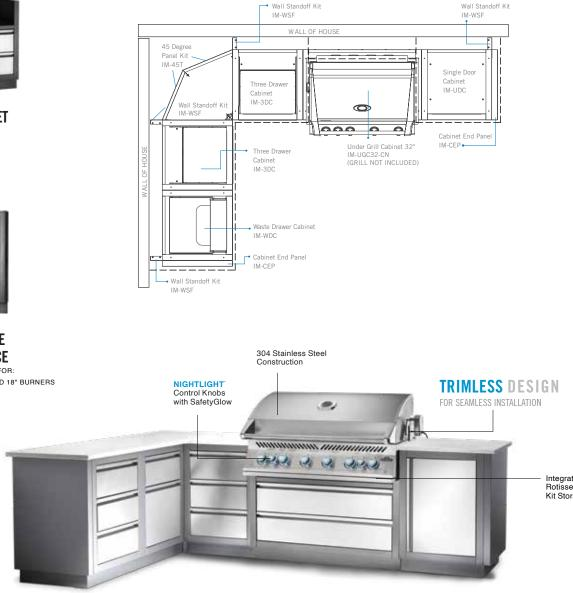
IM-CEP-CN



FRIDGE END PANEL IM-FEP-CN



FRIDGE MID PANEL IM-EMP-CN



The countertop\* material must be non-combustible if a grill is to be installed into it. They can be ordered in advance by drawing out the floor plan of how the cabinets will be situated and adding up the width measurements, allowing 1-2" of countertop overhang. Most countertop manufacturers are willing to come and take measurements after assembly of the cabinets is complete to ensure a perfect fit. For best results the countertop thickness should be between 3/" to 1 1/2" thick. The built-in grill comes with stainless steel brackets and hardware that allow the unit to rest on the countertop above the corresponding island cabinet for that unit. Granite is an excellent choice of countertop materials. Decorative countertops made of ceramic tile set on top of cement tiling board can be selected to match your surrounding backyard furniture color. \*Countertops must be ordered and supplied locally by the homeowner.

## PLAN YOUR OASIS

## THE MOST VERSATILE **COOKING STYLES AVAILABLE**



### **DIRECT COOKING VS. INDIRECT COOKING**

irect Cooking This method of cooking places the food Rotisserie Cooking uses a rod to slowly rotate the right above the lit burners "GRILLING" style. The direct heat from food while it is roasted. This method allows the food to self-baste. reduces the cooking time and cooks through to the center faster than cooking for large cuts of meat like roasts, poultry or legs of lamb. independent use of each cooking zone.

Indirect Cooking Indirect grilling is similar to baking. Infrared Bottom Burner Cooking Do you

the flame. This can be achieved by only igniting some of the sears the meat, locking in the juices. Larger cuts of meat may be burners - light one side on high and cook the food on the other. moved to the side of the grill to continue cooking. The food will cook more evenly as it is not exposed to direct heat from the burners. This is an excellent way to cook tough cuts of meat, like brisket and ribs, that require long, slow cooking at a Smoking Place wet wood chips into the smoker tube and cooking method gives great results every time. There is little need may be added several times during the cooking process. to turn the food. You can place the food directly on the grids or in a cooking pan.

Charcoal Cooking Unique to Napoleon! Optional charcoal trays give you the freedom to switch from gas to charcoal with relative ease. With charcoal you can utilize indirect cooking as well as direct cooking.

the flame quickly cooks the outside of the food, which is perfect for as drippings hold to the surface by the rotating motion, sealing in searing steaks, other meats and vegetables. Keeping the lid down the juices while browning the outside. Use the rotisserie method of with the lid up. Anything that is less than two inches in thickness There are so many advantages to rotisserie cooking at it requires should be cooked by direct grilling. These are foods that generally much less attention than other cooking methods, and meats are cook quickly and benefit from the fast cooking of a hot grill. Front generally juicier, self-basted and slow roasted. The rear rotisserie to back burners were designed for precise heat control, allowing for burner is a nice feature because it automatically sets you up for direct, even heating.

The food is placed above the unlit burner instead of directly over want to make the perfect steak? The intense 1800° heat instantly

low or moderate heat. Indirect grilling allows you to work over a place over the left burner, then turn the burner on. Place your meat more moderate temperature (275° to 350°) and makes it easy to over the right burner, but do not turn on that burner. You are using introduce a smoker pipe for extra flavor. For chicken, game, turkey, the indirect cooking method. Smoke the meat for several hours roasts, ham, vegetables, bread or combinations, the indirect under a closed lid. To achieve maximum flavor, fresh wood chips

## **ESSENTIAL ACCESSORIES**

New accessories and compatible products designed for the New Built-in 700 & 500 Series

## **GRILL COVERS**





BIPR0825RBI **GRILL COVER** (BIPRO825RBI) 61826

BIPR0665RB **GRILL COVER** (BIPRO665RB) 61666

**BIP500RB** & BIPR0500RB

**GRILL COVER** (BIPRO500RB & BIP500RB) 61501



BUILT-IN 44" **GRILL COVER** (BIG44RB) 61842



BUILT-IN 38" **GRILL COVER** (BIG38RB) 61836



D. ALLERERE

111111/11/11/11



67732

67013

**BURNER COVERS** 



**BUILT IN SIDE BURNER COVER FOR 10"** (BIB10IR, BIB10RT & BI10RT) 61810



**BUILT IN SIDE BURNER** COVER FOR 12" (BIB12IR, BIB12RT & BI12RT) 61812



**BUILT IN SIDE BURNER** COVER FOR 18" (BIB18PB, BIB18IR & BIB18RT) 61818





ADD-ON ROTISSERIE KIT WITH 2PC ROTISSERIE FORKS AND COMMERCIAL QUALITY MOTOR

DESIGNED FOR: BUILT-IN 44" GRILL (BIG44RB) 6095

and and



## **COMPATIBLE ACCESSORIES**

✓ Outdoor cooking accessories that fit all Built-In Series Grills



**CAST IRON CHARCOAL AND SMOKER TRAY** 



Sum Innel

STAINLESS STEEL SMOKER BOX



**GRILL LIGHT** 70049



**ROTISSERIE SHISH-KEBAB SKEWER SET** 64008



**ROTISSERIE RACK** 64005



**ROTISSERIE GRILL BASKET** 64000

## **SPECIFICATIONS**

S & ACCESSORIES (opening size for installation)	Part Number	Width in. (cm)	Depth in. (cm)	Height in. (cm)	OASIS <sup>-</sup> MODULAR COMPONENTS			Pa	art Number	Width in.	(cm) De	epth in. (cm)	ŀ
awer	BI-1808-1DR	18 1/2 (47)	22 ¾ (58)	8 ¾ (22)	Propane Tank Cabinet - universal door			IN	1-UTC-CN	24 (61)		24 (61)	
gle Drawer	BI-1816-1DR	18 1/8 (47)	22 ¾ (58)	16 ¾ (43)	Universal Door Cabinet			IN	1-UDC-CN	24 (61)		24 (61)	
" Double Drawer	BI-1816-2DR	18 1/8 (47)	22 ¾ (58)	16 ¾ (43)	Outdoor Rated Fridge			N	FR0550USS	24 (61)		26 (66)	
24" Reversible Single Door	BI-1824-1D	18 1/8 (47)	3 (8)	24 ¾ (63)	Three Drawer Cabinet			IN	1-3DC-CN	24 (61)		24 (61)	
x 24" Waste Bin Drawer	BI-1824-1W	18 5/8 (47)	22 ¾ (58)	24 ¾ (63)	Two Drawer Cabinet			IN	1-2DC-CN	24 (61)		24 (61)	
x 24" Double Drawer	BI-1824-2DR	18 5/8 (47)	22 ¾ (58)	24 ¾ (63)	Waste Drawer with Paper Towel Holder			IN	1-WDC-CN	24 (61)		24 (61)	
x 24" Triple Drawer	BI-1824-3DR	18 5/8 (47)	22 ¾ (58)	24 ¾ (63)	Wall Spacer			IN	1-WSF-CN	1 ½ (4)		4 (10)	
rage Center	BI-2418-BEV	24" (61)	18 (46)	10 ½ (27)	GRILL SPECIFICATIONS B	BIPR0825RBI	BIPR0665RB	BIPR0500RB	BIP500RB	BIG44RB	BIG38RB	BIG32RB	
24" Double Door	BI-3024-2D	30 ½ (77)	3 (8)	24 ¾ (63)	LIFT EASE™ ROLL TOP STAINLESS STEEL LID	S	S	S	S	S	S	S	
16" Double Door	BI-3616-2D	36 ½ (93)	3 (8)	16 ¾ (43)	Double walled stainless steel lid	S	S	S	S	S	S	S	
x 16" Double Door	BI-3016-2D	30 1/2 (78)	3 (8)	16 3/4 (43)	ACCU-PROBE™ temperature gauge	S	S	S	S	S	S	S	
x 16" Single Door & Double Drawer	BI-3616-1D2DR	36 1/2(93)	22 3/4 (58)	16 3/4 (43)	Total cooking surface (sq. in.)*	1245	1000	760	760	1100	945	785	
x 24" Door & Waste Bin Combo	BI-3624-1D1W	36 ½ (93)	22 ¾ (58)	24 ¾ (63)	Electronic ignition	S°	S°	S°	S°	S°	S°	S°	
x 24" Door & Double Drawer Combo	BI-3624-1D2DR	36 ½ (93)	22 ¾ (58)	24 ¾ (63)	JETFIRE™ ignition	S	S	S	S	S	S	S	
x 24" Door & Triple Drawer Combo	BI-3624-1D3DR	36 ½ (93)	22 ¾ (58)	24 ¾ (63)	Infrared ceramic bottom burners	S	0	0	0	0	0	0	
x 24 Double Door	BI-3624-2D	36 ½ (93)	3 (8)	24 ¾ (63)	Stainless steel bottom burners	S	S	S	S	S	S	S	
x 8" Single Drawer	BI-4208-1DR	42 ½ (108)	22 ¾ (58)	8 ¾ (22)	Infrared rear rotisserie burner	S	S	S	S	S	S	S	
x 16" Double Door	BI-4216-2D	42 1/2 (108)	3 (8)	16 3/4 (43)	Integrated wood chip smoker tray	S	S	N/A	N/A	N/A	N/A	N/A	
X 16" Single Door & Double Drawer	BI-4216-1D2DR	42 1/2 (108)	22 3/4 (58)	16 3/4 (43)	7.5mm Stainless steel Iconic WAVE™ cooking grids	N/A	N/A	N/A	N/A	N/A	N/A	N/A	
x 24" Door & Waste Bin Combo	BI-4224-1D1W	42 ½ (108)	22 ¾ (58)	24 ¾ (63)	9.5mm Stainless steel 9.5 mm Iconic WAVE™ cooking grids	S	S	S	S	S	S	S	
x 24" Door & Double Drawer Combo	BI-4224-1D2DR	42 ½ (108)	22 ¾ (58)	24 ¾ (63)	Shot-blasted finish on cooking grids	N/A	N/A	N/A	N/A	S	S	S	
< 24" Door & Triple Drawer Combo	BI-4224-1D3DR	42 ½ (108)	22 ¾ (58)	24 ¾ (63)	LED SPECTRUM / NIGHT LIGHT™ control knobs	S	S	S	S	S	S	S	
23" Zero Clearance Liner	BI-3323-ZCL	32 7/8 (83.5)	22 9/16 (57)	9 1/16 (23)	SafetyGlow	S	S	S	S	S	S	S	
Zero Clearance Liner	BI-4823-ZCL	46 (117)	21 3/8 (54)	10 3/8 (26)	Interior lights	S	S	S	N/A	N/A	N/A	N/A	
Zero Clearance Liner	BI-4223-ZCL	40 (101)	21 3/8 (54)	10 3/8 (26)	Removable drip pan	S	S	S	S	S	S	S	
Zero Clearance Liner	BI-3623-ZCL	34 (86)	21 3/8 (54)	10 3/8 (26)	Warming rack	S	S	S	S	S	S	S	
Zero Clearance Liner	BI-2423-ZCL	22 (56)	21 3/8 (54)	10 3/8 (26)	Dual Position Warming Rack	N/A	N/A	N/A	N/A	S	S	S	
e Out Propane Tank Kit	BI-TSK	15 (38)	20 (51)	24 (61)	President's Limited Lifetime Bumper to Bumper Warranty	S	S	S	S	S	S	S	
SIS" MODULAR COMPONENTS	Part Number	Width in. (cm)	Depth in. (cm)	Height in. (cm)	Built-in Trim with 2" Cut-out Tolerance	N/A	N/A	N/A	N/A	S	S	S	
er Grill Cabinet - 825 series	IM-UGC825-CN	55 (139)	24 (61)	35 ½ (90)	Interconnected Lighting Knobs (controls lights from each grill and burner)	N/A	N/A	N/A	N/A	S	S	S	
er Grill Cabinet - 665 series	IM-UGC665-CN	40 ½ (103)	24 (61)	35 ½ (90)	Convertible Valves	N/A	N/A	N/A	N/A	S	S	S	
er Grill Cabinet - 500 series	IM-UGC500-CN	34 ¾ (88)	24 (61)	35 ½ (90)	DIMENSIONS (opening size for installation)								
r Grill Cabinet - 700 Series BIG 44RB	IM-UGC44-CN	46 ¾ (114)	24 (61)	35 ½ (90)		52 3⁄8 (133)	38 (97)	30 ¾ (78)	30 ¾ (78)	42-44 (107 - 111)	36-38 (92-96)	30-32 (77 - 81)	
er Grill Cabinet - 700 Series BIG38RB	IM-UGC38-CN	40 ¾ (104)	24 (61)	35 ½ (90)	Total depth in inches (cm)	20 5/8 (52)	20 5/8 (52)	20 5/8 (52)	20 5/8 (52)		19 3/8 - 19 3/4 (49.2 - 50.2)		193
ler Grill Cabinet - 500 Series BIG32RB / BIG32	IM-UCG32-CN	34.75 (88)	24 (61)	35 ½ (90)	Total height in inches (cm)	8 7/8 (23)	8 7/8 (23)	8 7/8 (23)	8 7/8 (23)	10 1/4 (26)	10 1/4 (26)	10 1/4 (26)	
der Grill Cabinet BIB18RT / BIB18IR / BIB18PB	IM-UGC18-CN	24 (61)	24 (61)	35 1/2 (90)			0 // 0 (20)	5 0 (20)	0 // 0 (20)	10 17 (20)	10 1, . (20)	10 1, 1 (20)	

S = Standard 0 = Optional ° Rear burner \* All lid openings require a minimum of 5" clearance behind the unit. Refer to owners manual for individual models. - Dimensions subject to change. Refer to manual for accurate dimensions.

Important: Always refer to manual for individual models. Dimensions shown here are rounded for approximation - Dimensions subject to change. Refer to manual for accurate dimensions. Refer to manual for end panels and transition kits not shown here.

## **NAPOLEON** CELEBRATING OVER 40 YEARS OF HOME COMFORT PRODUCTS





napoleon.com

24 Napoleon Road, Barrie, Ontario, Canada L4M 0G8 103 Miller Drive, Crittenden, Kentucky, USA 41030 7200 Trans Canada Highway, Montreal, Quebec, Canada H4T 1A3

PHONE: 1-888-721-8324

Approved by Intertek Testing Services to standards in the USA and Canada: ANSI Z21.58 / CSA 1.6 - Outdoor Cooking Gas Appliances. All specifications and designs are subject to change without prior notice due to ongoing product improvements. Consult your owner's manual for complete installation and operating instructions and check all local and national Building Codes and Regulations. Not all features available on all models. Napoleon is a registered trademark of Wolf Steel Group Inc. Images and colors may not be exactly as shown.

### Authorized Dealer

