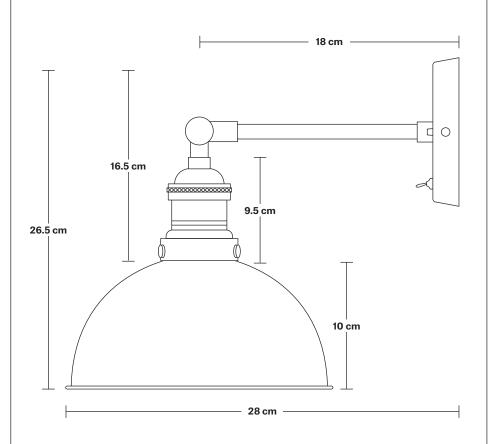
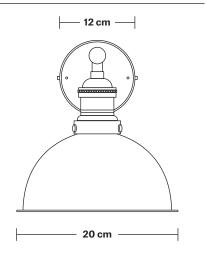
Brooklyn Dome Wall Light - 8 Inch

Product Code: BR-DWL8

H: 26.5 cm x W: 20 cm x D: 28 cm







SPECIFICATIONS

INFORMATION

DIMENSIONS

We meet all UK and EU lighting and safety regulations.

Our products are hand finished to ensure an authentic vintage look and therefore the may vary slightly from those shown in the images.

Bulb required: Standard screw (E27) fitting, max 40W.

Shade weight: 0.4 kg | Holder weight: 0.6 kg

Maximum weight: 1 kg

Finishes: Brass, Pewter, Copper, Copper & Pewter, Brass & Pewter.

Ready to be installed, installation required.

Wall mount screws not included.

The lights can be operated by both the flick switch or the main switch.

Holders available: Brass, Pewter and Copper.

Shade Diameter: 20 cm / 8"

Shade Height (no holder): 10 cm / 4"

Holder Diameter: 6 cm / 2.5"

Holder Height: 18 cm / 7.1"

Wall Rose Diameter: 12 cm / 4.9"

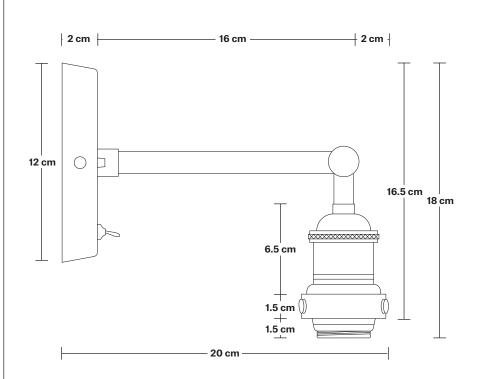
Wall Rose Height: 2 cm / 0.8"

INDUSTVILLE

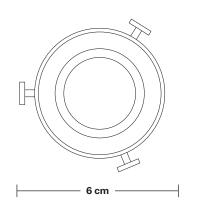
Brooklyn Wall Light Holder

Product Code: BR-WL

H: 18 cm x W: 12 cm x D: 20 cm







SPECIFICATIONS INFORMATION DIMENSIONS

We meet all UK and EU lighting and safety regulations.

Our products are hand finished to ensure an authentic vintage look and therefore the may vary slightly from those shown in the images.

Bulb required: Standard screw (E27) fitting, max 40W.

Weight: 0.6 kg

Finishes: Brass, Pewter and Copper.

Ready to be installed, installation required.

Wall mount screws not included.

Wall mount rose: Pewter.

Holder Diameter: 6 cm / 2.5"

Holder Height: 18 cm / 7.1"

Projection: 20 cm / 7.9"

Ceiling Rose Diameter: 12 cm / 4.9"

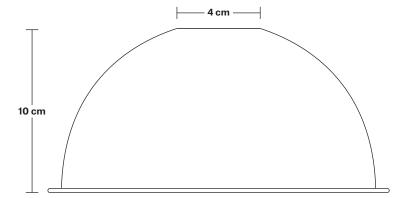
Ceiling Rose Depth: 2 cm / 0.8"

INDUSTVILLE

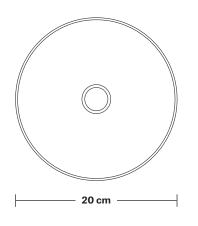
Dome - 8 Inch - Shade Only

Product Code: D8-SO

H: 10 cm x W: 20 cm x D: 20 cm







SPECIFICATIONS	INFORMATION	DIMENSIONS
Ve meet all UK and EU lighting and after regulations.	Finishes: Brass, Pewter, Copper, Copper & Pewter, Brass & Pewter.	Shade Diameter: 20 cm / 8" Shade Height: 10 cm / 4"
safety regulations.		
Our products are hand finished to ensure an authentic vintage look and therefore the may vary slightly from those shown in the images.	Ready to be installed, installation required.	
	Wall mount screws not included.	
ulb required: Standard screw (E27) fitting, nax 40W.		_
Shade weight: 0.4 kg	_	

INDUSTVILLE

Dome - 8 Inch - Pewter & Copper

Dome - 8 Inch - Pewter & Copper - Shade Only	D8-CP-SO
Brooklyn Dome Pendant - 8 Inch - Pewter & Copper	
Brooklyn Dome Pendant - 8 Inch - Pewter & Copper - Pewter Holder	BR-DP8-CP-PH
Brooklyn Dome Pendant - 8 Inch - Pewter & Copper - Copper Holder	BR-DP8-CP-CH
Brooklyn Dome Flush Mount - 8 Inch - Pewter & Copper - Pewter Holder	BR-DFM8-CP-PH
Brooklyn Dome Flush Mount - 8 Inch - Pewter & Copper	
Brooklyn Dome Flush Mount - 8 Inch - Pewter & Copper - Copper Holder	BR-DFM8-CP-CH
Brooklyn Dome Wall Light - 8 Inch - Pewter & Copper	
Brooklyn Dome Wall Light - 8 Inch - Pewter & Copper - Pewter Holder	BR-DWL8-CP-PH
	BR-DWL8-CP-PH BR-DWL8-CP-CH
Brooklyn Dome Wall Light - 8 Inch - Pewter & Copper - Copper Holder	
Brooklyn Dome Wall Light - 8 Inch - Pewter & Copper - Pewter Holder Brooklyn Dome Wall Light - 8 Inch - Pewter & Copper - Copper Holder Sleek Dome Pendant - 8 Inch - Pewter & Copper Sleek Dome Pendant - 8 Inch - Pewter & Copper - Pewter Holder	