Draw this Fantasy Castle in 5 easy stages




STAGE 1

Begin your drawing by outlining your Castle in black pencil on to smooth paper...



STAGE 2

Start to build up the drawing with layers of tone using a soft pencil...



STAGE 3

Continue adding layers and darker tones to achieve more density...



STAGE 4

Keep the darker tones coming, using a blender to intensify your image...



STAGE **5**


Complete the drawing with final details in black and some subtle blending.



Share your version of the pencil Castle drawing on Facebook or Instagram #castlearts


www.castlearts.co.uk www.castlearts.com





www.castlearts.co.uk www.castlearts.com #castlearts





www.castlearts.co.uk www.castlearts.com #castlearts