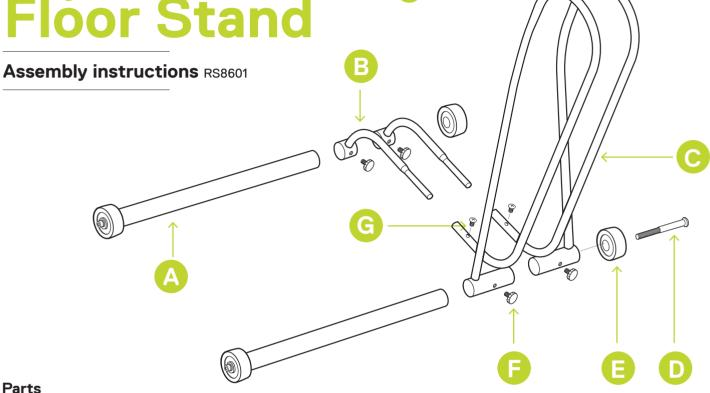
delta

Assembly video Visit designbydelta.com/downloads



Single Bike Adjustable Rolling Floor Stand

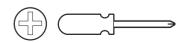


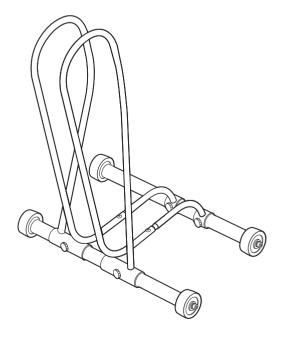
Parts

- x2 Base with Wheel
- x2 Front Arms
- x2 Rear Arms
- x2 Wheel Screws
- x2 Wheel
- x4 Thumb Screws
- x2 Rear Arm Screws

Tool Required

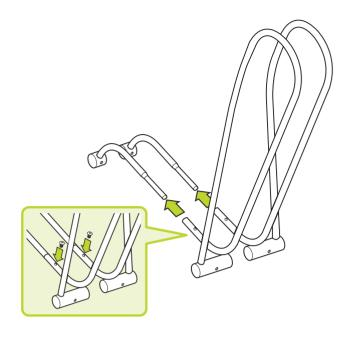
Phillips Head Screwdriver

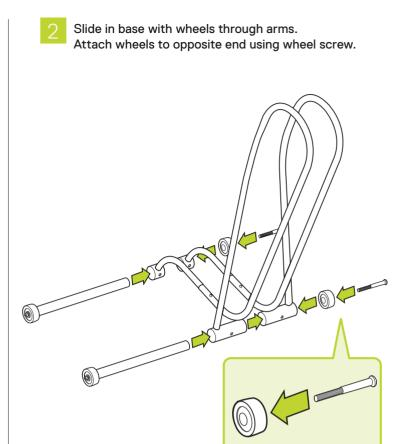


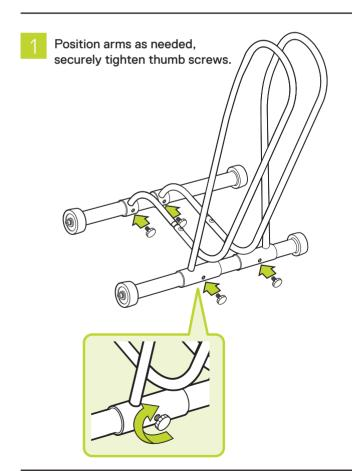


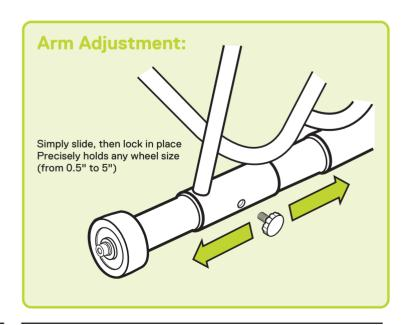
Attach front and rear arms.

Tighten rear arm screws securely.









Delta Cycle Corporation 36 York Avenue, Randolph, MA 02368 USA 800-474-6615 / www.designbydelta.com

Service: Please do not return to store; for immediate response email service@designbydelta.com

