melr.

FEATURES

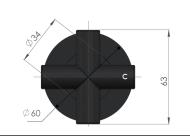
- Refer to the Meir website for warranty terms & conditions, and available finishes.
- Jumper-valve spindle
- · Solid brass construction
- Box Weight 1Kg

CARE

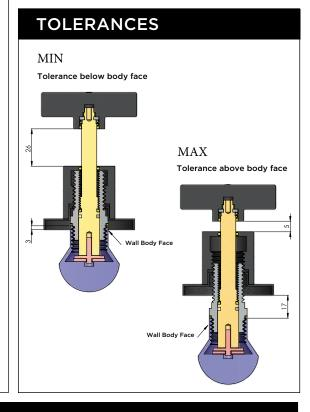
- Do not install tapware using any form of acetone silicones.
- Do not apply physical items (such as tools)directlytoproduct.
- Never use house-hold or commercial detergents, citrus based cleaners, or abrasive cleaners.
- Clean using a mild washing soap solution rinsed, and dry with a soft cloth.
- Check for any product defects before installation.
- Refer to the installation manual for correct installation.

Closed position 88 Open position 92

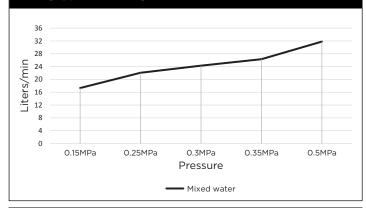
SPECIFICATIONS







FLOW RATE GRAPH



CREDENTIALS

• Watermark AS/NZS 3718 WMKA25013

