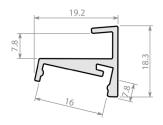
LED PROFILES

ALU Shelf ALUSHELF

LED profile with polycarbonate diffuser, specially designed for glass shelves and glass cabinetry. Can be illuminated consistently and in a targeted manner.

Light source: LED Ribbon (Sold separately)
Dimensions mm: H18.3 x W19.2
Diffuser: Opal [O] | Clear [C]
Accessories: End Cap [EC]





ALU Cove ALUCO

LED profile with polycarbonate diffuser.

Light source: LED Ribbon (Sold separately)

Dimensions mm: H41 x W18.1 Diffuser: Opal [O] | Clear [C]

Accessories: End Cap [EC] | End Cap with cable entry [ECH] | Mounting Bracket [MB]





ALU Up

Wall mounted aluminium LED profile with hidden mounting brackets. Can be mounted for up-light or down-light.

Light source: LED Ribbon (Sold separately)

Dimensions mm: H30 x W23

Accessories: Clip on mounting brackets (3pk) [MB] | End Cap (2pk) [EC]





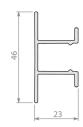
ALU Up Down

Wall mounted aluminium LED profile with hidden mounting brackets. Can be mounted for up-light, down-light or both.

Light source: LED Ribbon (Sold separately)

Dimensions mm: H46 x W23

Accessories: Clip on mounting brackets (3pk) [MB] | End Cap (2pk) [EC]





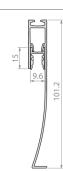
ALU Baseboard ALUBB

A two-part component profile where one part is permanently integrated with the construction of the wall. The second part is the light source which is installed after the finish of construction work. The LED is easily accessible after installation.

Light source: LED Ribbon (Sold separately)

Dimensions mm: H101.2

Accessories: 90° Connector [90C] | Linear Connector [LC]



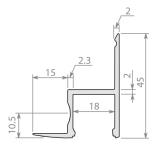
ALU Ceiling

Perimeter halo effect profile for wall or ceiling installation.

Light source: LED Ribbon (Sold separately)

Dimensions mm: H45
Diffuser: Opal [O] Clear [C]







ALUC