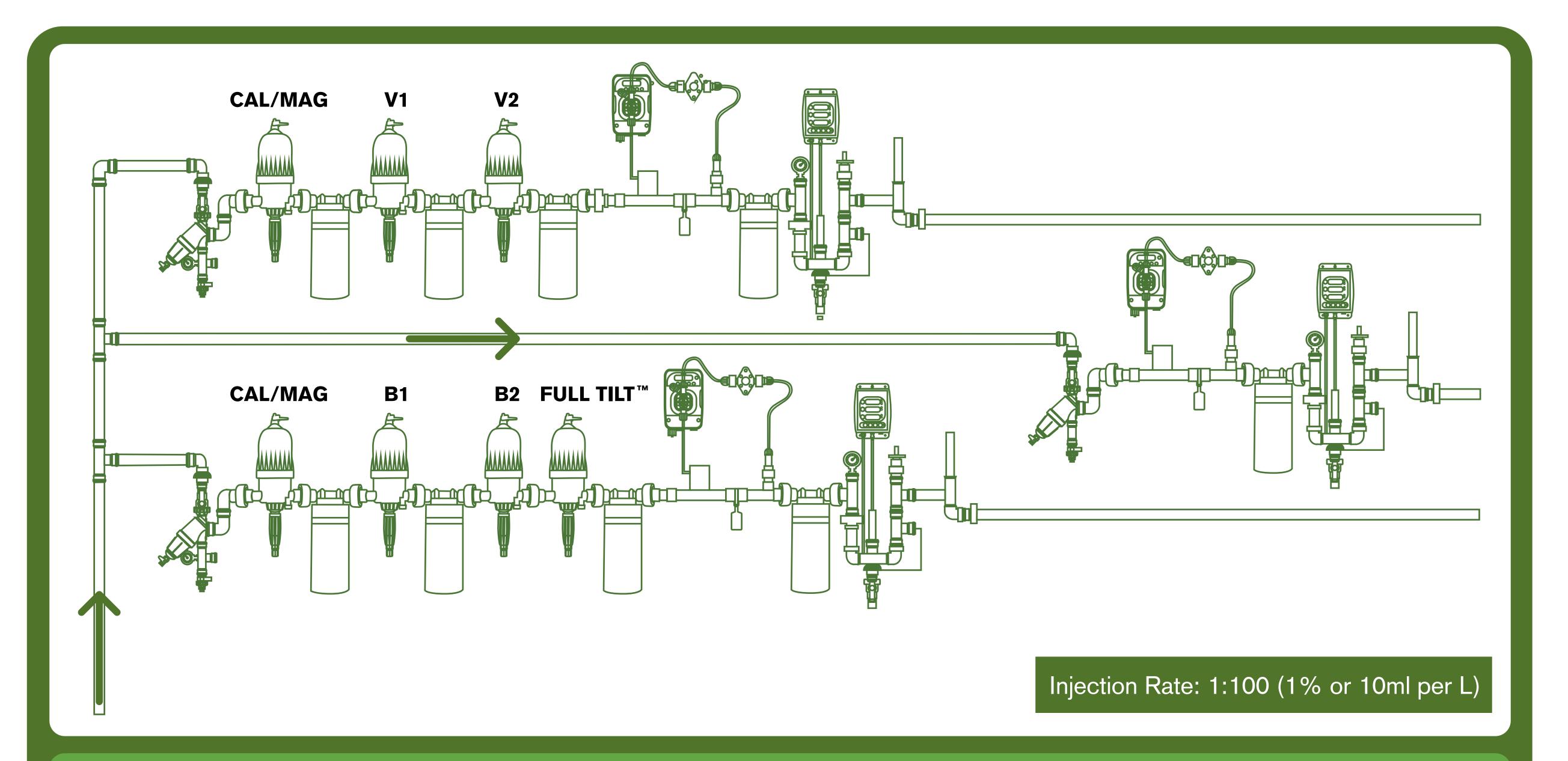


## **FERTIGATION INSTRUCTIONS - FULL TILT<sup>™</sup> SCHEDULE**



## **CONCENTRATED TANKS - GRAMS PER GALLON**

Veg	Week 1	Week 2	Week 3	Week 4
V1	200g	250g	300g	300g
V2	200g	250g	300g	300g

## TIPS

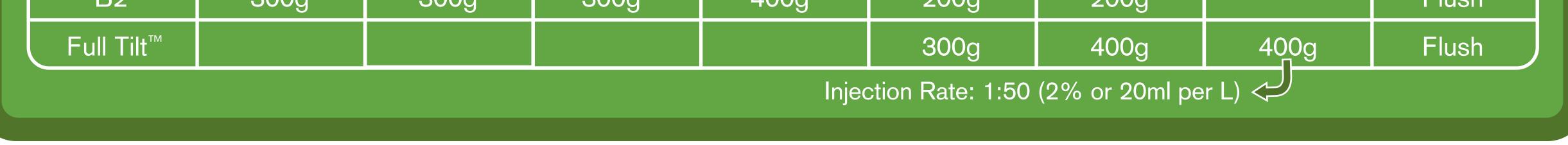
Use RO or Distilled water with concentrated batches.

Mix between 70-78 degrees (room temp).

Do not mix any two fertilizers in the same batch.

Keep agitated with a wave maker.

Bloom	Week 1	Week 2	Week 3	Week 4	Week 5	Week 6	Week 7	Week 8
B1	300g	300g	300g	300g	300g	200g		Flush
R2	300a	300a	300a	400a	200a	200a		Flush

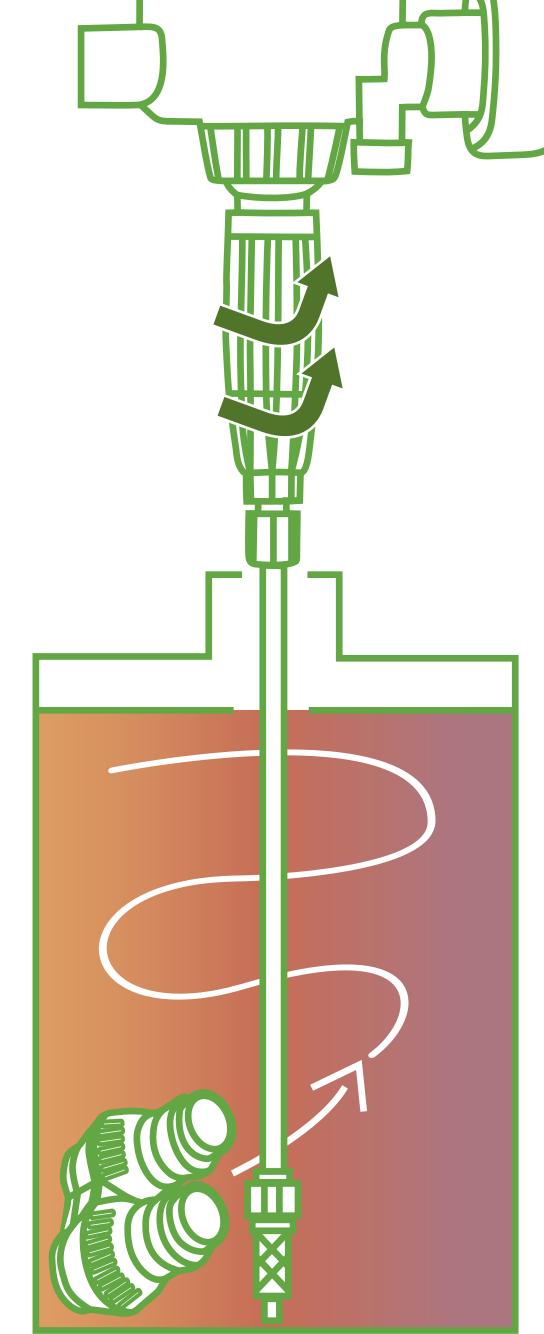




## ADJUSTING DOSER SETTINGS IN (ML) - FULL TILT SCHEDULE<sup>™</sup>

Veg
V1
V2
Bloom

GRAMS PER GALLON - V1 & V2 = 400G						
Veg	Week 1	Week 2	Week 3	Week 4		
V1	19 ml	24 ml	28 ml	28 ml		
V2	19 ml	24 ml	28 ml	28 ml		
GRAMS PER GALLON - B1 & B2 = 400G						
Bloom	Week 1	Week 2	Week 3	Week 4		
<b>B1</b>	28 ml	28 ml	28 ml	28 ml		
<b>B2</b>	28 ml	28 ml	28 ml	38 ml		
Dloom	Week 5	Week 6	Week 7	Week 8		
Bloom	vveek o	vveek o	vveek /	vveek o		
<b>B1</b>	28 ml	19 ml				
<b>B2</b>	19 ml	19 ml				
GRAMS PER GALLON - FULL TILT <sup>™</sup> = 400G						
Bloom	Week 5	Week 6	Week 7	Week 8		
Full Tilt <sup>™</sup>	28 ml	38 ml	76 ml			
<b>TIPS</b> Use RO or Distilled water with concentrated batches.						



Mix between 70-78 degrees (room temp).

Do not mix any two fertilizers in the same batch.

