

Free Knitting Pattern Lion Brand Vanna's Choice Diamond Cowl

Pattern Number: 90658



Free Knitting Pattern from Lion Brand Yarn Lion Brand® Vanna's Choice® Diamond Cowl Pattern Number: 90658

SKILL LEVEL: Intermediate

SIZE: One Size

Finished Circumference About 53 1/2 in. (136 cm)

Finished Height About 16 in. (40.5 cm)

CORRECTIONS: None as of Jun 20, 2012. To check for later updates, click <u>here</u>.

MATERIALS

- 860-148 <u>Lion Brand Vanna's Choice Yarn: Burgundy</u>
 - 2 Balls (A)
- 860-144 <u>Lion Brand Vanna's Choice Yarn: Magenta</u>
 - 2 Balls (B)
- 860-173 <u>Lion Brand Vanna's Choice Yarn: Dusty Green</u>
 - 2 Balls (C)
- Lion Brand Split Ring Stitch Markers
- Lion Brand Large-Eye Blunt Needles (Set of 6)
- Additional Materials
 Circular knitting needle size 8 (5 mm), 36 in. (91.5 cm) long

GAUGE:

18 sts = 4 in. (10 cm) in St st worked in the rnd (k every rnd). BE SURE TO CHECK YOUR GAUGE. When you match the gauge in a pattern, your project will be the size specified in the pattern and the materials specified in the pattern will be sufficient. If it takes you fewer stitches and rows to make a 4 in. [10 cm] square, try using a smaller size hook or needles; if more stitches and rows, try a larger size hook or needles.

STITCH EXPLANATION:

K2, p2 Rib (worked in the rnd, multiple of 4 sts)
Rnd 1: *K2, p2, rep from* around.
Rep Rnd 1 for K2, p2 Rib worked in the rnd.

NOTES:

- 1. Cowl is worked in the rnd, so Charts 1, 2, and 3 should be read from right to left on every rnd.
- 2. Carry unused color(s) across WS of work.



COWL

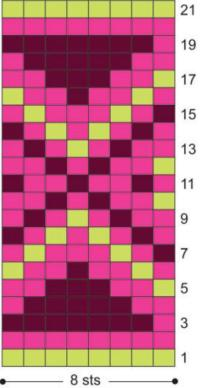
With A, cast on 240 sts. Place marker for beg of rnd. Join, being careful not to twist sts.

Work in K2, p2 Rib worked in the rnd for 1 in. (2.5 cm).

Work Charts

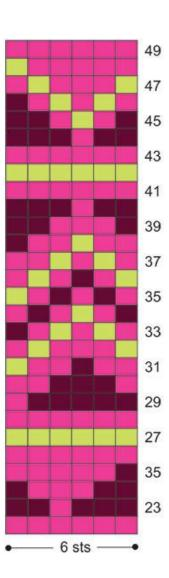
Change to St st worked in the rnd (k every rnd) and work 8-st rep of Rnd 1, Chart 1 around.

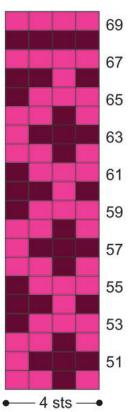
Continue to work in St st following Chart 1 until Rnd 21 has been completed.



Continuing in St st, follow Chart 2 to work Rnds 21-49 and Chart 3 to work Rnds 50-69.

With A, work in K2, p2 Rib worked in the rnd for 1 in. (2.5 cm). Bind off.





FINISHING

Weave in ends

S / REFERENCES on and illustration
k = knit
rnd(s) = round(s)
st(s) = stitch(es)

Learn to knit instructions: http://learnToKnit.LionBrand.com

Every effort has been made to have the knitting and crochet instructions accurate and complete. We cannot be responsible for variance of individual knitters and crocheters, human errors, or typographical mistakes.

*Vanna's Choice® (Article #860). 100% Premium Acrylic

400, 401, 403: 92% Acrylic, 8% Rayon

402: 96% Acrylic, 4% Rayon; package size: **Solids:** 3.5 oz (100 g), 170 yards (156 m)

Prints, Tweeds, & Heathers: 3 ozs (85 g), 145 yards (133 meters)



We want your project to be a success! If you need help with this or any other Lion Brand pattern, e-mail support is available 7 days per week. Just click <u>here</u> to explain your problem and someone will help you!

For thousands of free patterns, visit our website www.LionBrand.com
To order visit our website www.lionbrand.com or call: (800) 258-YARN (9276) any time!
Copyright ©1998-2011 Lion Brand Yarn Company, all rights reserved. No pattern or other material may be reproduced -- mechanically, electronically, or by any other means, including photocopying -- without written permission of Lion Brand Yarn Company.