

Free Knitting Pattern Lion Brand® Lion Organic Cotton Two-Tone Jacket Pattern Number: 70260A



# Free Knitting Pattern from Lion Brand Yarn Lion Brand® Lion Organic Cotton Two-Tone Jacket

Pattern Number: 70260A

# SKILL LEVEL: Easy

# SIZE:

6-12 months (12-18 months, 2 years, 3 years, 4-5 years) Finished Chest 22 (24, 25, 26, 27) in. (56 (61, 63.5, 66, 68.5) cm) Finished Length 10 (11, 12, 14, 16) in. (25.5 (28, 30.5, 35.5, 40.5) cm)

# CORRECTIONS: None

# **MATERIALS**

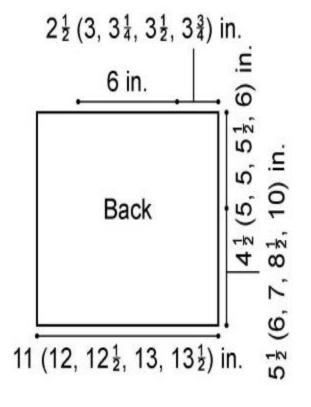
- 680-001 Lion Brand Organic Cotton: Vanilla 4 4, 4, 5, 5 Balls A
- 680-003 Lion Brand Organic Cotton: Bark
  4 4, 4, 5, 5 Balls B
- Lion Brand Knitting Needles Size 7 [4.5 mm]
- Large-Eye Blunt Needles (Set of 6)

# GAUGE:

20 sts + 40 rows = 4 in. (10 cm) in garter st (k every row). BE SURE TO CHECK YOUR GAUGE. When you match the gauge in a pattern, your project will be the size specified in the pattern and the materials specified in the pattern will be sufficient. If it takes you less stitches and rows to make a 4 in. [10 cm] square, try using a smaller size hook or needles; if more stitches and rows, try a larger size hook or needles.



With A, cast on 56 (60, 62, 66, 68) sts. Work in garter st (k every row) until piece measures 10 (11, 12, 14, 16) in. (25.5 (28, 30.5, 35.5, 40.5) cm) from beg. Bind off.



# LEFT FRONT

With A, cast on 32 (34, 35, 37, 38) sts. Work even in garter st until front measures 7 (8, 9, 11, 13) in. (18 (20.5, 23, 28, 33) cm), end with a WS row.

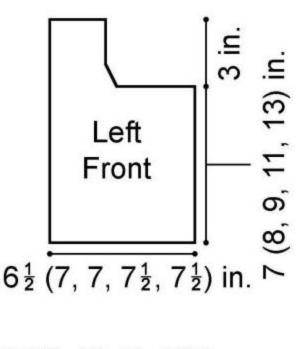
# Shape Neck

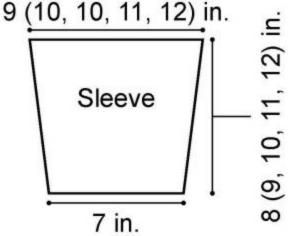
Bind off 15 sts, knit to end of row - 17 (19, 20, 22, 23) sts. Dec 1 st at neck edge every other row 4 times - 13 (15, 16, 18, 19) sts.

Work until piece measures same as Back. Bind off. Mark placement for 5 buttons with first and last 1/2 in. (1.5 cm) inside edge of Hoodie and remaining 3 spaced evenly between.

# **RIGHT FRONT**

Work as for Left Front, reversing neck shaping and working buttonholes on RS rows as follows: k1, k2tog, yo, knit to end.





#### SLEEVES (Make 2)

With B, cast on 35 sts. Work in garter st, inc 1 st each side every 6th row 5 (8, 8, 10, 13) times - 45 (51, 51, 55, 61) sts.

Work until piece measures 8 (9, 10, 11, 12) in. (20.5 (23, 25.5, 28, 30.5) cm) from beg. Bind off.

# HOOD

Sew shoulder seams. From RS with B, beg at Right Front neck edge, pick up and k15 sts evenly spaced across bound-off neck sts, 10 sts up Right Front neck edge, 30 sts across Back neck, 10 sts down Left Front neck edge, 15 sts across bound-off sts of Left Front - 80 sts. Work even in garter st until Hood measures 8 (8, 9, 9, 10) in. (20.5 (20.5, 23, 23, 25.5) cm). Bind off.

#### POCKETS (Make 2)

With B, cast on 19 (23, 23, 23, 25) sts. Work in garter st until Pocket measures 4 in. (10 cm). Bind off.

# FINISHING

Place markers 4 1/2 (5, 5, 5 1/2, 6) in. (11.5 (12.5, 12.5, 14, 15) cm) down from shoulders. Sew Sleeves between markers. Sew side and Sleeve seams. Sew Pockets to Fronts, centered and about 1 in. (2.5 cm) above lower edge.

#### **Right Hood Edging**

From RS with B, beg at Right Front lower edge, pick up and k1 st in each ridge of garter st up to top of Hood. Bind off loosely.

# Left Hood Edging

From RS with B, beg at top of Hood on Left Front, pick up and k1 st in each ridge of garter st to lower edge. Bind off loosely.

Fold Hood in half and sew top bound-off edges together.

# Bottom Edging

From RS with B, pick up and k1 st in each st along lower edge of Hoodie. Bind off loosely. Sew on buttons. Weave in ends.

ABBREVIATIONS / REFERENCES Click for explanation and illustration	
<u>beg = begin(s)(ning)</u>	<pre>dec = decreas(e)(s)(ing)</pre>
<pre>inc = increas(e)(s)(ing)</pre>	<u>k = knit</u>
<u>RS = right side</u>	St st = Stockinette stitch
<u>st(s) = stitch(es)</u>	tog = together
<u>WS = wrong side</u>	<u>yo = yarn over</u>

# Learn to knit instructions: http://learnToKnit.LionBrand.com

Every effort has been made to have the knitting and crochet instructions accurate and complete. We cannot be responsible for variance of individual knitters and crocheters, human errors, or typographical mistakes.



\*<u>Lion Organic Cotton</u> (Article #680) is an all-natural, undyed worsted-weight cotton yarn that is offered in four naturally-occuring shades. It is free from herbicides, pesticides and other agro-chemicals. It is packaged in 1.75 oz./50 g (82 yd/75 m) hanks.

We want your project to be a success! If you need help with this or any other Lion Brand pattern, e-mail support is available 7 days per week. Just click <u>here</u> to explain your problem and someone will help you!

#### For hundreds of free patterns, visit our website <u>www.LionBrand.com</u> To order visit our website <u>www.e-yarn.com</u> or call: (800) 258-YARN (9276) any time!

Copyright ©1998-2005 Lion Brand Yarn Company, all rights reserved. No pattern or other material may be reproduced -mechanically, electronically, or by any other means, including photocopying -- without written permission of Lion Brand Yarn Company. If you would like to send a copy of this page to someone, click <u>here</u> and we will be happy to do it for you.