

Knitting Patterns for Sale Lion Brand, Vanna's Choice, Baby Downloadable Pattern: Just Ducky Baby Afghan Pattern Number: 80230AD



Designed by Nicky Epstein

Knitting Patterns for Sale from Lion Brand Yarn Lion Brand. Vanna's Choice. Baby Downloadable Pattern: Just Ducky Baby Afghan

Pattern Number: 80230AD

SKILL LEVEL: Easy

SIZE: One Size

30 x 38 in. (76 x 96.5 cm)

CORRECTIONS: (applied Jan 7, 2009)

Diagrams corrected.

MATERIALS

- 840-100 Lion Brand Vanna's Choice Baby: Angel White
 - 4 Balls (A)
- 840-157 Lion Brand Vanna's Choice Baby: Duckie
 - 1 Ball (B)
- 840-168 Lion Brand Vanna's Choice Baby: Mint 1 Ball (C)
- 840-108 Lion Brand Vanna's Choice Baby: Bluebell
 - 1 Ball (D)
- 840-102 Lion Brand Vanna's Choice Baby: Aqua
 - 1 Ball (E)
- 840-114 Lion Brand Vanna's Choice Baby: Cheery Cherry
 - 1 Ball (F)
- · Large-Eye Blunt Needles (Set of 6)
- Additional Materials

circular knitting needle size 7 (4.5 mm), 29 in. (73.5 cm) long. circular knitting needle size 8 (5 mm), 29 in. (73.5 cm) long.

GAUGE:

18 sts + 24 rows = 4 in. (10 cm) in St st (k on RS, p on WS) with larger needles. BE SURE TO CHECK YOUR GAUGE. When you match the gauge in a pattern, your project will be the size specified in the pattern and the materials specified in the pattern will be sufficient. If it takes you less stitches and rows to make a 4 in. [10 cm] square, try using a smaller size hook or needles; if more stitches and rows, try a larger size hook or needles.

NOTES:


- 1. Lines and motifs are worked in duplicate st after Afghan is knitted. Lines form a grid that is 5 blocks wide and 7 blocks high. Motifs are worked in alternate blocks.
- 2. Circular needles are used to accommodate large number of stitches. Work back and forth as If working on straight needles.


With larger needle and A, cast on 119 sts. Work in St st (k on RS, p on WS) for 202 rows. Bind off.


DUPLICATE STITCH LINES AND MOTIFS


Duplicate stitch the lines and motifs as indicated on chart below.

















FINISHING

Side Border

With RS facing, smaller needle, and B, pick up and knit 163 sts along (long) edge of Afghan. Work in Garter st (k every row) for 6 rows, inc 1 st each end of every RS row. Change to E and work in Garter st for 6 rows, inc 1 st each end of every RS row. Bind off. Rep along opposite side.

End Border

With RS facing, smaller needle, and B, pick up and knit 119 sts along short end of Afghan. Work as for Side Border. Bind off. Rep Border along opposite end.

Sew corners of Borders together. Weave in ends.

ABBREVIATIONS / REFERENCES Click for explanation and illustration	
<pre>inc = increas(e)(s)(ing)</pre>	<u>k = knit</u>
p = purl	rep = repeat(s)(ing)
RS = right side	St st = Stockinette stitch
st(s) = stitch(es)	WS = wrong side

Learn to knit instructions: http://learnToKnit.LionBrand.com

Every effort has been made to have the knitting and crochet instructions accurate and complete. We cannot be responsible for variance of individual knitters and crocheters, human errors, or typographical mistakes

We want your project to be a success! If you need help with this or any other Lion Brand pattern, e-mail support is available 7 days per week. Just click here to explain your problem and someone will help you!

For hundreds of free patterns, visit our website www.LionBrand.com

To order visit our website www.e-yarn.com or call: (800) 258-YARN (9276) any time!

Copyright ©1998-2005 Lion Brand Yarn Company, all rights reserved. No pattern or other material may be reproduced -- mechanically, electronically, or by any other means, including photocopying -- without written permission of Lion Brand Yarn Company. If you would like to send a copy of this page to someone, click here and we will be happy to do it for you.