

Free Knitting Pattern Lion Brand[®] Vanna's Choice[®] Graceful Top Pattern Number: 80277AD



Free Knitting Pattern from Lion Brand Yarn Lion Brand[®] Vanna's Choice[®] Graceful Top

Pattern Number: 80277AD

SKILL LEVEL: Experienced

SIZE: Medium, Large, 1X

Finished Bust38 (42, 46) in. (96.5 (106.5, 117) cm) **Finished Length** 21 (22, 22) in. (53.5 (56, 56) cm)

Note: Pattern is written for smallest size with changes for larger sizes in parentheses. When only one number is given, it applies to all sizes. To follow pattern more easily, circle all numbers pertaining to your size before beginning.

CORRECTIONS: None as of Jul 23, 2012. To check for later updates, click <u>here</u>.

MATERIALS

- 860-108 <u>Lion Brand Vanna's Choice Yarn: Dusty Blue</u> 3 4,4 Balls
- Lion Brand Knitting Needles- Size 9 [5.5 mm]
- Lion Brand Large-Eye Blunt Needles (Set of 6)

GAUGE:

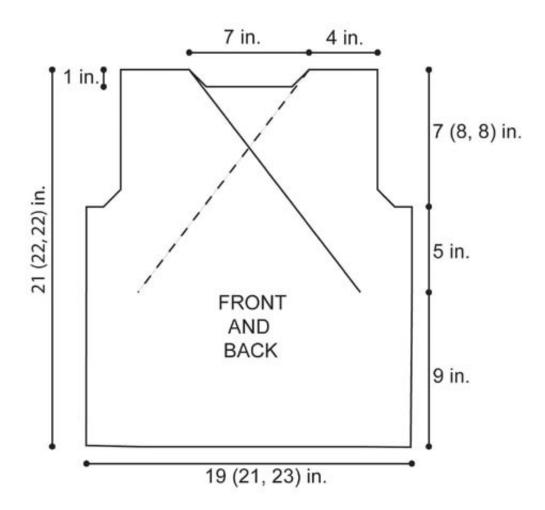
14 sts + 20 rows = 4 in. (10 cm) in St st.

BE SURE TO CHECK YOUR GAUGE. When you match the gauge in a pattern, your project will be the size specified in the pattern and the materials specified in the pattern will be sufficient. If it takes you fewer stitches and rows to make a 4 in. [10 cm] square, try using a smaller size hook or needles; if more stitches and rows, try a larger size hook or needles.

STITCH EXPLANATION:

PATTERN STITCH

K2, p2 Rib (multiple of 4 + 2 sts) Row 1: K2, *p2, k2; rep from *. **Row 2:** P2, *k2, p2; rep from *. Rep Rows 1 and 2 for K2, p2 Rib.



BACK

Cast on 66 (74, 82) sts.

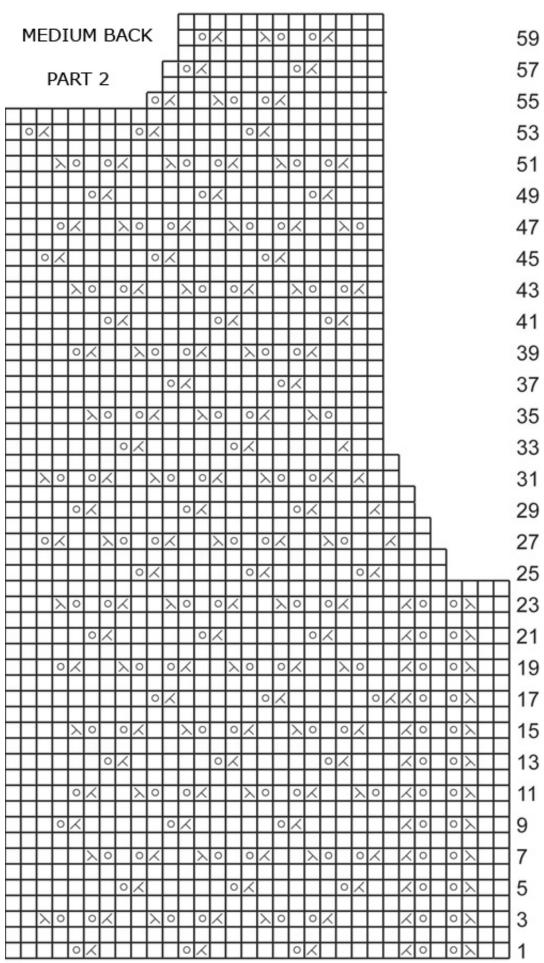
Work in K2, p2 rib until piece measures 9 in. (23 cm) from beg, end with a WS row. Knit 1 row. Purl 1 row.

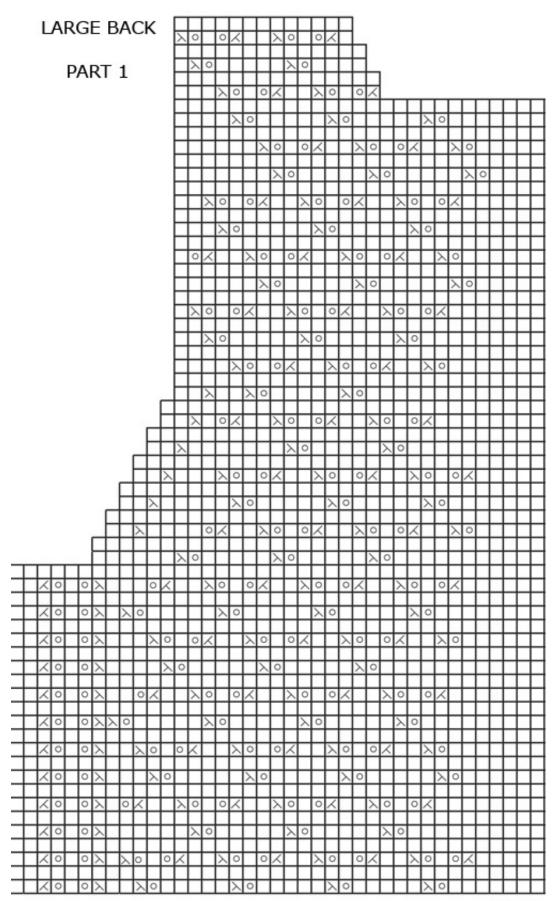
Work Chart

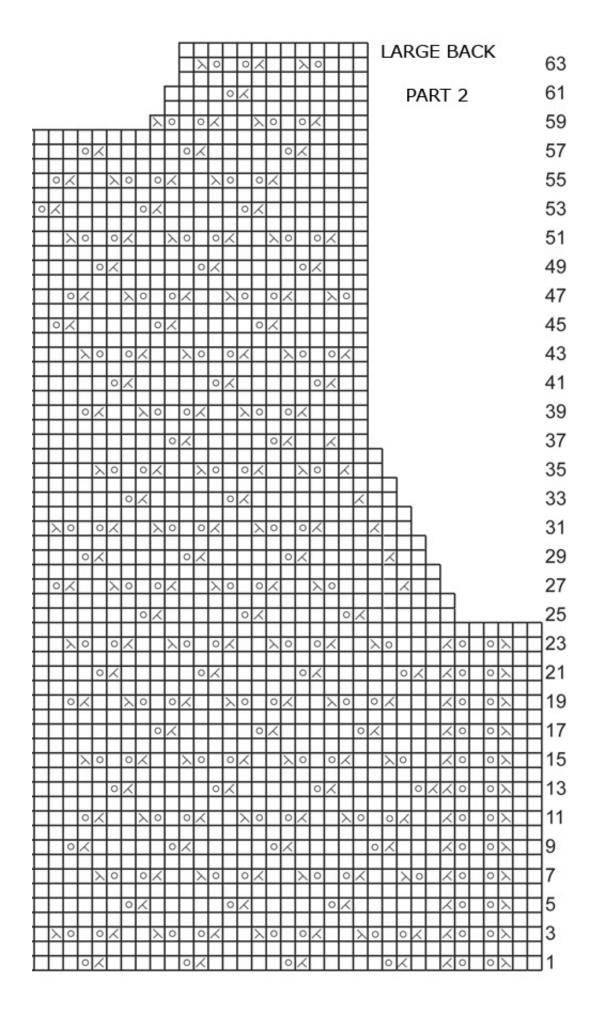
Stitch Key

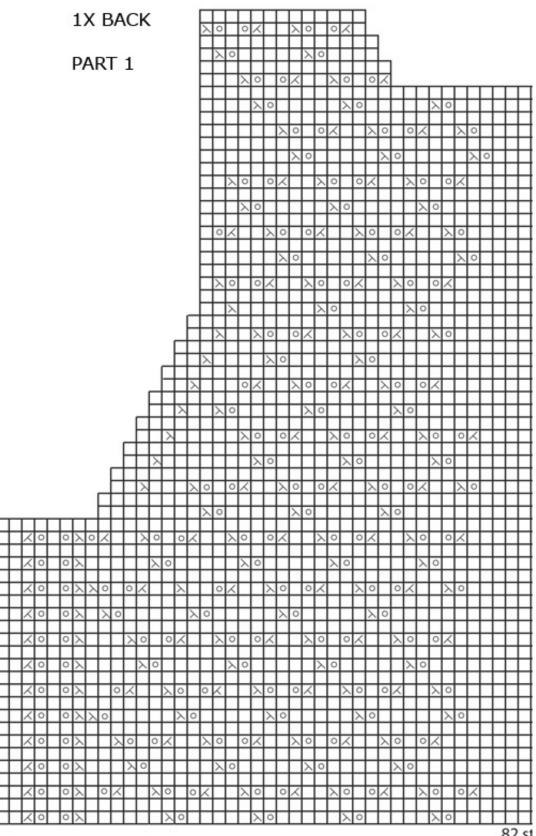
- \Box = K on RS, p on WS
- Image = K2tog on RS
- ▷ = SSK on RS
- Image: Second Second

1	MF	D	TU	м	I	1														í											-	
MEDIUM										Х	0		0	Χ			Х	0			1											
BACK							Н	\vdash			X	0	\vdash	\vdash	Н			Х	0													
PART 1								-		H	-	Н	X	0	Н	0	$^{\prime}$	_	\square	Y	0											
														Х	0						Х	0						Х	0	\square		
									<hr/>	_		_				\ \	_		~					_		_						
							Н	\vdash		0	-	0	$^{\scriptscriptstyle \prec}$		Н		0		0		\vdash		À	0	\vdash	0			Η	Н	Н	Η
										Х	0						Х	0						Х	0							
							Н	0	X	\vdash	-	X	0	\vdash	0	~	\vdash	-	Х	0	\vdash	0	X	\square	Н	Х	0		Н	Н	Н	Η
								Ū					-		-	~				-							-					
							\square						У	0						λ	0						λ	0				
							Н	$\overline{\mathbf{X}}$	0	\vdash	0			\vdash	$\overline{\mathbf{X}}$	0		0	X		\vdash	X	0	Η	0	$\overline{}$			Н	Н	Н	H
							Н	\vdash	λ	0	-	\vdash	\vdash	\vdash	Н	Y	0	\vdash	\vdash	\vdash	\vdash	H	Y	0	H	Н	\vdash	\vdash	Н	Н	Н	-
											Х	0		0	Χ			Х	0		0	Χ			Х	0						
							\square						_							_											\square	
							Н	\vdash		\vdash	-	X	0	\vdash	Н				X	0	\vdash		Н	Η	\vdash	Η			Н	Н	Н	\neg
										0	Χ			Х	0		0	$^{\prime}$			\geq	0		0	$^{\prime}$							
							Н	-	X	\vdash	-	\vdash	\vdash	\vdash	Х	0	\vdash				\vdash	$\overline{\lambda}$	0	-	\vdash	Н		\vdash	Н	Н	Н	H
					1																											
				3				У		У	0		0	$^{\times}$			У	0		0	$^{\times}$			У	0		0	$^{\times}$			Н	
				10	\vdash	\vdash	$\overline{\mathbf{X}}$			\vdash	$\overline{\lambda}$	0		\vdash	Н			$\overline{\mathbf{X}}$	0		H		Н	Η	Х	0			Η	Н	Н	\neg
			η																													
				\vdash	\vdash	N	Н		0	\leq	-	Н	N	0	Н	0	$^{\prime}$	-		X	0	\square	0		\vdash	Н	×	0	Н	Н	Н	-
							Х	0						Х	0						\geq	0										
+		0		0					<hr/>	0		0					0		0					0		0					\square	
+	ť	F		F	X	\vdash	Η			-				\vdash	Н						\vdash			-	\vdash		$\hat{}$		Η	Н	Н	
\mp		0		0	Х					Х	0						Х	0						У	0							
+	┢	0	\vdash	0	X	\vdash	Н	\vdash		Н	\vdash	Х	0	\vdash	0	~	\vdash	-	Х	0	\vdash	0	X	Н	Н	Х	0	\vdash	Н	Н	Н	-
\pm																																
+	K	0		0	У	У	0			H	H		У	0	H		H			Х	0		Ц		H		H		Н	Н	Н	-
+	1	0		0	Х			Х	0		0	Χ			Х	0	H	0	Χ			Х	0		0	Χ			Η	Η	Η	
\square																																
+	¥	0	\vdash	0	X	\vdash	Н	\vdash	X	0	-	Н	\vdash	\vdash	Н	Y	0		\vdash	\vdash	\vdash	H	À	0	Η	Н	\vdash	\vdash	Н	Н	Η	\dashv
	×	0		0	Х						Х	0		0	$\overline{}$			Х	0		0	Χ			Х	0						
+		0		0	X								0						X	0						Х	0			Ц	\square	
+	ŕ	۲		ľ		\vdash	\vdash			H	-	X		\vdash	Η		H				\vdash		Η	Η	\vdash				Η	Η	Η	\neg
\square		0		0	У		λ	0		0	Χ			λ	0		0	Χ			λ	0		0	Χ							
+	┢	0	\vdash	0	$\overline{\lambda}$	\vdash	Н	<u>х</u>	0	Н	-	Н	\vdash	\vdash	X	0	Н	\vdash	\vdash	H	H	$\overline{\lambda}$	0	Η	Η	Н	\vdash	\vdash	Н	Н	Н	\vdash
\pm																																
\mp	K	0		0	У					У	0		0	Χ	Ц		У	0		0	Χ			У	0		0	X		П	Ц	
+	┢	0		0	Х		\vdash			Η	Х	0	\vdash		\vdash		Η	Х	0	H	\vdash	Η	Η	Η	Х	0	H		Η	Η	Η	-
			-	-	-	-	-			-	-	-	-	-			-					_	-				_	_	-		6	

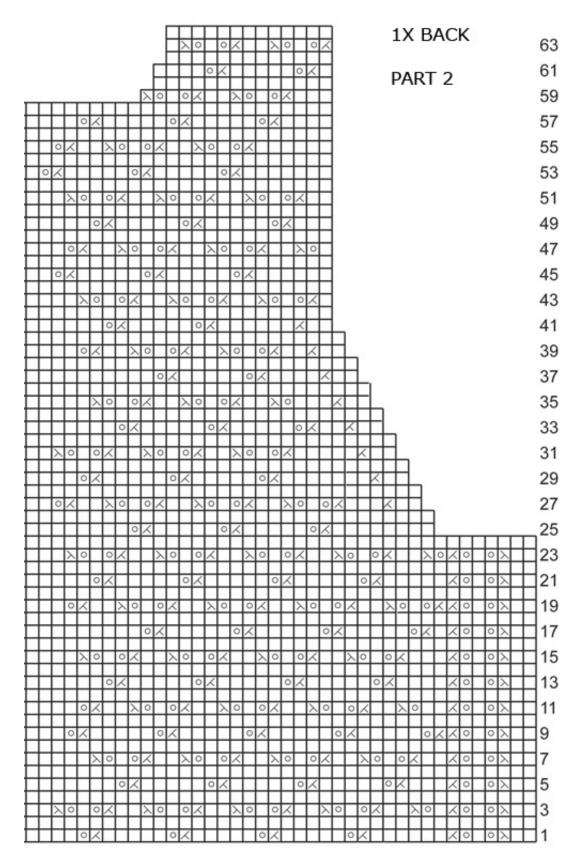








82 st



Next Row (RS):

Work Row 1 of Back Chart.

Continue to follow Back Chart until chart has been completed. Bind off.

FRONT

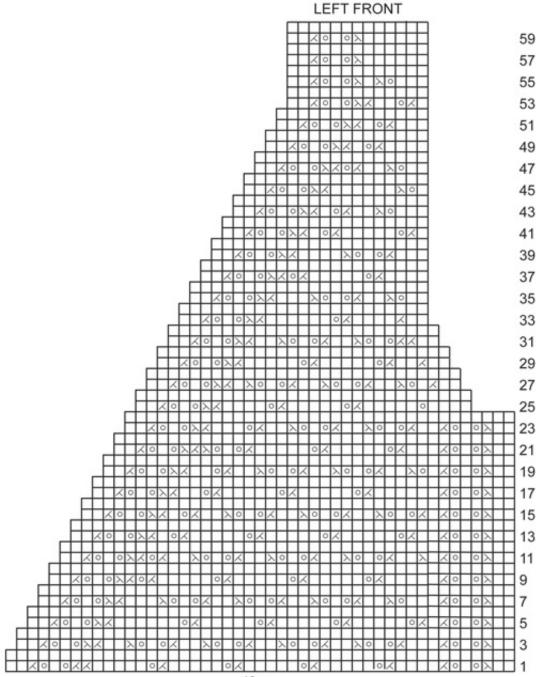
Cast on 66 (74, 82) sts.

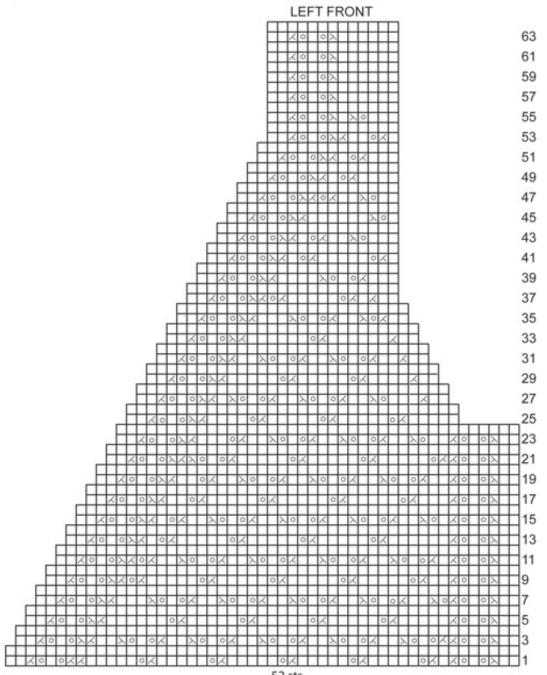
Work in K2, p2 rib until piece measures 9 in. (23 cm) from beg, end with a WS row.

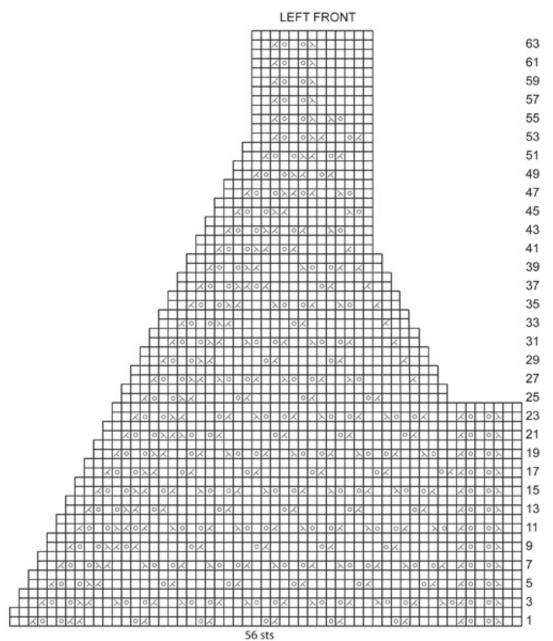
Divide for Left Front Next Row (RS):

K18 (22, 26), slip remaining 48 (52, 56) sts to a holder for Right Front, cast on 30 (30, 30) sts – 48 (52, 56) sts.

Next Row (WS): Purl across—48 (52, 56) sts. Work Chart



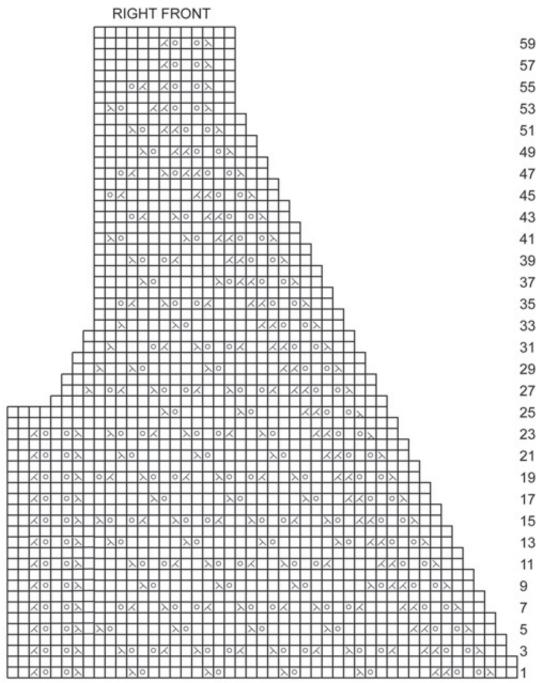


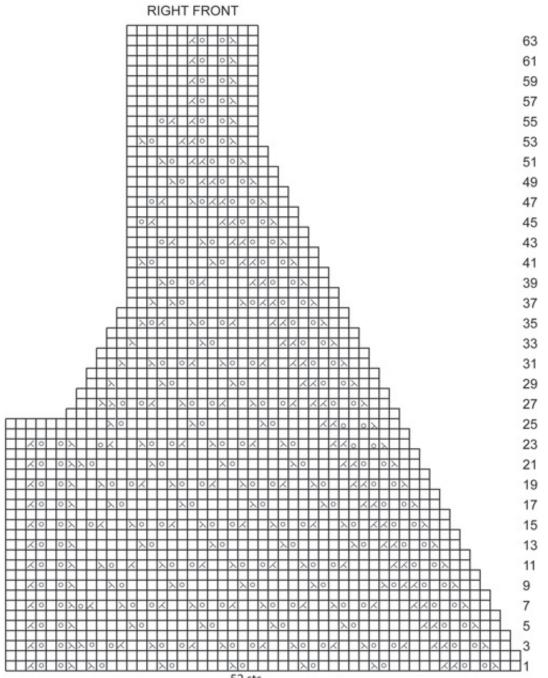


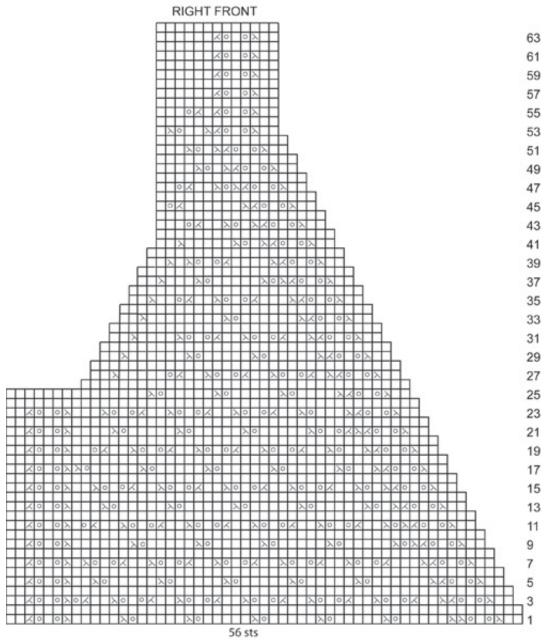
Next Row (RS): Work Row 1 of Left Front Chart. Continue to follow Left Front Chart until chart has been completed. Bind off.

RIGHT FRONT

From RS, knit across 48 (52, 56) sts from Right Front stitch holder. Purl 1 row. **Work Chart**







Next Row (RS): Work Row 1 of Right Front Chart. Continue to follow Right Front Chart until chart is completed. Bind off.

FINISHING

Sew shoulder and side seams. Lap Right Front over Left Front and sew in place. Weave in ends.

ABBREVIATIONS / REFERENCES Click for explanation and illustration								
<pre>beg = begin(s)(ning)</pre>	k = knit							
p = purl	<pre>rep = repeat(s)(ing)</pre>							
<u>RS = right side</u>	<u>st(s) = stitch(es)</u>							
<u>WS = wrong side</u>								

Learn to knit instructions: http://learnToKnit.LionBrand.com

Every effort has been made to have the knitting and crochet instructions accurate and complete. We cannot be responsible for variance of individual knitters and crocheters, human errors, or typographical mistakes.

*<u>Vanna's Choice®</u> (Article #860). 100% Premium Acrylic **400, 401, 403:** 92% Acrylic, 8% Rayon **402:** 96% Acrylic, 4% Rayon; package size: **Solids:** 3.5 oz (100 g), 170 yards (156 m) **Prints, Tweeds, & Heathers:** 3 ozs (85 g), 145 yards (133 meters)



We want your project to be a success! If you need help with this or any other Lion Brand pattern, e-mail support is available 7 days per week. Just click <u>here</u> to explain your problem and someone will help you!

For thousands of free patterns, visit our website <u>www.LionBrand.com</u> To order visit our website <u>www.lionbrand.com</u> or call: (800) 258-YARN (9276) any time!

Copyright ©1998-2011 Lion Brand Yarn Company, all rights reserved. No pattern or other material may be reproduced -mechanically, electronically, or by any other means, including photocopying -- without written permission of Lion Brand Yarn Company.