

This tiny stuffed animal is fun to play with or to use as a bookmark or to decorate a backpack. It is lesson 2 from our series of 'learn to crochet' pocket pet projects

Free Crochet Pattern from Lion Brand Yarn Lion Brand[®] Fun Fur[®] Pocket Pet: Skunk Pattern Number: W80001-C

SKILL LEVEL: Beginner

SIZE: One Size

5 inches [approximately 10 cm]

CORRECTIONS: (applied Dec 8, 2012)

Rows 4 – 15 Ch 1, turn, sc in each st. Rows 5-9 Repeat row 4.

MATERIALS

- 320-100 Lion Brand Fun Fur Yarn: White
- 1 Ball (A)
- 320-153 Lion Brand Fun Fur Yarn: Black 1 Ball (B)
- Lion Brand Crochet Hook Size F-5 (3.75 mm)
- Additional Materials Scrap of smooth yarn for eyes, approximately 4 inches each [10 cm] black and white Sewing needle and matching thread
 1 oz polyester stuffing

GAUGE:

24 stitches x 24 rows = 4 inches (10 cm)

BE SURE TO CHECK YOUR GAUGE. When you match the gauge in a pattern, your project will be the size specified in the pattern and the materials specified in the pattern will be sufficient. If it takes you fewer stitches and rows to make a 4 in. [10 cm] square, try using a smaller size hook or needles; if more stitches and rows, try a larger size hook or needles.

SKUNK

With A, chain 21.

Row 1 Sc in 2^{nd} ch from hook and in each ch across – 20 sc.

Row 2 Ch 1, turn. With A, sc in 19 sts. Cut A, leaving a 2 inches tail. Change to B as follows: In last st, pull up a loop with A, with B, yo and through 2 loops.

Row 3 Ch 1, turn, working over A tail to secure it, sc in each st. Repeat last row 6 more times.

Rows 4-15 Ch 1, turn, sc in each st.

Next row Ch 1, turn, sc in each st, ch 41.

Next row Ch 1, turn, sc in 2^{nd} ch from hook and in each ch and st across – 60 sc.

Next row Ch 1, turn, sc in 19 sts, pull up a loop in next st, drop B (but do not cut B), with A, yo and through 2 loops, with A, sc in each st to end.

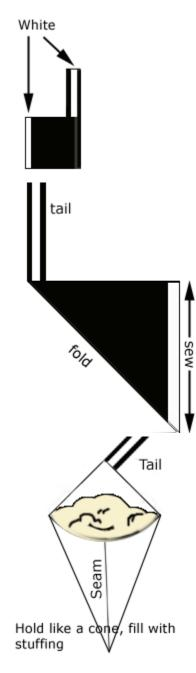
Next row Ch 1, turn, sc in 39 sts, pull up a loop in next st, cut A, with B, yo and through 2 loops, with B, sc in each st (securing A tail as before) to end.

Next row Ch 1, turn, sc in each st. End off. Cut yarn, leaving a long tail.

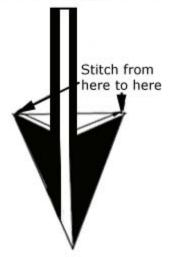
The piece will be square, about 3.5 inches [approximately 9 cm] with a tail as shown. There is a white stripe on one edge of the piece and another stripe on the tail.

Fold square as shown and stitch closed.

Turn the fabric and open it -- it will be a cone. Put the stuffing into it. Position stuffing with your finger to make the Skunk the shape you'd like (you can always adjust this later, as well)



Align tail stripe with body stripe, fold down top flap and sew open edges shut.



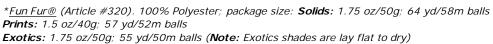
create eyes by using crochet hook to pull black and white yarns through and tying both ends in a knot

To add eyes, pull the crochet hook all the way through the 'head' and use it to pull the black and white yarn through together. Tie the two yarns securely on one end (use several knots). Pull the two yarns tight and tie off on the other end (use several knots). Trim closely.

| ABBREVIATIONS / REFERENCES Click for explanation and illustration | |
|--|----------------------------|
| ch(s) = chain(s) | <u>sc = single crochet</u> |
| st(s) = stitch(es) | |

Learn to crochet instructions: http://learnToCrochet.LionBrand.com

Every effort has been made to have the knitting and crochet instructions accurate and complete. We cannot be responsible for variance of individual knitters and crocheters, human errors, or typographical mistakes.





We want your project to be a success! If you need help with this or any other Lion Brand pattern, e-mail support is available 7 days per week. Just click <u>here</u> to explain your problem and someone will help you!

For thousands of free patterns, visit our website <u>www.LionBrand.com</u> To order visit our website <u>www.lionbrand.com</u> or call: (800) 258-YARN (9276) any time!

Copyright ©1998-2011 Lion Brand Yarn Company, all rights reserved. No pattern or other material may be reproduced -- mechanically, electronically, or by any other means, including photocopying -- without written permission of Lion Brand Yarn Company.

