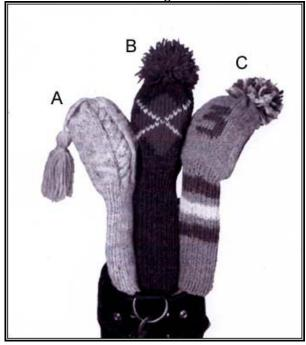


Free Knitting Pattern Lion Brand® Wool-Ease® Golf Club Covers with Initials

Pattern Number: kwe-golfClubCoversInitials



Version (C) in image

Free Knitting Pattern from Lion Brand Yarn Lion Brand® Wool-Ease® Golf Club Covers with Initials

Pattern Number: kwe-golfClubCoversInitials

SKILL LEVEL: Advanced Beginner

SIZE: One Size

CORRECTIONS: None

MATERIALS

• 620-151 Lion Brand Wool-Ease®: Grey Heather

1 Skeins (A)

• 620-107 <u>Lion Brand Wool-Ease®: Blue Heather</u>

1 Skeins (B)

• 620-099 <u>Lion Brand Wool-Ease®: Fisherman</u>

1 Skeins (C)


• Lion Brand Knitting Needles- Size 4 [3.5 mm]


• Large-Eye Blunt Needles (Set of 6)

GAUGE:

20 sts and 28 rows = 4^2 in St st BE SURE TO CHECK YOUR GAUGE.

INITIALS COVER: With A, cast on 36 sts. Work in k 1, p 1 ribbing for 26 rows. Cont in ribbing working 6 rows B, 4 rows A, 6 rows C, 4 rows A, 6 rows B, then cont with A until ribbing measures 9", inc 8 sts evenly spaced across last row 44 sts.





Body: Beg on RS with a k row, work in St st for 36 rows. Cut yarn, leaving an 18² end for sewing. Thread yarn end and slip each st separately from knitting needle onto yarn; gather sts tightly and secure end.

FINISHING: Using B and following initials chart, duplicate stitch GDW or initials of your choice to center of front, beg the bottom of the initial 10 rows above ribbing. Sew back seam. Using C and following number chart, duplicate stitch the number 3 to the center of back, beg bottom of number 10 rows above ribbing. Using B and C, make a Pom-Pom and sew to top of cover.

ABBREVIATIONS / REFERENCES Click for explanation and illustration	
approx = approximately	<pre>beg = begin(s)(ning)</pre>
cont = continu(e)(s)(ing)	<pre>est = establish(ed)</pre>
<pre>inc = increas(e)(s)(ing)</pre>	k = knit
p = purl	pat = pattern
rep = repeat(s)(ing)	RS = right side
sl = slip	St st = Stockinette stitch
st(s) = stitch(es)	WS = wrong side

Learn to knit instructions: http://learnToKnit.LionBrand.com

Every effort has been made to have the knitting and crochet instructions accurate and complete. We cannot be responsible for variance of individual knitters and crocheters, human errors, or typographical mistakes.



*Wool-Ease® (Article #620) is a 4-ply worsted-weight yarn. It has the feel, warmth and softness of wool with the easy care of acrylic. • Solid, Heather, Twist: 3 oz/85g (197 yd/180m) balls 80% acrylic, 20% wool • Sprinkles, Wheat, Mushroom, Rainbow Mist: 3 oz/85g (197 yd/180m) balls 86% acrylic, 10% wool, 4% rayon • Glitter/Multi-colors: 2.5 oz./70g (162 yd/146m) balls 78% acrylic, 19% wool, 3% polyester • Frosts: 2.5 oz./70g (162 yd/146m) balls 70% acrylic, 20% wool, 10% polyamide • Prints: 2.5 oz/70g (162 yd/146m) balls 80% acrylic, 20% wool

We want your project to be a success! If you need help with this or any other Lion Brand pattern, e-mail support is available 7 days per week. Just click <u>here</u> to explain your problem and someone will help you!

For hundreds of free patterns, visit our website www.LionBrand.com
To order visit our website www.e-yarn.com or call: (800) 258-YARN (9276) any time!

Copyright ©1998-2005 Lion Brand Yarn Company, all rights reserved. No pattern or other material may be reproduced -- mechanically, electronically, or by any other means, including photocopying -- without written permission of Lion Brand Yarn Company. If you would like to send a copy of this page to someone, click <u>here</u> and we will be happy to do it for you.