LION BRANDAGRAM® L40231

LEVEL 1-BEGINNER CROCHETED SCARF

LION BRAND® LION'S PRIDE® WOOLSPUN®

MATERIALS

- LION BRAND® LION'S PRIDE® WOOLSPUN® (Art. #671)
 #109 Royal Blue 1 ball
 or color of your choice
- LION BRAND® crochet hook size K-10.5 (6.5 mm)
- LION BRAND® large-eyed blunt needle

OTHER MATERIALS

- 4 buttons, about 1 in. (2.5 cm) diameter
- Sewing needle and thread



SIZE

About 8 x 50 in. (20.5 x 127 cm)

GAUGE

10 double crochet stitches + 6 rows = about 4 in. (10 cm).

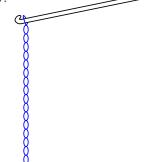
BE SURE TO CHECK YOUR GAUGE.

NOTES

- 1. Scarf is worked in one piece.
- 2. The spaces between the stitches are used as buttonholes.

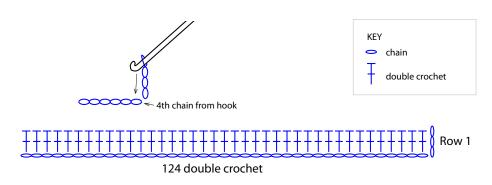
STEP 1

Chain 127.



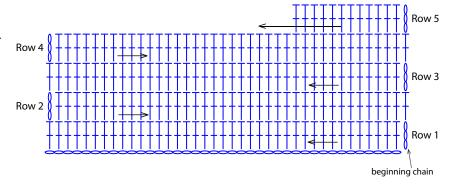
STEP 2

Row 1: Double crochet in 4th chain from hook and in each chain across. At the end of Row 1 you will have 124 double crochet stitches.



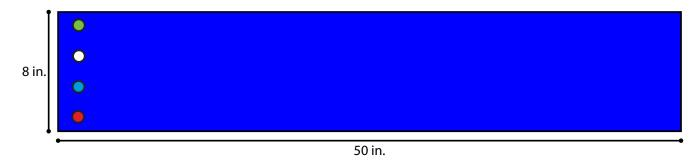
STEP 3

Row 2: Chain 3, turn, double crochet in next stitch and in each stitch across, double crochet in top of beginning chain. Rows 3-12: Repeat Row 2. Fasten off.



STEP 4

With sewing needle and thread, sew buttons to Scarf.



FINISHING

Weave in ends.