### LION BRANDAGRAM® L50058

# LEVEL 1-BEGINNER CROCHET COWL LION BRAND® LION'S PRIDE® WOOLSPUN®

# MATERIALS

- LION BRAND<sup>®</sup> LION'S PRIDE<sup>®</sup> WOOLSPUN<sup>®</sup> (Art. #671) #153 Black 1 ball (A) #204 Metropolis Print 1 ball (B) #504 City Lights Mix 1 ball (C) or colors of your choice
- LION BRAND<sup>®</sup> crochet hook size K-10.5 (6.5 mm)
- LION BRAND<sup>®</sup> large-eyed blunt needle



#### SIZE

Finished Circumference About 48 in. (122 cm) Finished Height About 8 in. (20.5 cm)

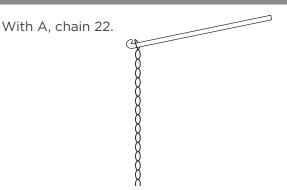
## NOTES

- 1. Cowl is crocheted in one piece with 3 colors of yarn and 3 stitch patterns.
- 2. Ends of piece are sewn together.

# GAUGE

 $10\frac{1}{2}$  half double crochet stitches = about 4 in. (10 cm). BE SURE TO CHECK YOUR GAUGE.

#### STEP 1

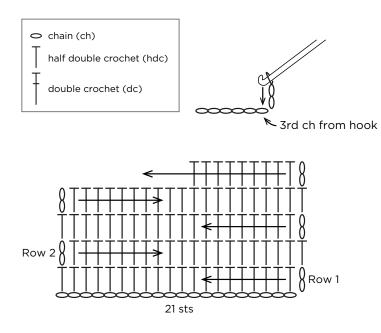


### STEP 2

**Row 1:** Hdc in 3rd ch from hook (the 2 skipped ch count as first hdc) and in each ch across – 21 hdc.

**Row 2:** Ch 2 (counts as first hdc), turn. Skip the first st, then hdc in each st across, working last hdc in top of turning ch.

Rep Row 2 until A color section measures about 16 in. (40.5 cm) from beg. Fasten off.



#### STEP 4

Join C with a slip st in last st worked.

**Next Row:** Ch 4 (counts as first dc and ch-1), turn. Skip first 2 sts, dc in next st, \*ch 1, skip next st, dc in next st; rep from \* across working last dc in top of turning ch – you will have 11 dc and 10 ch-1 sps.

Next Row: Ch 3 (counts as first dc), turn. Skip first dc, \*dc in next ch-1 sp, ch 1, skip next dc; rep from \* to beg ch-sp, dc in beg ch-sp, dc in 3rd ch of turning ch – you will have 12 dc and 9 ch-1 sps. Next Row: Ch 4 (counts as first dc and ch-1), turn. Skip first 2 dc, dc in next ch-1 sp, \*ch 1, skip next dc, dc in next ch-1 sp; rep from \* to last 2 dc, ch 1, skip next dc, dc in top of turning ch.

Rep last 2 rows until C color section measures about 16 in. (40.5 cm).

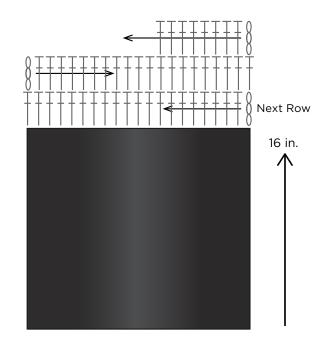
Fasten off, leaving a long yarn tail.

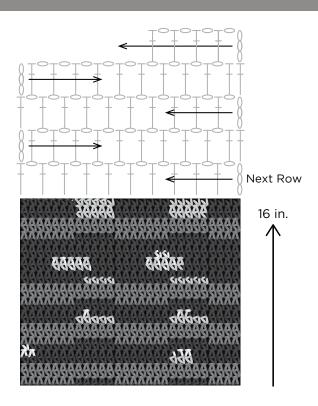
### STEP 3

Join B with a slip st in last st worked.

**Next Row:** Ch 3 (counts as first dc), turn. Skip the first st, then dc in each st across, working last dc in top of turning ch.

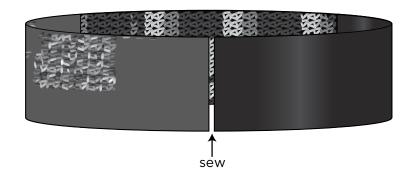
Rep last row until B color section measures about 16 in. (40.5 cm). Fasten off.





### STEP 5

With yarn tail, sew ends of piece together.



## FINISHING

Weave in ends.

#### ABBREVIATIONS

beg = begin(ning)
ch = chain
ch-sp(s) = chain space(s) previously made
dc = double crochet

hdc = half double crochet
rep = repeat
st(s) = stitch(es)

Every effort has been made to produce accurate and complete instructions. We cannot be responsible for variance of individual knitters or crocheters, human error, or typographical mistakes.