

# Access Guide

#### **Outside access - Main Entrance**

- There is level access into the venue
- There is one disabled parking space. This can be booked in advance of your visit by calling 0117 906 7632 or emailing info@rwa.org.uk and is subject to availability.






#### **Front door**

There is a push button to the left of the main entrance



# **Foyer**

• There is seating in this space. The Welcome Desk is on the right.



#### **Welcome Desk**

- · This area is on the right as you enter the building
- · Staff are present in this area to welcome you



## **Retail Shop**

· This area is on the left as you enter the building



#### Cafe

· Food and drinks are ordered from the counter



The photo below shows the quieter area of the cafe



The photo below shows the outside seating for the cafe



#### Cafe

 Toilets are located on the left as you enter the cafe from the shop



· The photo below shows the accessible toilet in the cafe



The photo below shows the lift in the cafe




#### Lift

· All floors are accessible via the lift



#### **Stairs**

- The stairs do not have continuous handrails
- There are 33 steps up to the first floor




#### First Floor

## First floor Foyer

- There will be a member of staff or volunteer here to take your exhibition ticket and assist you
- Foldable stools are available here





# **Kenny Gallery**

- This space can be reached directly via the lift
- This is a free to access space





#### First Floor


#### **Drawing School Studio**

This space is used by the Drawing School for workshops and activities



#### **Balcony**

- This space is accessed through the doors in the upstairs foyer
- Please use this space with caution as the floor is uneven
- There is a ridge at the bottom of the door frame



### **Gallery Spaces - Sharples Gallery**

#### First Floor

- This space includes some seating
- · Folding stools are available if you need a portable seat
- A staff member or volunteer will be present in either the main gallery or side galleries





#### First Floor

# Gallery Spaces - Methuen and Stancombe - Wills


These side galleries are lit darker than the main gallery






#### Down the stairs by the Welcome Desk

 This space is on the left as you come down the stairs, this space leads to the Family Activity Space, Accessible toilet and Changing Places Facility



#### **Link Space**

- This is a free to access space
- There are steps or a lift to access this space



### **Family Activity Space**

- This is a free to access space
- · This space can be reached directly via the lift
- This is an unsupervised area and is checked semi-regularly








- The picture above shows the lift
- The picture below shows the door to the Changing Places Facility



### **Changing Places Facility**

 This facility can be accessed with a RADAR key. There is one RADAR key available at the Welcome Desk





#### **Toilets**

Accessible toilet with baby change facility located near the Family Activity Space


 Seperate men and women's toilets located near the stairs on the lower level



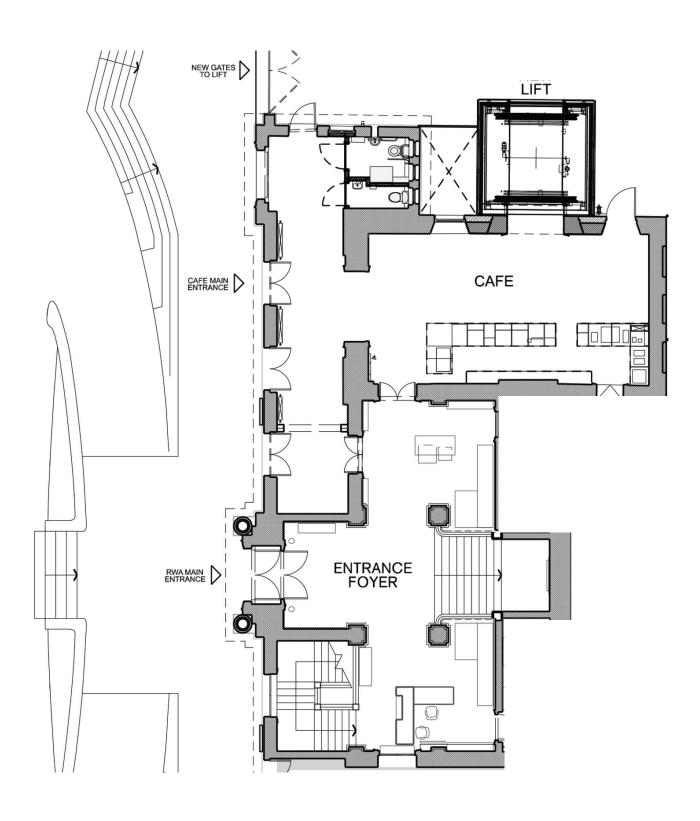


### Resources at the Welcome Desk

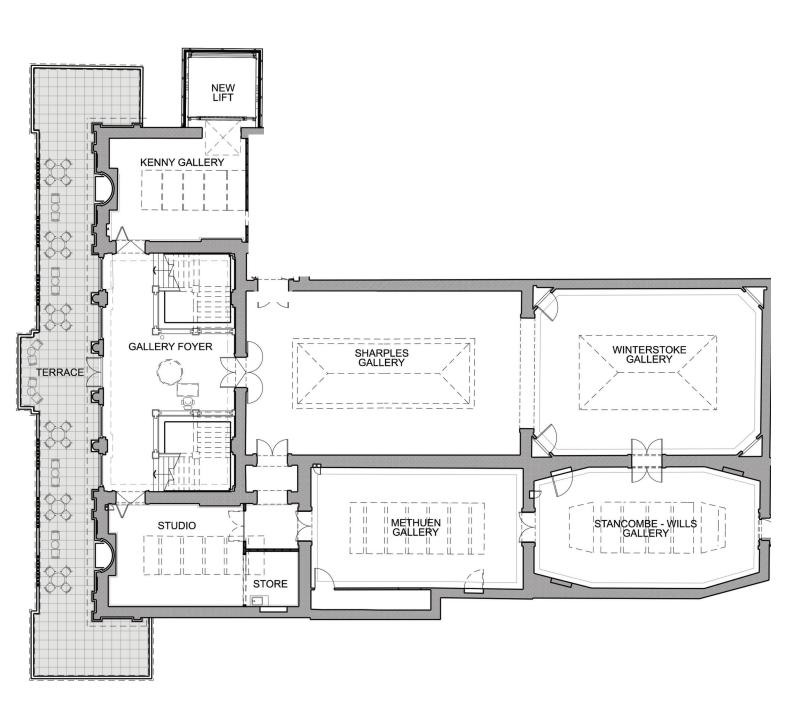
Sensory pack and Activity trails



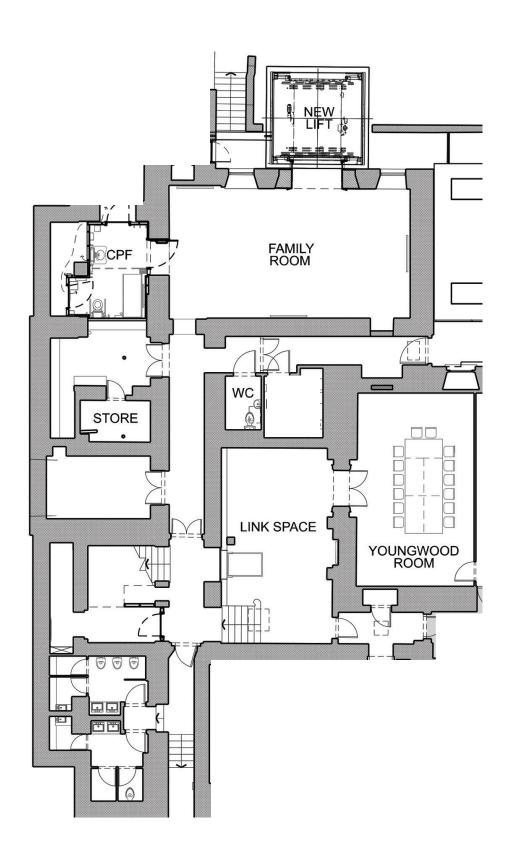




# First Floor



# **Lower Ground Floor**



#### **Additional Information**

- · At the welcome desk there are
  - Happy Packs (sensory bags with puppet/ear defenders etc)
  - An adult wheelchair for loan
  - Large print brochure
- The Quiet Space in the Youngwood Room can be booked for 1 or 2 hours. Please contact helen.jacobs@ rwa.org.uk with QUIET ROOM in the subject line stating your requested visit date and time. You are welcome to turn up for your gallery visit and ask at the Welcome Desk if the Youngwood Room happens to be free. If it is, you can book it there and then.
- Staff, Volunteers and freelance artists across the RWA have completed a number of training sessions with the following organisations, with members of the Front of House team being consistently present for
  - Disability Equality Training with WECIL (West of England Centre for Inclusive Living)
  - Deaf Awareness training with Signingworks
  - Sighted Guiding training with Guide Dogs UK
  - Dementia Friends Training with Bristol Dementia Action Alliance
  - Autism Awareness Training with Venturers Academy