HIGH RATE UPS POWE



## **12SB36WHR**

**Rechargeable AGM Sealed Lead Acid Battery** 

<b>SPECIFICATIONS</b>
-----------------------

**Nominal Voltage** 12V

**Nominal Power** 

10 min rate 36W/cell to 1.60V/cell 15 min rate 28W/cell to 1.60V/cell

**Nominal Capacity** 

20 hour rate (0.350A to 10.50V) 7Ah 10 hour rate (0.665A to 10.50V) 6.65Ah 5 hour rate (1.190A to 10.20V) 5.95Ah 1C (7A to 9.60V) 4.43Ah 3C (21A to 9.60V) 2.8Ah

Weight Approx. 2.24kg

Internal Resistance (at 1KHz) Approx.  $19m\Omega$ 

Maximum Discharge Current (5 secs) 105A

Charge Methods at 25°C

Standby Use

Float Charging Voltage 13.5V to 13.8V Coefficient -3.0mV/°C/Cell

Maximum Charging Current 2.16A

**Operating Temperature Range** 

-15°C to 40°C Charge -15°C to 50°C Discharge -15°C to 40°C Storage

Charge Retention (Shelf Life) at 20°C

1 month 92% 90% 3 months 6 months 80%

Case Material ABS UL94 HB

**Termination** F2 (Faston Tab 250)

Design Life

3-5 years Classified as a non-spillable battery.

Approved for transportation by:

- Air (IATA/ICAO provision A67)
- Road

**Barcode** 

• Sea (per IMDG Special Provision 238)

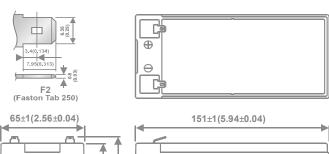





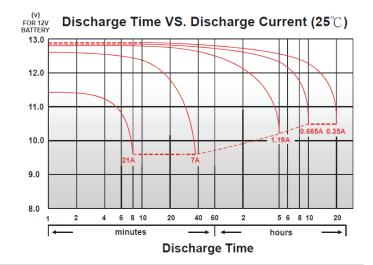


### **DIMENSIONS**

mm (inch)

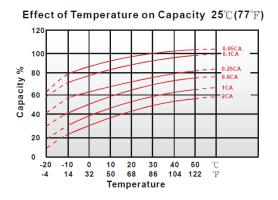


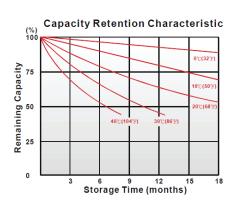




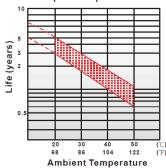
# Drypower

#### **CHARACTERISTICS CHARTS**





#### Trickle (or float) Service Life



#### **FEATURES & BENEFITS**

- Industry leading 99.99% pure lead content for superior service life and dependable performance.
- Specially formulated solder paste to ensure reliable power delivery.
- Maintenance free technology and non-spillable design.
- Special grid frame alloy design with outstanding anti-corrosion performance.
- Higher percentage of tin content compared with the industry standard. Tin extends battery standby life by minimising sulphation (corrosion) especially at higher temperatures.
- Manufactured by Kung Long Battery (KLB) at facilities in Taiwan and Vietnam. KLB is a leading manufacturer and complies with relevant international quality standards including ISO9001, CE ETL9000, UL1989, OHSAS18001 and ISO17025. KLB supports Green Sustainable supply chain practices.









#### **PERFORMANCE DATA**

Discharge Rates in Watts to Various End Voltages at 25°C (77°F)										
Time	End Voltage	1.85V	1.80V	1.75V	1.70V	1.67V	1.65V	1.60V		
5	min	43.8	47	49	51	51.8	52.8	54.3		
10	min	30	31.8	33.2	34.3	34.8	35.5	36.5		
15	min	24	25.2	25.8	26.5	26.8	27.3	28		
30	min	12.1	12.9	13.6	14.1	14.3	14.4	14.6		
60	min	7.7	8.38	8.63	8.87	8.97	9.08	9.23		
120	min	4.1	4.52	4.72	4.92	4.98	5.07	5.2		
180	min	3.08	3.32	3.48	3.62	3.67	3.72	3.8		
240	min	2.85	2.93	3	3.05	3.07	3.1	3.15		
300	min	2.47	2.53	2.58	2.62	2.63	2.65	2.68		
600	min	1.36	1.4	1.42	1.43	1.44	1.44	1.45		
1200	min	0.69	0.705	0.718	0.728	0.732	0.737	0.743		

Discharge Rates in Amperes to Various End Voltages at 25°C (77°F)											
Time	End Voltage	1.85V	1.80V	1.75V	1.70V	1.67V	1.65V	1.60V			
5	min	23.1	26.2	27.8	29.1	29.6	30.5	31.7			
10	min	16.1	17.3	18.1	18.6	18.9	19.2	19.8			
15	min	12.6	13.1	13.5	13.8	14	14.1	14.3			
30	min	6.54	7.05	7.28	7.47	7.56	7.68	7.85			
60	min	4.02	4.25	4.41	4.52	4.58	4.63	4.71			
120	min	2.26	2.38	2.45	2.49	2.51	2.54	2.57			
180	min	1.65	1.74	1.79	1.82	1.83	1.85	1.88			
240	min	1.35	1.4	1.44	1.47	1.49	1.51	1.53			
300	min	1.1	1.16	1.21	1.25	1.27	1.28	1.29			
600	min	0.667	0.675	0.682	0.687	0.69	0.694	0.698			
1200	min	0.339	0.346	0.35	0.353	0.355	0.357	0.359			

All data on the spec. sheet is an average value:

The tolerance range : X < 6min (+15%~-15%), 6min  $\leq$  X < 10min (+12%~-12%), 10min  $\leq$  X < 60min (+8%~-8%), X  $\geq$  60min (+5%~-5%)

Aug2020

Performance may vary depending on application. All specifications are correct at time of creation. All specifications and operation conditions contained in this datasheet are subject to change or improvement without prior notice to the user. This data is for evaluation purposes only. No guarantee is intended or implied by this data. For clarification and updated information, please contact us.