





336|20

436|100

546|100

## PLANERS AND THICKNESSERS



#### HO|KU|BE|MA Maschinenbau GmbH

Graf-Stauffenberg-Kaserne Sigmaringen Binger Straße 28 | Halle 120 72488 Sigmaringen | Germany Phone: +49 (0)7571 755-0 Fax: +49 (0)7571 755-222

info@hokubema-panhans.de

www.PANHANS.de www.ichbinW00DPECKER.de

www.HOKUBEMA.com

**f**0

Managing Director: Reinhold Beck Operations Manager: Alexander Beck

Status: 03|2022

Subject to technical and optical changes. No liability for errors and altered images.







All versions are GS-tested and comply with the EC type examination according to Directive 2006/42/EG.









### **FOREWORD**



REINHOLD BECK,
MANAGING DIRECTOR
(RIGHT IN THE PICTURE)
ALEXANDER BECK,
OPERATIONS MANAGER
(LEFT IN THE PICTURE)

#### THE FAMILY COMPANY WITH EXPERIENCE

HO|KU|BE|MA Maschinenbau GmbH is a family-owned company that develops and distributes reliable and innovative machines for PANHANS. As a competent specialist company, we offer a comprehensive range of services in the development and manufacture of machines and systems for wood, plastic and metal processing companies. Our traditional company combines many years of knowledge from professional activity with the most modern requirements of today and develops innovative solutions.

Equipped with the most modern machines, we guarantee the conscientious and high quality of our products. Decades of experience and expertise flow into every job. Our quality standards are extremely high in order to achieve the best possible product for you. In compliance with the test criteria, the solid German machine construction is produced in accordance with the regulations. As a successful medium-sized company, we manufacture high-quality machines

with precision "Made in Germany" at our Sigmaringen site in Baden-Württemberg.

With our machines, we not only want to satisfy you as a customer, but also to make you enjoy working with products from HO|KU|BE|MA. For us, service means that you as a customer are satisfied and can get the information you need in different ways at any time. Sometimes the service by phone, mail or WhatsApp is not enough. In this case we are also happy to offer you our on-site service. A trained and competent service technician will assist you in your workshop. The on-site service also includes maintenance and repair work on the machines, if required. If required, the on-site service also includes maintenance and repair work on the machines.

The longevity of your PANHANS machine is close to our hearts. We see ourselves not only as a service provider and supplier, but much more as the specialist partner at your side.

REINHOLD BECK

MANAGING DIRECTOR

Reinhold Jed

**ALEXANDER BECK**OPERATIONS MANAGER



### **PLANERS AND THICK**NESSERS

### MACHINE OVERVIEW

Planers and thicknessers are the most efficient tools in a woodworking shop. A model that combines two work steps in one machine is the combined planer and thicknesser 546|100 from PANHANS. The combined planer 546|100 is designed to do both planing and thicknessing economically with little effort. Extensive conversion measures on the machine are not necessary between the individual work steps.





SURFACE PLANERS AND JOINTERS

334|20 335|20 336|20

**EQUIPMENT DETAILS** FROM PAGE 06

**OPTIONS + EXTENSIONS** FROM PAGE 08




THICKNESS PLANER

436|100

**EQUIPMENT DETAILS** FROM PAGE 12

**OPTIONS + EXTENSIONS**FROM PAGE 14







COMBINED SURFACE PLANER AND THICKNESSER

546|100

**EQUIPMENT DETAILS** FROM PAGE 18

**OPTIONS + EXTENSIONS** FROM PAGE 20



# 334-335-336|20







**VOLTAGE** 400 V / 50 Hz

**SPACE REQUIREMENT**334|20: approx. 2900 x 1400 mm
335|20: approx. 2900 x 1500 mm
336|20: approx. 2900 x 1600 mm

In addition to their compact and robust steel construction, our planers and jointers are characterised by the extremely smooth and quiet running of their dynamically balanced cutter blocks.

#### **TECHNICAL SPECIFICATIONS**

Planing width:	
334 20	410 mm
335 20	510 mm
336 20	630 mm
Infeed table length	1620 mm
Outfeed table length	1170 mm
Total table length	2850 mm
Cutter block speed	5000 rpm
Suction nozzle	ø 160 mm
Chip removal	up to 8 mm
Net weight:	
334 20	approx. 870 kg
335 20	approx. 1050 kg
336 20	approx 1400 kg

Fence adjustment via 1-lever operation, fence can be tilted up to  $45^{\circ}$ 

Automatic adjustment of the infeed table via push-button

Adjustment of hollow and pointed joints on the outfeed table

PANHANS solid steel cutter head Ø 125 mm with 4 Tersa reversible knives

Control panel on top at eye level with digital display of chip removal

Serrated table lips for noise reduction

Finely planed machine tables

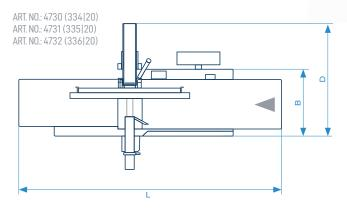
Anodised fence

Swivelling auxiliary fence 1545

Console for feed unit

Mechanical motor brake

Automatic star-delta start and motor protection switch





#### SPACE REQUIREMENT IN MM

	L	D	В
334 20	2850	1320	635
335 20	2850	1420	735
336 20	2850	1540	855

### HIGHLIGHT THE PERFECT PLANING RESULT

Our planing and jointing machines have finely planed grey cast iron tables that are mounted vibration-free and thus ensure a perfect planing result.



#### **FUNCTIONS**

### 1 SINGLE LEVER DRESSING AND JOINING FENCE

Operated with one hand only, the planing and jointing fence can be set to the desired depth and its angle can be adjusted continuously between 90° and 45°. The additionally integrated auxiliary fence serves as a safe hand rest when machining narrow workpieces.

2 ERGONOMIC CONTROL PANEL
The control panel with digital display

of chip removal and the current status of the infeed table is centrally grouped and positioned at an ideal working height.

TXF 1570 PLANER GUARD

Safety is a top priority here. Areas of the cutter block that are not in use are safely covered by this easily adjustable guard.

WORKING TABLE

The infeed table is adjusted electrically via a pushbutton with an accuracy of 1/10 mm up to 8 mm.

MACHINE DESIGN

The shape of the machine front allows the operator to stand very close to the cutter block and jointing fence. Together with the recess on the underside of the machine, back-friendly working is ensured. Rounded corners on the infeed and dressing table prevent the risk of injury from bumping against it.

OPTION: SPIRAL CUTTER BLOCK

Thanks to the pulling cut, our planers offer you the optimum planing result with the legendary spiral cutter blocks.

SI-TEC PRODUCT

Push block for safe planing of short workpieces. You can purchase these conveniently at any time from our online shop: www.hokubema.com.



### **EQUIPMENT DETAILS + OPTIONS:** 334-336|20

### ADJUSTMENT OF HOLLOW AND POINTED JOINTS

The adjustment of the hollow and pointed joints is done manually at the outfeed table. For precise work on the machine, a digital indicator and a scale show the current setting.




#### **CONTROL PANEL**

Control panel clearly arranged at eye level, with digital indicator of chip removal and current status of the delivery table (hollow and pointed joint or straight). With template holder and easily accessible tool tray. Pushbutton unit for start/stop and automatic motor brake.



#### **SERRATED TABLE LIPS**

The serrated table lips are firmly integrated into the worktable. This design ensures noiseless running of the cutter block. To reduce noise, the machine is equipped with serrated table lips as standard.




#### OPTION:

#### SPIRAL CUTTER BLOCK

The spiral cutter block is equipped with 6 spiral-shaped rows of knives and reversible carbide knives. The pulling cut provides enormous advantages during machining, from enormous noise reduction to long tool life and shorter chips.

ART. NO.: 4639, 4640, 4472



#### **PLANER GUARD TXF 1570**

The two-part design allows comfortable working even with large workpieces, as there is no disturbing edge at the front.



#### OPTION:

#### PLANER GUARD TX MATIC

The planer guard TX Matic is infinitely adjustable in height and depth. The device is equipped with a two-part cover and thus enables comfortable working on the machine.

ART. NO.: 3283, 3284



#### OPTION:

#### **PLANER GUARD SUVAMATIC**

The Suvamatic planing guard, which can be fixed for series work, is indispensable when planing and jointing workpieces on the planing machine. The safe cutter guard offers many advantages for planing work, including the practical workpiece infeed, the contact pressure as a working aid or the automatic raising and lowering.

ART. NO.: 3281, 3285





### **OPTIONS + EXTENSIONS:** 334 – 336 | 20

#### **ACCESSORIES** CUTTER BLOCKS AND PLANING KNIVES



#### ALL-STEEL CUTTER BLOCK

With 4 strip planer knives and adjusters

ART. NO. 4730.1 4731.1 4732.1

## ART. NO.

4639 4640

#### ALL-STEEL SPIRAL CUTTER BLOCK

With 6 pieces of spiral-shaped knife rows, per knife row 16 to 27 pieces (depending on the model) rotatable and reversable carbide knives with 4 cutting edges, 10 pieces of spare screws M6 x 15 mm with Torx key and 10 pieces of carbide spare knives 15 x 15 x 2.5 mm (30°), usable instead of the standard cutter block, improved cutting quality due to pulling cut, longer service life, enormous noise reduction

# ART. NO.

4647

#### **CLEANING KIT FOR SPIRAL CUTTER BLOCKS**

Case with 1 litre resin dissolving concentrate, 1 cleaning brush each of steel and brass, 10 reversible carbide inserts (15 x 15 x 2.5 mm), incl. 5 screws (Torx M6 x 15 mm), 1 torque spanner and 2 bit inserts for assembly

#### **ACCESSORIES PLANER GUARDS**



#### **TX MATIC PLANER GUARD**

With 2-part hinged cover and spring-loaded contact pressure with rollers, instead of bridge guard TXF 1570



#### SUVAMATIC PLANER GUARD

contact pressure instead of bridge guard TXF



#### **COUNTER FOR OPERATING HOURS**

Housed in the control panel



With 2-part hinged cover and spring-loaded





#### **ASSEMBLY OF A FEED UNIT**

Delivery by the customer to us by a carriage paid delivery



#### **INSTRUCTION BY FACTORY TECHNICIAN**

Or training at the Sigmaringen factory for the machine ordered, plus travel expenses if the instruction takes place at the customer's site



4257

#### **WARRANTY PLUS+12**

12 months extended warranty (following the legal warranty period of 12 months), not on wear parts - warranty 1 year on parts



#### MAINTENANCE AND INSPECTION

Annual maintenance and inspection on site according to maintenance plan, spare parts are charged separately, plus travel expenses











#### **STRIP PLANER KNIFE 1505**

#### PROVEN CUTTING STEEL GRANAT

WIDTH	THICKNESS	
35 mm	3mm	Art. No.: 3304
35 mm	3mm	Art. No.: 3306
35 mm	3mm	Art. No.: 3320
35 mm	3mm	Art. No.: 3307
35 mm	3mm	Art. No.: 3308
35 mm	3mm	Art. No.: 3309
35 mm	3mm	Art. No.: 3377
	35 mm 35 mm 35 mm 35 mm 35 mm 35 mm	35 mm 3 mm

#### HSS STEEL (18 % TUNGSTEN\*) GRANAT RAPID

410 mm 35 mm 3 mm	Art. No.: 3313
510 mm 35 mm 3 mm	Art. No.: 3315
520 mm 35 mm 3 mm	Art. No.: 3321
610 mm 35 mm 3 mm	Art. No.: 3316
630 mm 35 mm 3 mm	Art. No.: 3317
640 mm 35 mm 3 mm	Art. No.: 3318
810 mm 35 mm 3 mm	Art. No.: 3554

#### TERSA REPLACEMENT KNIFES

LENGTH	VERSION STANDARD	VERSION HSS QUALITY*
410 mm	Art. No.:4094	Art. No.: 4121
510 mm	Art. No.:4095	Art. No.: 4122
520 mm	Art. No.:4097	Art. No.: 4123
610 mm	Art. No.:4119	Art. No.: 4125
630 mm	Art. No.:4096	Art. No.: 4126
640 mm	Art. No.:4098	Art. No.: 4127
810 mm	Art. No.:4099	Art. No.: 4128

#### SPIRAL CUTTER REPLACEMENT KNIFES

Complete set with screws, torque screwdriver and 2 bits. Quantities adapted to spiral cutter blocks of PANHANS machines.

96 pieces for type 334   20	Art. No.: 4641.4
132 pieces for type 335   20	Art. No.: 4641.5
162 pieces for type 336   20	Art. No.: 4641.6



# 436|100







SPACE REQUIREMENT

In addition to its compact and robust steel construction, the 436|100 thickness planer is characterised by the extremely smooth and quiet running of its dynamically balanced cutter block.

#### **TECHNICAL SPECIFICATIONS**

Planing v	width	630 mm	
Planing h	neight	3-300 mm	
Chip rem	ioval max.	8mm	
Thicknes	sing table length	1100 mm	
Blade sha	aft speed	5000 rpm	
Motor po	wer feed motor	0.55 kW / 0.8 HP 0.75 kW / 1.0 HP	
Suction r	nozzle	ø 160 mm can be used left, right	
Feed spe	ed	7+14 m/min.	
Net weig	ht	approx. 1050 k	
Compact	and ergonomic mach	ine dimensions	
Finely pla	aned machine table		
	IS solid steel cutter blo	ock ø 125 mm with 4 pcs.	

Tersa reversible knives

Pendulum-mounted feed rollers

Segmented rubber infeed and outfeed roller ø 90 mm for smooth and safe workpiece infeed

With segmented pressure bar

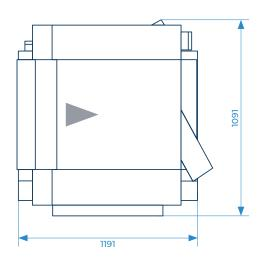
Electrical height adjustment of the thicknessing table, tilt-proof on 4 trapezoidal thread spindles

Positioning control 4.3" touchscreen

Automatic star-delta start-up

Mechanical motor brake

ART. NO.: 4373







#### **HIGHLIGHT**

#### THICKNESS PLANER FOR RELIABLE WORK

The maintenance-free bearing design with high-performance precision ball bearings guarantees long-lasting reliability.



#### **FUNCTIONS**

- A jerk-free transport of the wood is ensured by pendulum-mounted infeed and outfeed rollers as well as segmented pressure bars. This results in soft transitions during planing and no impact effect is exerted on the workpiece.
- 2 MODERNISED CONTROL
  The control unit is robust and easily accessible for simple operation and control. All relevant values are set via touchscreen.
- PUSH-SWITCH UNIT
  The push-switch unit controls start
  and stop processes as well as the mechanical motor brake.
- TRAPEZOIDAL SPINDLES
  The thicknessing table rests on four solid trapezoidal spindles for precise guidance and high loading.
- The powerful main motor with 7.5 kW even ensures chip removal up to 8 mm at 630 mm without compromise.
- The sound-insulated covering hood of the machine serves as a practical storage surface. Workpieces can be placed on it between machining steps.
- 7 THICKNESSING TABLE

  To create an air cushion effect between the workpiece and the table surface, the thicknessing table is finely planed. This facilitates the transport of the wood.
- 8 OPTION: TABLE EXTENSION

  Mounted on the machine table in the outfeed area with automatic height adjustment for particularly long workpieces.



### **EQUIPMENT DETAILS + OPTIONS:** 436|100

#### **CONTROL PANEL**

The touch display enables convenient operation. By touching the smooth monitor surface, program sequences and command entries can be controlled directly. Since there are no individual keys and thus no gaps, the control is largely insensitive to dust, dirt and moisture. Particular emphasis is placed on intuitive operation.




#### **SEGMENTED PRESSURE BAR**

The segmented pressure bar enable optimum contact pressure on the planing table. This is especially needed when simultaneously planing workpieces of different heights.



#### THICKNESSING TABLE WITH 4 TRAPEZOI-DAL SPINDLES

The thicknessing table is mounted on four solid trapezoidal threaded spindles with two additional lateral guides to prevent tipping. It is guided in parallel and designed for high loads. The absolute precision achieves an optimal planing result.



#### OPTION:

#### **TABLE GLIDE ROLLER**

Optional equipment of the 436|100 are two table glide rollers with steel infeed and rubber outfeed rollers as well as fine adjustment on the thicknessing table via hand wheel for processing moist and resinous woods. Recommended for construction companies, carpentries and sawmills.

ART. NO.: 4482



#### **TERSA CUTTER BLOCK**

With four reversible knives for low-noise work and quick knife change as well as exact automatic knife setting.




#### OPTION:

### STEEL INFEED ROLLER AND SEGMENTED INFEED ROLLER

Steel feed roller instead of standard rubber feed roller recommended for damp or rough sawn wood. Segmented infeed roller for thickness compensation of approx. 3 mm, when planing several wooden strips next to each other.

ART. NO.:

4480 STEEL INFEED ROLLER
4461 SEGMENTED INFEED ROLLER



#### OPTION:

#### THICKNESSING TABLE EXTENSION

Thicknessing table extension 630 mm wide with automatic height adjustment against tilting of the workpieces; mountable at the infeed and outfeed.

ART. NO.:

4739 (400 mm long)

4339 (1000 mm long)

4740 (2000 mm long)




#### NEW OPTION:

#### SECOND OUTFEED ROLLER

Two segmented rubber outfeed rollers are used for better outfeed to avoid premature tilting of the workpiece and for a smooth and safe workpiece outfeed. An additional advantage is that the second roller prevents plane knocks.

ART. NO.:4649





### **OPTIONS + ERWEITERUNGEN:** 436|100

#### **ACCESSORIES** CUTTER BLOCKS AND PLANING KNIVES



4370 1

#### ALL-STEEL CUTTER BLOCK

With 4 strip planer knives and adjusters



#### **ALL-STEEL SPIRAL CUTTER BLOCK**

With 6 pieces of spiral-shaped knife rows, per knife row 27 pieces reversable and exchangeable carbide knives with 4 cutting edges, 10 pieces of spare screws M6 x 15 mm with Torx key and 10 pieces of carbide spare knives 15 x 15 x 2.5 mm (30°), usable instead of the standard cutter block, improved cutting quality due to pulling cut, longer service life, enormous noise reduction



4647

#### **CLEANING KIT FOR SPIRAL CUTTER BLOCKS**

Case with 1 litre resin dissolving concentrate, 1 cleaning brush each of steel and brass, 10 reversible carbide inserts (15 x 15 x 2.5 mm), incl. 5 screws (Torx M6 x 15 mm), 1 torque spanner + 2 bit inserts for assembly

#### **ACCESSORIES** TABLE SYSTEMS



4341

### STEEL OUTFEED ROLLER WITH RUBBER INFEED ROLLER

Incl. 2 pcs. table glide rollers with fine adjustment in the thicknessing table



#### **SECOND RUBBER OUTFEED ROLLER**

ART. NO. 4649



#### STEEL INFEED ROLLER

Spiral toothed instead of rubber infeed roller, with 2 table glide rollers



#### SEGMENTED STEEL INFEED ROLLER

Pendulum-mounted for simultaneous planing of strips with max. thickness tolerance of 3.0 mm with 2 table glide rollers



#### THICKNESSING TABLE EXTENSION

1000 mm length, 630 mm width, with automatic height adjustment



#### THICKNESSING TABLE EXTENSION

2000 mm length, 630 mm width, with automatic height adjustment



4740

#### FEED MOTOR FREQUENCY CONTROLLED

Stepless 3 – 24 m/min, instead of 7 + 14 m/min



#### **TABLE EXTENSION 400 MM**

Mounted on the machine table in the outfeed

#### **ACCESSORIES PLASTIC PROCESSING**



4374

#### ADJUSTABLE PRESSURE BAR

Adjustable pressure bar in the machine infeed



4471.1

#### **ALL-STEEL CUTTER BLOCK**

With 4-piece carbide Tersa reversible knifes for plastic processing max. chip removal 2 mm

#### **ACCESSORIES SFRVICES**



#### INSTRUCTION BY FACTORY TECHNICIAN

Or training at the Sigmaringen factory for the machine ordered, plus travel expenses if the instruction takes place at the customer's site



4175

#### **MAINTENANCE AND INSPECTION**

Annual maintenance and inspection on site according to maintenance plan, spare parts are charged separately, plus travel expenses



#### **WARRANTY PLUS+12**

12 months extended warranty (following the legal warranty period of 12 months), not on wear parts – warranty 1 year on parts





Suva safety guards reliably protect against accidents at work and are also a real aid to work. Thanks to Suva safety guards, accidents at work on woodworking machines have demonstrably been massively reduced in recent years.

Suva safety guards are compliant. Well-known European machine manufacturers use them as standard

on their machines. Suva safety guards can also be retrofitted to used machines without any problems. Suva offers suitable solutions.

The Suvamatic is an indispensable aid when dressing and joining workpieces on the planer.

#### **ADVANTAGES**

#### ■ Safe covering of the cutter block

The entire planing area is secured with one single guard. It can be folded down via a hinge lock system.

#### ■ Practical workpiece infeed

The cutter block cover is fitted with a pressure shoe and a reversible infeed beak on the side of the jointing fence.

#### ■ Contact pressure as a working aid

During joining, the cutter cover generates a contact pressure against the joining fence. After joining, it automatically returns to the protective position.

#### Automatic lifting and lowering During dressing, the guard is au

During dressing, the guard is automatically raised by the inlet beak. It then lowers back into the protective position.

#### ■ Can be fixed for series production

For series production, the guard can be fixed at workpiece height.

#### ■ Passt an alle Maschinen

The planer guard can be mounted on all surface planing machines.



#### SUVAMATIC TWO-PART GUARD

#### FOR SURFACE PLANERS

The Suvamatic guard is an indispensable aid for planing and jointing workpieces on the planer.

- Safe covering of the cutter block
- Practical workpiece infeed
- Contact pressure as a working aid
- Automatic lifting and lowering
- Can be fixed for series work
- Fits all machines

SUVAMATIC two-part guard, working length (l) > 340 mm - 515 mm

Art. No.: 3419

SUVAMATIC two-part guard, working length (I) > 340 mm-655 mm

SUVAMATIC two-part guard, effective length (l) > 340 mm - 755 mm





# **546**|100









**VOLTAGE** 400 V / 50 Hz

**SPACE REQUIREMENT** approx. 2700 x 1700 mm

Our 546|100 combined planer is unique in the market. The advantage is that it does not have to be converted to be used as a surface planer and jointer or thicknesser.

#### **TECHNICAL SPECIFICATIONS**

Planing width	630 mm
Planing height	3-250 mm
Table length: Surface planer Thicknesser	2555 mm 1100 + 400 mm
Machine height	912 mm
Chip removal: Surface planer Thicknesser	max. 5 mm max. 8 mm
Blade shaft speed	5000 rpm
Feed motor power	0.55 kW / 0.8 HP 0.75 kW / 1.0 HP
Feed rate	7+14 m/min
Suction nozzle	2x ø 160 mm
Net weight	approx. 1450 kg
Ergonomic machine dimensions	

#### SURFACE PLANER:

Tersa reversible knives

Finely planed machine tables

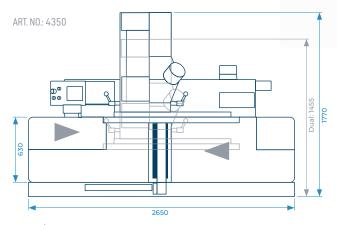
■ Electric motor. Adjustment of the feed table via push-button


PANHANS solid steel cutterhead ø 125 mm with 4 pcs

- Dressing fence inclinable up to 45° mounted in smoothrunning steel guides
- Dressing fence with swivelling auxiliary fence 1545
- Bridge guard TXF 1570 with fold-down cover

#### THICKNESSER:

- Pendulum-mounted feed rollers
- Segmented rubber infeed and 2 rubber outfeed rollers with Ø 75 mm for smooth and safe workpiece infeed
- Segmented pressure bar and thicknessing table without table glide rollers
- Electrical height adjustment of the thicknessing table
- Positioning control with 4.3" touchscreen





#### **HIGHLIGHT**

#### PLANING AND THICKNESSING WITHOUT TIME-CONSUMING CONVERSION

Our 546|100 offers you the absolute advantage of planing and thicknessing without having to fold down the table structure. This makes this combined planer unique on the market.



#### **FUNCTIONS**

- On the 2555 mm long machine table with finely planed surface features of the proven PANHANS surface planers are available
- THICKNESSER
  The thickness planer function can be put into operation without any conversion work. This enables the machine to work ergonomically.
- Our planers offer you an optimal planing result thanks to various optional cutter blocks.
- PLANING FENCE
  The fence can be quickly and easily adjusted to different angles (0° 45°).
  The integrated auxiliary fence, which can also be swivelled, provides a secure hand support for narrow workpieces for narrow workpieces.
- 5 SUCTION PORTS
  Two suction ports ensure optimum suction during planing as well as thicknessing.
- 6 OPTION: SUVAMATIC PLANER GUARD
  Safety is of paramount importance
  here. Areas of the cutter block that are
  not in use are covered by easily adjustable guards.
- 7 OPTION: ADJUSTABLE OUTFEED TABLE
  For re-sharpenable planing knives,
  the planing table can be adjusted via
  handwheel to the cutter flying circle.
- 8 SI-TEC ACCESSORIES

  Push block for safe dressing of short
  workpieces. You can order these conveniently at any time from our online shop:


  www.hokubema.com



### **EQUIPMENT DETAILS + OPTIONS:** 546 100

#### THICKNESSING TABLE

The thicknessing table of our combined variant is mounted on four solid trapezoidal threaded spindles with two additional lateral guides to prevent tipping. It is guided in parallel and designed for high loads. The absolute precision achieves an optimal planing result.



#### **CONTROL PANEL THICKNESSER**

The touch display enables comfortable operation. By touching the smooth monitor surface, program sequences and command entries can be controlled directly. As there are no individual keys and thus no gaps, the control is largely insensitive to dust, dirt and moisture. Particular importance is attached to intuitive operation.



#### CONTROL PANEL PLANER AND JOINTER

On the worktable, functions of the proven PANHANS surface planers and jointers are available. These are controlled via the control panel on the machine body. The adjustment of the infeed table is carried out by electric motor via pushbuttons with digital indicator.



#### QUICK ADJUSTMENT: SURFACE PLANING

For a full-surface support when planing larger than 315 mm up to 630 mm in width, the table element is inserted in the surface planer and jointer table.



#### **QUICK ADJUSTMENT: THICKNESSING**

In thicknessing mode, the table element of the planer and jointer table is in the lower position and thus serves as an infeed extension of the thicknessing table.



#### **PLANING FENCE**

The continuously tiltable fence can be quickly and easily adjusted to angles between 0° – 45°. The set angle is displayed on an easy-to-read scale. The integrated auxiliary fence, which can also be tilted, serves as a secure hand support for narrow workpieces.



#### OPTION:

#### **SWITCHABLE OUTFEED**

With the aid of the two driven rollers on the thicknessing table, the switchable outfeed transport conveys short parts from 320 mm length out of the machine.

ART. NO.:4343



#### OPTION:

#### **INFINITELY VARAIABLE FEED RATE**

Feed motor frequency controlled and infinitely variable from 3 – 24 m/min, instead of 7 + 14 m/min.

ART. NO.:4645





### **OPTIONS + EXTENSIONS:** 546 | 100

#### **ACCESSORIES** CUTTER BLOCKS AND PLANING KNIVES



#### **CLEANING KIT FOR SPIRAL CUTTER BLOCKS**

Case with 1 litre resin dissolving concentrate, 1 cleaning brush each of steel and brass, 10 reversible carbide inserts (15 x 15 x 2.5 mm), incl. 5 screws (Torx M6 x 15 mm), 1 torque spanner and 2 bit inserts for assembly



#### **ALL-STEEL SPIRAL CUTTER BLOCK**

1 ART.N 4472 With 6 pieces of spiral-shaped knife rows, per knife row 27 pieces rotatable and reversable carbide knives with 4 cutting edges, 10 pieces of spare screws M6 x 15 mm with Torx key and 10 pieces of carbide spare knives 15 x 15 x 2.5 mm (30°), usable instead of the standard cutter block, improved cutting quality due to pulling cut, longer service life, enormous noise reduction



4735.1

#### **ALL-STEEL CUTTER BLOCK**

With 4 strip planer knives and adjusters

#### **ACCESSORIES** TABLE SYSTEMS



#### **SWITCHABLE OUTFEED 400 MM FOR SHORT PARTS**

Instead of the 400 mm long standard table extension, with 2 driven rollers at the thicknessing table for parts from approx. 320 mm length onwards



#### SEGMENTED STEEL INFEED ROLLER

Pendulum-mounted for simultaneous planing of mouldings with max. thickness tolerance of 3.0 mm, with 2 table glide rollers



#### ADJUSTABLE OUTFEED TABLE

At central point for re-sharpenable planing knives to adjust the delivery table (planing) to the cutter flying circle; recommended when using the traditional 4-knives cutter block or when Tersa knives are to be re-sharpened



4645

#### FEED MOTOR FREQUENCY CONTROLLED

Infinitely variable from 3 – 24m/min, instead of 7 + 14m/min



ART NO

#### STEEL INFEED ROLLER

Spiral toothed instead of rubber infeed roller, with 2 table glide rollers



#### THICKNESSING TABLE EXTENSION

1000 mm length, 630 mm width, with automatic height adjustment

#### **ACCESSORIES PLANER GUARDS**



#### SUVAMATIC PLANER GUARD

With 2-part hinged cover and spring-loaded contact pressure instead of bridge guard TXF 1570



#### TX MATIC PLANER GUARD

With 2-part hinged cover and spring-loaded contact pressure with rollers, instead of bridge guard TXF 1570

#### **ACCESSORIES SFRVICES**



#### **INSTRUCTION BY FACTORY TECHNICIAN**

Or training at the Sigmaringen factory for the machine ordered, plus travel expenses if the instruction takes place at the customer's site



#### MAINTENANCE AND INSPECTION

Annual maintenance and inspection on site according to maintenance plan, spare parts are charged separately, plus travel expenses



#### **WARRANTY PLUS+12**

12 months extended warranty (following the legal warranty period of 12 months), not on wear parts – warranty 1 year on parts



#### **ELECTRONIC KEY SYSTEM FOR MACHINE ACCESS**

The electronic key system is a simple and cost-effective solution for reliable and secure machine access control, which was previously realised with a key switch or password. There are 3 variants, offering the right system for every application. 5 tags (RFID keys) are supplied with each unit of the TM (1 x red and 4 x blue).



Panel	mounting or surface-mounted housing (aluminium)	
Dimensions	72 x 48 x 82.5 mm (W x H x D)	
Panel cut-out	67 x 46 mm (W x H)	
Installation depth	75.5 mm	
	(without connector plug)	
Dimensions of surface- mounted housing	107 x 56 x 110 mm (W x H x D)	



#### TM-100 5 AUTHORISATION LEVELS

- TM-100 tags optionally pre-configured with authorisation
- 1 digital output (PNP, active high) for administrator access (e.g. as a key switch alternative)
- 4 digital outputs (PNP, active high) for additional machine functions



#### TM-300 UNLIMITED NUMBER OF TAGS

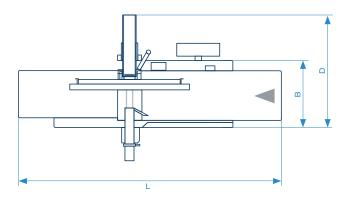
- Unlimited number of tags (TM 100 tags can also be taught)
- Database and network connection via Modbus/TCP
- 1 digital output (PNP, active high) for administrator access (e.g. as key switch alternative)
- 4 digital outputs (PNP, active high) for other machine functions (available as an option)
- Modbus/TCP for parameterisation and connection to the network
- Additional serial RS232 interface for error analysis
- Panel-mounted housing (optional surface-mounted housing)



## COMBINATIONS

### SURFACE PLANER 334|20, 335|20, 336|20

<b>TECHNICA</b>	L SPECIFICATION	NS 334 20	335 20	336 20
Planing widt	n	410 mm	510 mm	630 mm
Infeed table I	ength			1620 mm
Outfeed table	elength			1170 mm
Total table le	ngth			2850 mm
Total depth		1320 mm	1420 mm	1540 mm
Depth machi	ne body	635 mm	735 mm	855 mm
Height			900	0/860 mm
Cutter block	speed			5000 rpm
Motor Power			5.5 k	W / 7.5 HP
Suction nozz	е			ø 160 mm
Chip remova			u	p to 8mm
Colour		RA	L 7035 ligh RAL 5000 v	9 9
Net weight		approx. 870 kg	approx. 1050 kg	approx. 1400 kg



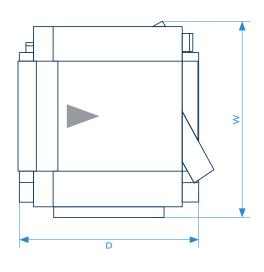
**SPACE REQUIREMENT IN MM**Depth of machine body (B) x depth total (D) x width (L)

	334 20	335 20	336 20
В	635	735	855
D	1320	1420	1540
L	2850	2850	2850

### THICKNESSER 436|100

#### **TECHNICAL SPECIFICATIONS**

Planing width	630 mm
Planing height	3-300 mm
Chip removal max.	8mm
Thicknessing table length	1100 mm
Blade shaft speed	5000 rpm
Motor Power	7.5 kW / 10 HP
Motor power feed motor	0.55 kW / 0.8 HP 0.75 kW / 1.0 HP
Suction nozzle	ø 160 mm can be used left, right
Feed rate	7+14 m/min.
Net weight	approx. 1050 kg



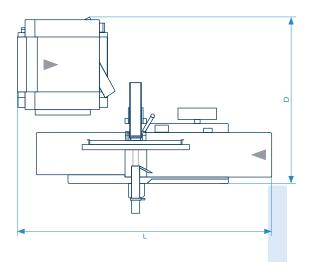
### **SPACE REQUIREMENT IN MM** Depth (D) x width (W)

D	119
W	109

### PLANERS-THICKNESSER DUO 334|20, 335|20, 336|20 + 436|100

#### **TECHNICAL SPECIFICATIONS**

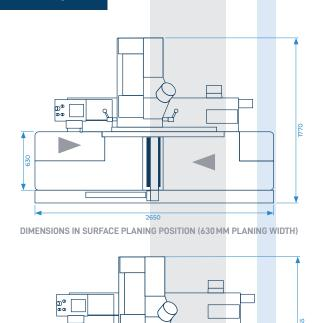
334 20 + 436 100 Depth (D)	1850 mm
335 20 + 436 100 Depth (D)	1950 mm
336 20 + 436 100 Depth (D)	2070 mm
Total length all models (L)	2990 mm



### COMBINED PLANER AND THICKNESSER 546|100

#### **TECHNICAL SPECIFICATIONS**

	THICKNESS PLANING	SURFACE PLANING	DUAL SETTING
Planing width	630 mm	630 mm	315 mm
Planing height	3 – 250 mm		
Chip removal max.	8mm	5mm	
Table length	1100 + 400 mm	2555 mm	
Total space requirement		2650 x 1770 mm	2650 x 1455 mm
Height	912 mm	912 mm	912 mm
Cutter block speed			5000 rpm
Motor Power			7.5 kW / 10 HP
Feed motor power	0.55 kW/0.8 HP 0.75 kW/1.0 HP		
Suction nozzle			2 x ø 160 mm
Colour	RAL 7035 Light grey and RAL 5000 violet blue		
Net weight			approx. 1450 kg



DIMENSIONS IN DUAL POSITION (315 MM PLANING WIDTH)





### MACHINES AND ACCESSORIES TO TRY OUT, EXPERIENCE, FALL IN LOVE ...

Our showroom in Sigmaringen in southern Germany is a year-round product presentation and is used for trying out machines and our SI-TEC safety products. Test\* our professional woodworking and plastics processing machines before you buy. We will also be happy to advise you personally on site.

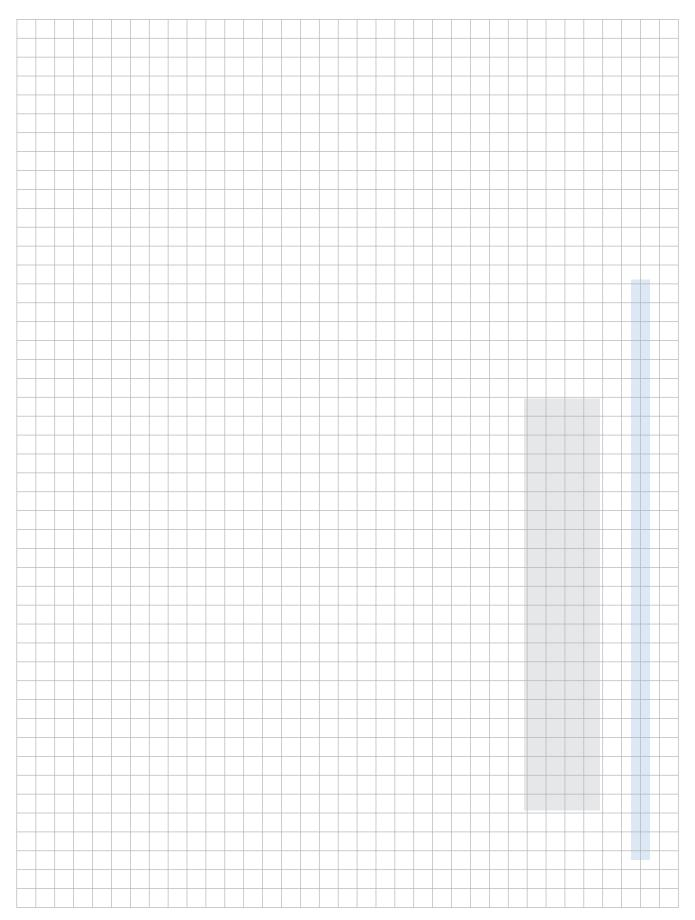
\*Please note that for safety reasons the exhibits may only be used by the visitor with his own material and tools during the machine test.

#### **WE OFFER YOU:**

- Machine demonstration by experts
- Qualified advice from specialist personnel
- Professional instruction for your personal protection
- **Explanation of functions and accessories**
- Trying out all products



# NOTES





## PRODUCT OVERVIEW

### **SLIDING TABLE SAWS**



















# PLANERS AND THICKNESSERS



### **BANDSAWS**

400 - 900



436|100



800 R-900 R

**3V** 





### **DRILLING MACHINES**

116|10



#### SI TEC SICHERHEITSTECHNIK

#### \_ . . . . .

- Push stick
- Push handlePush block
- APA bandsaw guide
- Bandsaw table insert
- Rubber cork bandages

You can find safety technology products in our online shop:

#### www.hokubema.com

- Safety rulers and moulding board in set
- Magnetic planer knife quick setters
- and much more ...



### SERVICE CONCEPT

#### **QUALITY IN EVERY RESPECT**

Deeply rooted in our company philosophy is the honest attitude towards customers and business partners, which at the same time forms the basis for a trusting cooperation. In the production of our machines, we always strive to keep the consumption of resources and energy as low as possible and thus make a meaningful contribution to environmental protection. In addition, we are constantly developing our wood processing machines to keep efficiency high and energy consumption low.

In order to guarantee the longevity of a PANHANS machine as well as customer satisfaction, we offer comprehensive service and a wide range of additional services before the purchase and after the investment. Among other things, our service philosophy includes detailed advice and, if required, a machine demonstration in our showroom. In the

showroom, you receive professional instruction, an explanation of the functions and can test all products extensively.

After the purchase, our versatile online shop and our extensive website provide a free service. Tools, accessories and consumables can be ordered easily in the online shop and our website serves as an information platform. Which maintenance and servicing work is required for which machines?

The table on www.panhans.de gives you an overview and helps to optimise the performance of your PANHANS machines.

PANHANS woodworking machines are sustainably designed and solidly built in Germany.



#### **CUSTOMER SATISFACTION**

High-quality machines combined with extensive service for long-lasting reliability.



#### **ENVIRONMENTAL AWARENESS**

Innovative machine development for high efficiency despite low energy consumption.



 $\oplus$ 

#### **ADVICE**

Qualified and dedicated advice from expert staff from purchase to beyond the scope.





#### **SERVICES**

Extensive and versatile range of services tailored to the needs of the customer.



# HOKUBEMA Maschinenbau GmbH













Scan QR code and go directly to the planers and thicknessers





PANHANS IS A BRAND OF **HO|KU|BE|MA Maschinenbau GmbH** 

- Graf-Stauffenberg-Kaserne Sigmaringen Binger Straße 28 | Halle 120
   72488 Sigmaringen | Germany
- Phone: +49 (0)7571 755-0 Fax: +49 (0)7571 755-222
- ☑ info@hokubema-panhans.de
- www.panhans.de
- www.hokubema.com



**MADE IN GERMANY** 







