

What You Will Need:


- A4 Coloured Card Your Choice
- Crayons
- Colouring Pencils
- Pens
- Scissors
- Glue
- Anything you want to decorate the card with glitter, feathers, stickers etc

Step By Step Guide:

- 1. Start by getting your stationery together collect everything together you want to use
- 2. Print out (with a parent supervision) whatever template you choose from below
- 3. You can design all 3 cards if you like!
- 4. Get creative and design your card however you want
- 5. Make sure to have fun!

Remember to follow us on Instagram @jaquesoflondon for regular updates!





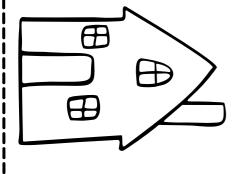


FOR ALL YOU DO


THAMKS A BUNCH

Made by:





MOOM AND BACK





Made by: