



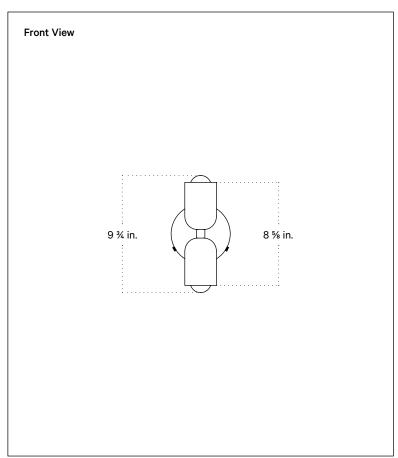
Brass Up Down Sconce

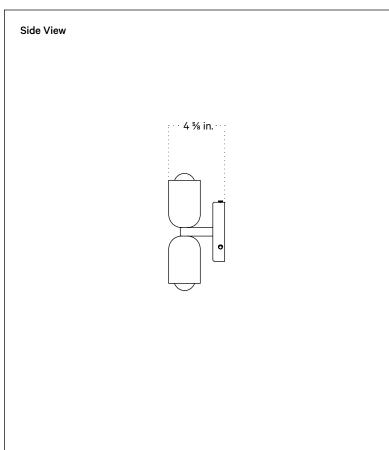
Technical Specifications

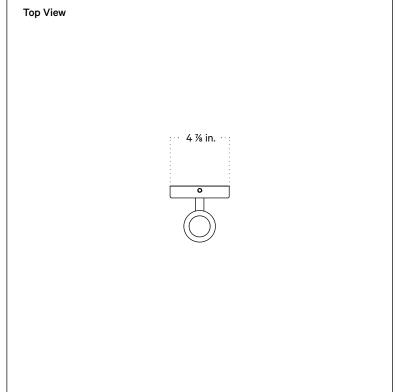
Materials	Brass
Product weight	1.5 lbs
Lead time	4 weeks
Bulbs included (2)	E12 / 110 V / 3.0 W / 180 lm / 2700 K
Dimmer	TRIAC
Max wattage	20 W
Certifications	UL listed, damp-rated
















Brass Up Down Sconce, Left Switch

Technical Specifications

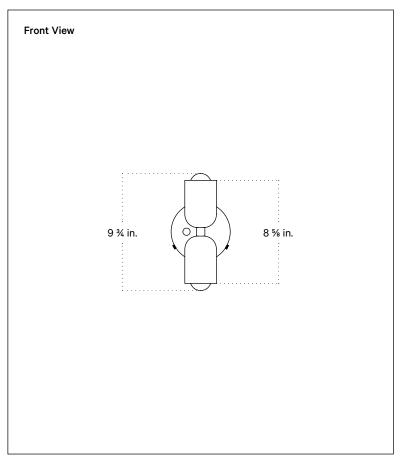
Materials	Brass
Product weight	1.5 lbs
Lead time	4 weeks
Bulbs included (2)	E12 / 110 V / 3.0 W / 180 lm / 2700 K
Dimmer	Integrated dimmer switch
Max wattage	20 W
Certifications	UL listed, damp-rated

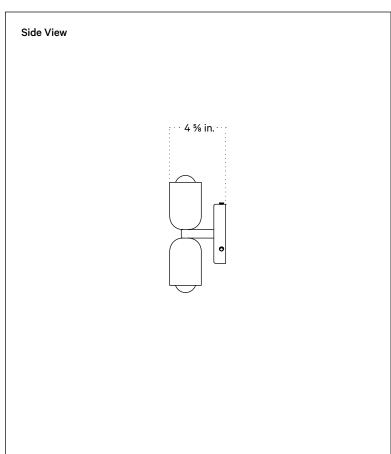


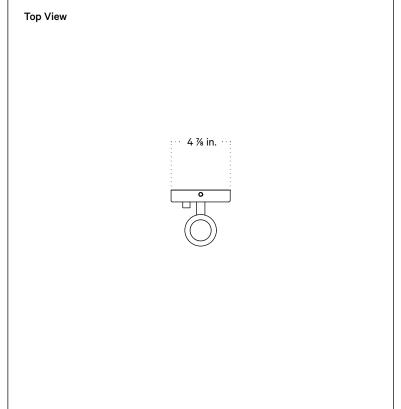


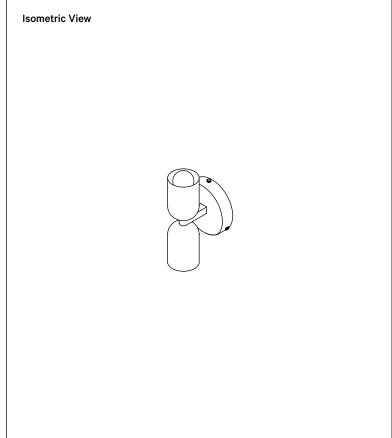
Notes

This fixture can be specified with a rotary dimmer switch installed on its base.
The dimmer switch can be located on either the left or right side of the shades.











Brass Up Down Sconce, Right Switch

Technical Specifications

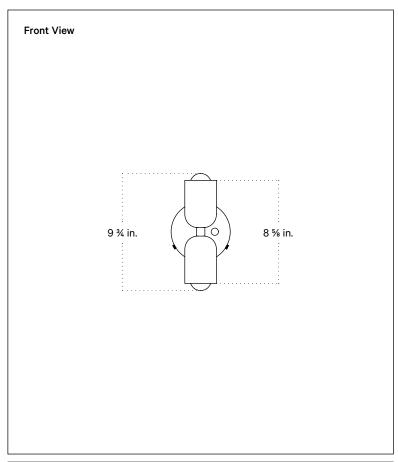
Materials	Brass
Product weight	1.5 lbs
Lead time	4 weeks
Bulbs included (2)	E12 / 110 V / 3.0 W / 180 lm / 2700 K
Dimmer	Integrated dimmer switch
Max wattage	20 W
Certifications	UL listed, damp-rated

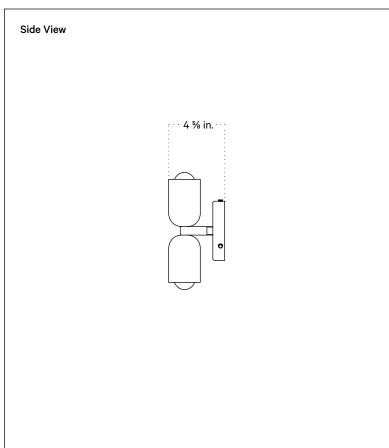


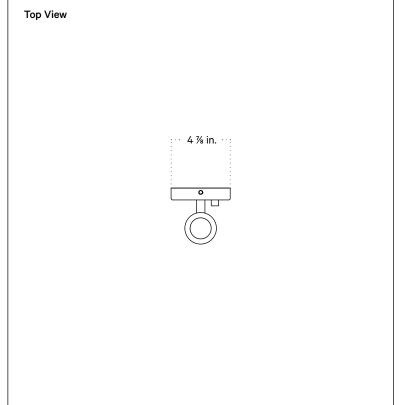


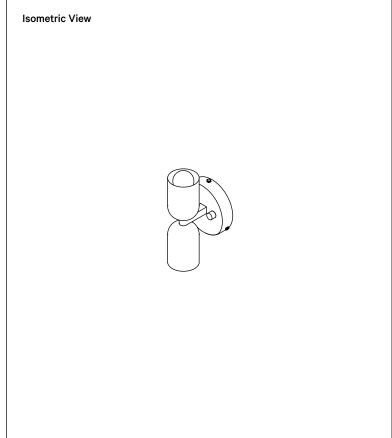
Notes

1. This fixture can be specified with a rotary dimmer switch installed on its base. The dimmer switch can be located on either the left or right side of the shades.











Brass Up Down Sconce, Plug-in

Technical Specifications

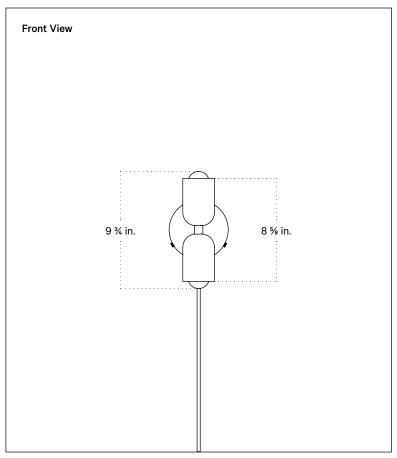
Materials	Steel
Product weight	2 lbs
Lead time	4 weeks
Bulbs included (2)	E12 / 110 V / 3.0 W / 180 lm / 2700 K
Dimmer	Optional in-line dimmer switch
Cord length	16 ft
Max wattage	20 W
Certifications	UL listed, damp-rated

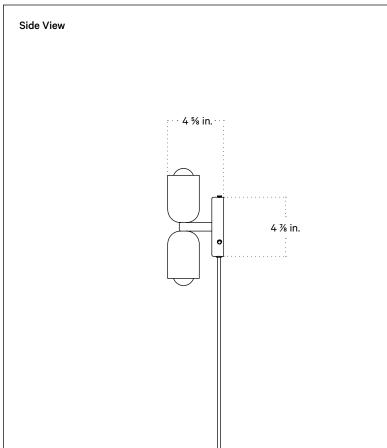


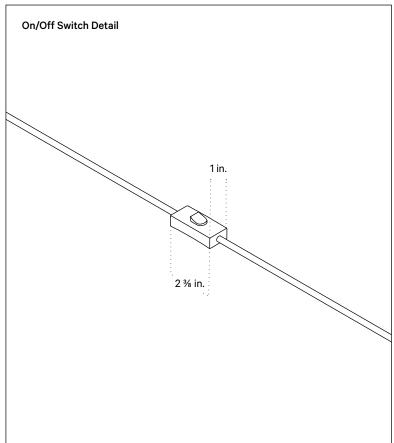


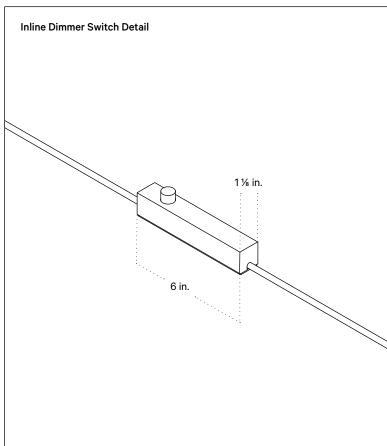
Notes

- This fixture can be ordered with an on/off switch or an inline dimmer; see additional details below.
- 2. Fixtures ordered in brass finishes with an on/off switch come with a 16-foot chocolate brown fabric cord. The on/off switch is located 8 feet from the plug.
- Fixtures ordered in brass finishes with an inline dimmer have a 16-foot chocolate brown fabric cord. The dimmer switch is our black painted metal finish and is located 8 feet from the plug.
- 4. Custom cord color can be specified for an additional cost; please inquire.











Brass Up Down Sconce, Plug-in Left Switch

Technical Specifications

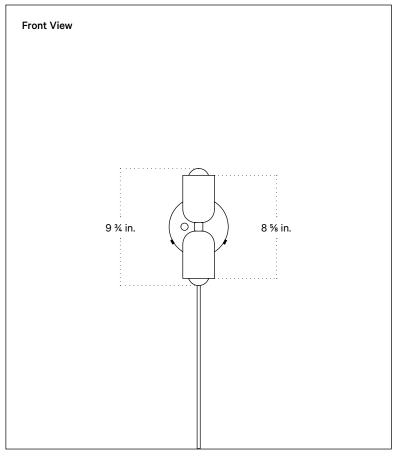
Materials	Brass
Product weight	2 lbs
Lead time	4 weeks
Bulbs included (2)	E12 / 110 V / 3.0 W / 180 lm / 2700 K
Dimmer	Integrated dimmer switch
Cord length	10 ft
Max wattage	20 W
Certifications	UL listed, damp-rated

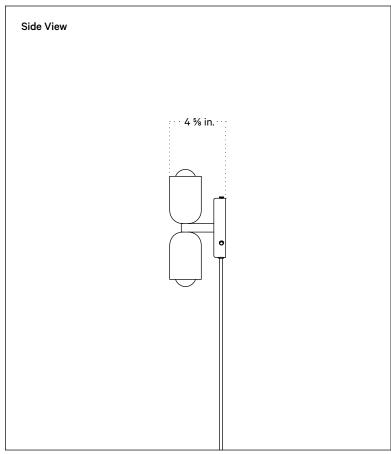


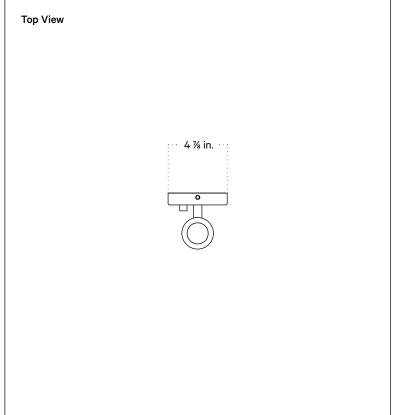


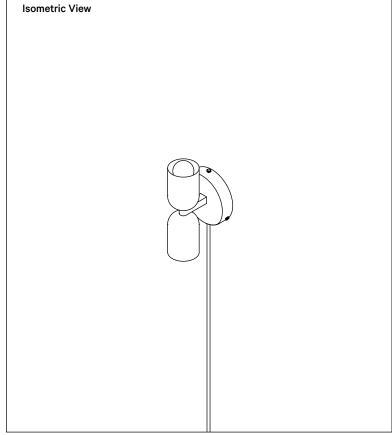
Notes

- This fixture can be ordered with an on/off switch or an inline dimmer; see additional details below.
- 2. This fixture comes with a 10 foot chocolate brown fabric cord.
- 3. Custom cord color can be specified for an additional cost; please inquire.
- 4. This fixture can be specified with a rotary dimmer switch installed on its base. The dimmer switch can be located on either the left or right side of the shades.











Brass Up Down Sconce, Plug-in Right Switch

Technical Specifications

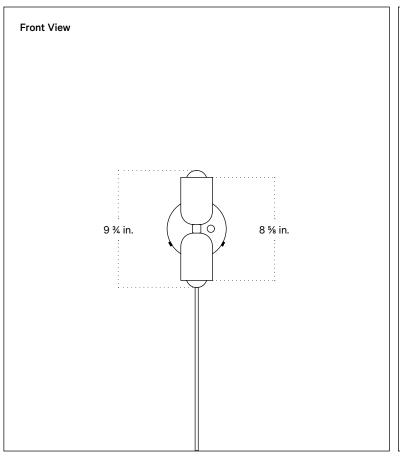
Materials	Brass
Product weight	2 lbs
Lead time	4 weeks
Bulbs included (2)	E12 / 110 V / 3.0 W / 180 lm / 2700 K
Dimmer	Integrated dimmer switch
Cord length	10 ft
Max wattage	20 W
Certifications	UL listed, damp-rated

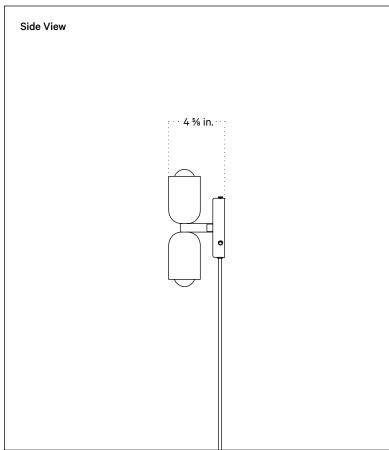


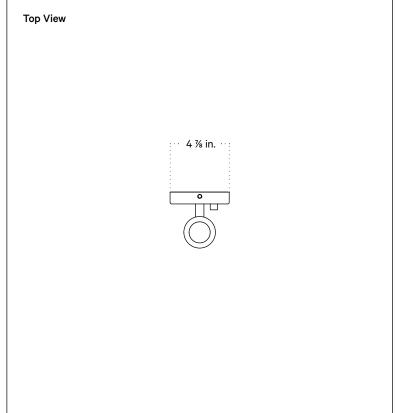


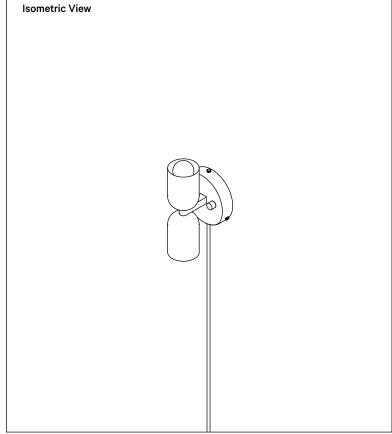
Notes

- This fixture can be ordered with an on/off switch or an inline dimmer; see additional details below.
- 2. This fixture comes with a 10 foot chocolate brown fabric cord.
- 3. Custom cord color can be specified for an additional cost; please inquire.
- 4. This fixture can be specified with a rotary dimmer switch installed on its base. The dimmer switch can be located on either the left or right side of the shades.









Brass, glass, and ceramic samples made or finished by hand may exhibit variability. Available for purchase at <u>incommonwith.com/finishes</u>.

Brass







Blackened Brass



Brass Patina Brass

Pewter