

Quilton sofa | New modules

Designed by London-based design studio, Doshi Levien, Quilton is a multi-functional sofa with the flexibility of a modular system. Aptly described by the two designers as a 'quilted landscape sofa system', Quilton combines Nipa Doshi's inherent visual understanding and Jonathan Levien's industrial precision to create a central platform for living, working, socialising and relaxing. The collection has now been extended with a 2-seater model, corner modules and free standing modules in different sizes to offer even greater flexibility and possibilities for users to design their own customised sofa.






Quilton Sofa Design by Doshi Levien

Doshi Levien is a London based design studio founded in 2000 by Nipa Doshi and Jonathan Levien. Nipa grew up in India and studied at the National Institute of Design, while Jonathan, who is from Scotland, trained in fine cabinet making followed by industrial design. Together they create design that is both technically advanced and imbued with cultural resonance.



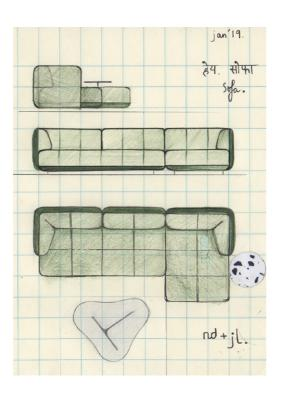
Both designers each bring their individual skills to the projects they work on: Doshi being primarily concerned with visual culture and the materiality of things, while Levien is more focused on industrial precision and technique. They have worked on projects in the fields of furniture, fashion, homewares, technology and lighting. For HAY, they have created Uchiwa Lounge Chair, Dapper Lounge Chair and Quilton Sofa.

The two designers described their multi-functional sofa as a 'quilted landscape sofa system'.





The designer duo have a tactile design process, using colour and sculpting to create their products.



The wide assortment of different modules enables users to create personalised expressions.



Doshi Levien's design studio in London, where Quilton's soft sculpted forms and voluminous size take centre stage.







New modules

Connectable modules



100 | Quilton Corner



602 | Quilton Wide End w/o armrest left end



601 | Quilton Wide End w/o armrest right end



502 | Quilton Narrow End w/o armrest left end



501 | Quilton Narrow End w/o armrest right end

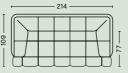
Free standing modules



303FS | Quilton Wide

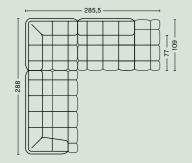


203FS | Quilton Narrow

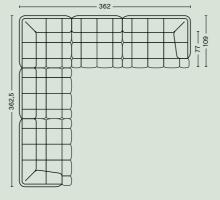


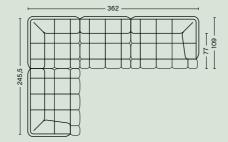
2 seater

New combinations



285,5







Corner Combination 24 left

Corner Combination 24 right

Corner Combination 25

Corner Combination 26

Combination 27

Please use link below to download other sales material of the Quilton Collection, including packshots and lifestyle photos.

DIGITAL LIBRARY

Please use link below for order placement and further information.

HAYB2B.COM



QUILTON

PRODUCT FACT SHEET





QUILTON

DESIGN BY DOSHI LEVIEN, 2021

Described by the designers as a 'quilted landscape sofa system', Quilton serves as a central platform for living, working, socializing and relaxing. Offering a wide assortment of different modules, Doshi Levien's multi-functional sofa provides the flexibility of a modular system with generous dimensions and sculpted forms. Its numerous upholstery choices include mono, duo, or with a black contrasting platform, with the finely-detailed quilted upholstery encapsulating the softness and volume of the foam and wadding seats and creating exceptional comfort. Quilton takes sofa design to a new level of versatility that makes it suitable for a wide range of domestic and public spaces.

HIGHLIGHTS

- · Quilton is a multi-functional sofa designed by Doshi Levien with the flexibility of a modular system.
- ·The quilted upholstery encapsulates the softness and volume of the foam and wadding seats, offering a high level of comfort.
- ·The modules can be customised into individual sofa combinations.
- \cdot Available in a wide variety of fabric and leather options with or without a contrast base.
- · Also available in selected duo combinations.
- ·FSC™ certified.
- ·Suitable for a wide variety of private and public environments.
- · Qualified for contract use.

MATERIALS

FRAME	FRONT, BACK & BASE	CONTRAST BASE	LEGS
FSC-certified wood construction	Full upholstered wadded PU	Upholstered with black	Ø80 mm black stained solid
with a spring system and non-	foam with fabric or leather.	Article 013-Flume from	beech incl. felt pads.
woven fabric bottom.		Maharam.	

OPTIONS

CMHR foam (fire retardant). Quilton cushion.

CONSTRUCTION

Blindframe construction in FSC-certified plywood, chipboard and spruce wood with polyurethane foam and wadding. Incl. Nozag springs. Fully upholstered with Fibertex bottom. Legs turned in solid beech wood with felt pads. The modules are premounted with hooks and receivers in steel for connecting and black removable nylon handles for easier carriage.

COUNTRY OF ORIGIN

Poland

FABRIC & LEATHER UPHOLSTERY

Please see our Fabric Overview for approved standard fabrics.

The stitching details also continue down the back and the armrest of the leather variants.

LINK TO OVERVIEW

BACK & BASE

ATLAS 411

ATLAS 681

REMIX 123

ATLAS 411

CANVAS 446

REMIX 252

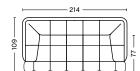
CANVAS 576

FABRIC & LEATHER COMBINATIONS

FRONT	BACK & BASE	FRONT
LINARA 415	MODE 026	RAAS 952
STEELCUT TRIO	REMIX 143	RAAS 662
VIDAR 1062	ATLAS 981	MODE 002
RAAS 942	STEELCUT TRIO	MODE 014
REMIX 356	HALLINGDAL 370	HALLINGDAL 407
VIDAR 0123	ATLAS 111	FIORD 442
ATLAS 881	FLAMIBER* DARK BLUE J4	HALLINGDAL 596
HALLINGDAL 773	REMIX 773	
FIORD 721	REMIX 823	

^{*}Not available in UK

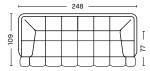
DIMENSIONS FREE STANDING



2 SEATER WIDTH 214 CM | 84.25" DEPTH 109 CM | 43" HEIGHT 72 CM | 28.25" SEAT HEIGHT 41 CM | 16.25" SEAT DEPTH 77 CM | 30.25"



203FS | NARROW WIDTH 111 CM | 43.75" DEPTH 109 CM | 43" HEIGHT 72 CM | 28.25" SEAT HEIGHT 41 CM | 16.25" SEAT DEPTH 77 CM | 30.25"



3 SEATER WIDTH 248 CM | 97.75" DEPTH 109 CM | 43" HEIGHT 72 CM | 28.25" SEAT HEIGHT 41 CM | 16.25" SEAT DEPTH 77 CM | 30.25"



303FS | WIDE WIDTH 145 CM | 57" DEPTH 109 CM | 43" HEIGHT 72 CM | 28.25" SEAT HEIGHT 41 CM | 16.25" SEAT DEPTH 77 CM | 30.25"



OTTOMAN 05 WIDTH 105 CM | 41.25" DEPTH 105 CM | 41.25" HEIGHT 41 CM | 16.25"

CONNECTABLE MODULES



100 | CORNER MODULE WIDTH 109 CM | 43" DEPTH 109 CM | 43" HEIGHT 72 CM | 28.25" SEAT HEIGHT 41 CM | 16.25" SEAT DEPTH 77 CM | 30.25"



Hook



202 | NARROW MODULE | LEFT 203 | NARROW MIDDLE MODULE WIDTH 143,5 CM | 56.5" WIDTH 105 CM | 41.25" DEPTH 109 CM | 43" HEIGHT 72 CM | 28.25" SEAT HEIGHT 41 CM | 16.25" SEAT DEPTH 77 CM | 30.25"



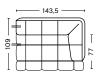
109

302 | WIDE MODULE | LEFT WIDTH 176,5 CM | 69.5" DEPTH 109 CM | 43" HEIGHT 72 CM | 28.25" SEAT HEIGHT 41 CM | 16.25" SEAT DEPTH 77 CM | 30.25"

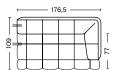




303 | WIDE MIDDLE MODULE WIDTH 139 CM | 54.75" DEPTH 109 CM | 43" HEIGHT 72 CM | 28.25" SEAT HEIGHT 41 CM | 16.25" SEAT DEPTH 77 CM | 30.25"



201 | NARROW MODULE | RIGHT WIDTH 143,5 CM | 56.5" DEPTH 109 CM | 43" HEIGHT 72 CM | 28.25" SEAT HEIGHT 41 CM | 16.25" SEAT DEPTH 77 CM | 30.25"



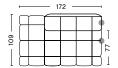
301 | WIDE MODULE | RIGHT WIDTH 176,5 CM | 69.5" DEPTH 109 CM | 43" HEIGHT 72 CM | 28.25" SEAT HEIGHT 41 CM | 16.25" SEAT DEPTH 77 CM | 30.25"



401 | CHAISE LONGUE MODULE | RIGHT WIDTH 109 CM | 43" DEPTH 143 CM | 56.25"

HEIGHT 72 CM | 28.25"

SEAT HEIGHT 41 CM | 16.25" SEAT DEPTH 111 CM | 43.75"



411 | CHAISE LONGUE MODULE | RIGHT

WIDTH 172 CM | 43" DEPTH 109 CM | 43"

HEIGHT 72 CM | 28.25" SEAT HEIGHT 41 CM | 16.25"

SEAT DEPTH 77 CM | 30.25"



501 | NARROW MODULE | RIGHT

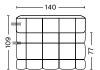
W/O ARMREST WIDTH 108 CM | 42.5"

DEPTH 109 CM | 43"

HEIGHT 72 CM | 28.25"

SEAT HEIGHT 41 CM | 16.25"

SEAT DEPTH 77 CM | 30.25"



601 | WIDE END MODULE | RIGHT

W/O ARMREST WIDTH 140 CM | 55.25"

DEPTH 109 CM | 43"

HEIGHT 72 CM | 28.25"

SEAT HEIGHT 41 CM | 16.25"

SEAT DEPTH 77 CM | 30.25"



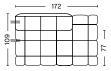
402 | CHAISE LONGUE MODULE | LEFT

WIDTH 109 CM | 43" DEPTH 143 CM | 56.25"

HEIGHT 72 CM | 28.25"

SEAT HEIGHT 41 CM | 16.25"

SEAT DEPTH 111 CM | 43.75"



412 | CHAISE LONGUE MODULE | LEFT

WIDTH 172 CM | 43" DEPTH 109 CM | 43" HEIGHT 72 CM | 28.25"

SEAT HEIGHT 41 CM | 16.25"

SEAT DEPTH 77 CM | 30.25"



502 | NARROW END MODULE | LEFT

W/O ARMREST

WIDTH 108 CM | 42.5"

DEPTH 109 CM | 43"

HEIGHT 72 CM | 28.25"

SEAT HEIGHT 41 CM | 16.25"

SEAT DEPTH 77 CM | 30.25"



602 | WIDE END MODULE | LEFT

W/O ARMREST

WIDTH 140 CM | 55.25" DEPTH 109 CM | 43"

HEIGHT 72 CM | 28.25"

SEAT HEIGHT 41 CM | 16.25"

SEAT DEPTH 77 CM | 30.25"

QUILTON OVERVIEW

Please see our Quilton overview including suggested combinations.

LINK TO OVERVIEW

SUSTAINABILITY

HAY focuses on developing long-lasting products that minimise our environmental impact. We optimise the use of sustainable materials such as recycled materials, FSC-certified wood and water-based lacquer, with a growing number of eco-certified products. We have strict regulatory requirements, and the majority of our products are tested to comply with international standards for strength, durability and safety.

LINK TO ENVIRONMENTAL PROFILE

CERTIFICATES



FSC™ LABEL MIX
Made from FSC™-certified wood
and other controlled materials.

TESTS

EN 16139:2013

Furniture–Strength, durability and safety–Requirements for non-domestic seating.

L2 Extreme use-Loading according to Test severity L2.

ANSI/BIFMA X5.4-2020

American National Standard For Office Furnishings – Public and Lounge Seating – Tests.

WARRANTY

HAY provides a 5-year product warranty.

Please contact the HAY sales team for further information about the warranty terms and conditions.

CARE & MAINTENANCE

Our Care & Maintenance offers guidance for optimal maintenance of your HAY product. It includes advice and instructions on cleaning and caring for specific materials to prolong the life of your furniture. Find the guide at hay.com.

LINK TO CARE & MAINTENANCE

DOWNLOADS

Packshots and lifestyle photos, 2D / 3D files, care and maintenance, instructions, test certificates, product fact sheets, and product presentations are available in our Image Bank at hay.com.

LINK TO DIGITAL LIBRARY



QUILTON CUSHION

Designed by Doshi Levien, the Quilton Cushion features the same quilted design as the rest of the modular Quilton sofa series, adding softness, comfort and colour to the sofa. The inside is filled with fibre balls made of 100% recycled post-consumer polyester and the outer cover is available in a variety of fabric options. Contrasting colours and textiles can be mixed to create an individual look for your sofa.

DIMENSIONS



WIDTH 57 CM | 22.44" DEPTH 19 7.48" HEIGHT 48 CM | 18.89"

MATERIALS

FILLING

Fibres made of 100% recycled post-consumer polyester.

OPTIONS

CMHR filling (fire retardant).

FABRIC & LEATHER UPHOLSTERY

Please see our Fabric Overview for approved standard fabrics. LINK TO OVERVIEW