
# In Common With

Up Down Sconce *Technical Specifications* 





## Up Down Sconce

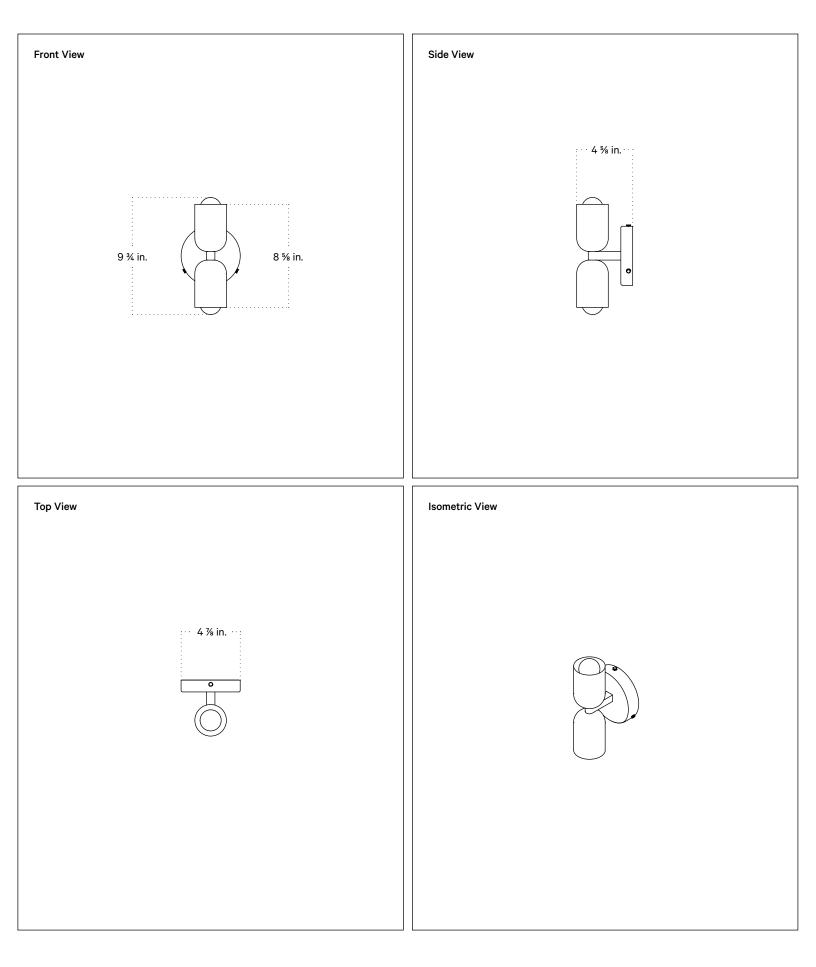
#### **Technical Specifications**

Materials	Steel
Product weight	1.5 lbs
Lead time	2 weeks
Bulbs included (2)	E12 / 110 V / 3.0 W / 180 lm / 2700 K
Dimmer	TRIAC
Max wattage	20 W
Certifications	UL listed, damp-rated



Updated April 17, 2023

## Up Down Sconce





### Up Down Sconce, Left Switch

#### **Technical Specifications**

Materials	Steel
Product weight	1.5 lbs
Lead time	2 weeks
Bulbs included (2)	E12 / 110 V / 3.0 W / 180 lm / 2700 K
Dimmer	Integrated dimmer switch
Max wattage	20 W
Certifications	UL listed, damp-rated

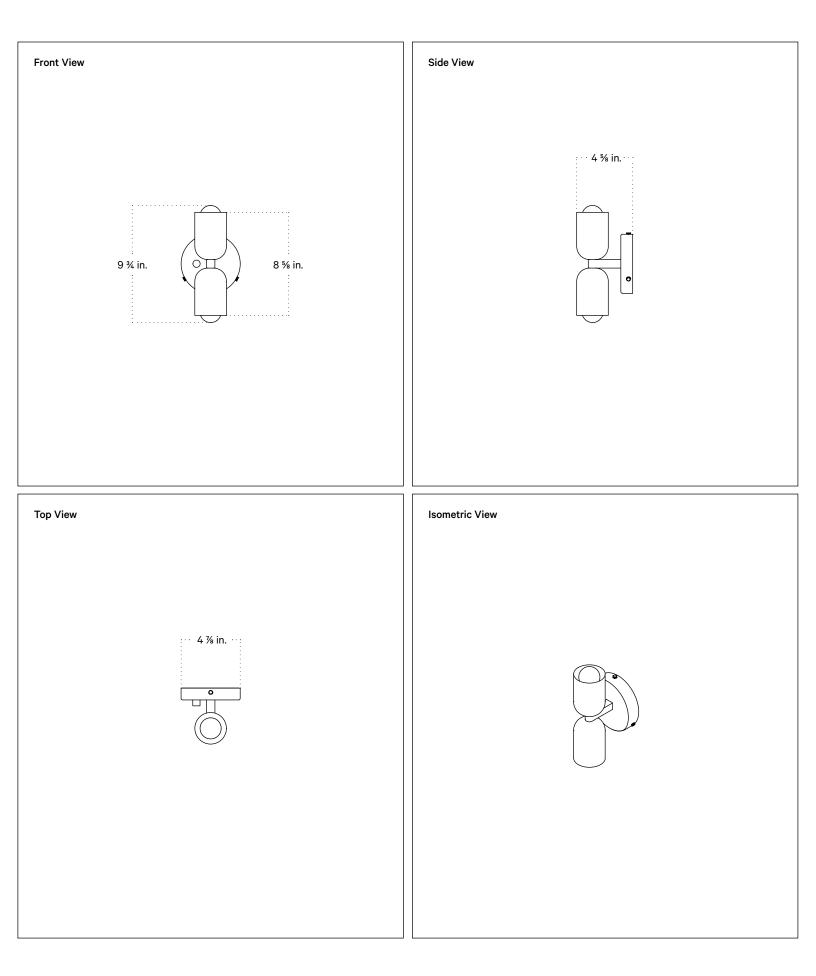


#### Notes

 This fixture can be specified with a rotary dimmer switch installed on its base. The dimmer switch can be located on either the left or right side of the shades.

Updated April 17, 2023

## Up Down Sconce, Left Switch





### Up Down Sconce, Right Switch

#### **Technical Specifications**

Materials	Steel
Product weight	1.5 lbs
Lead time	2 weeks
Bulbs included (2)	E12 / 110 V / 3.0 W / 180 lm / 2700 K
Dimmer	Integrated dimmer switch
Max wattage	20 W
Certifications	UL listed, damp-rated

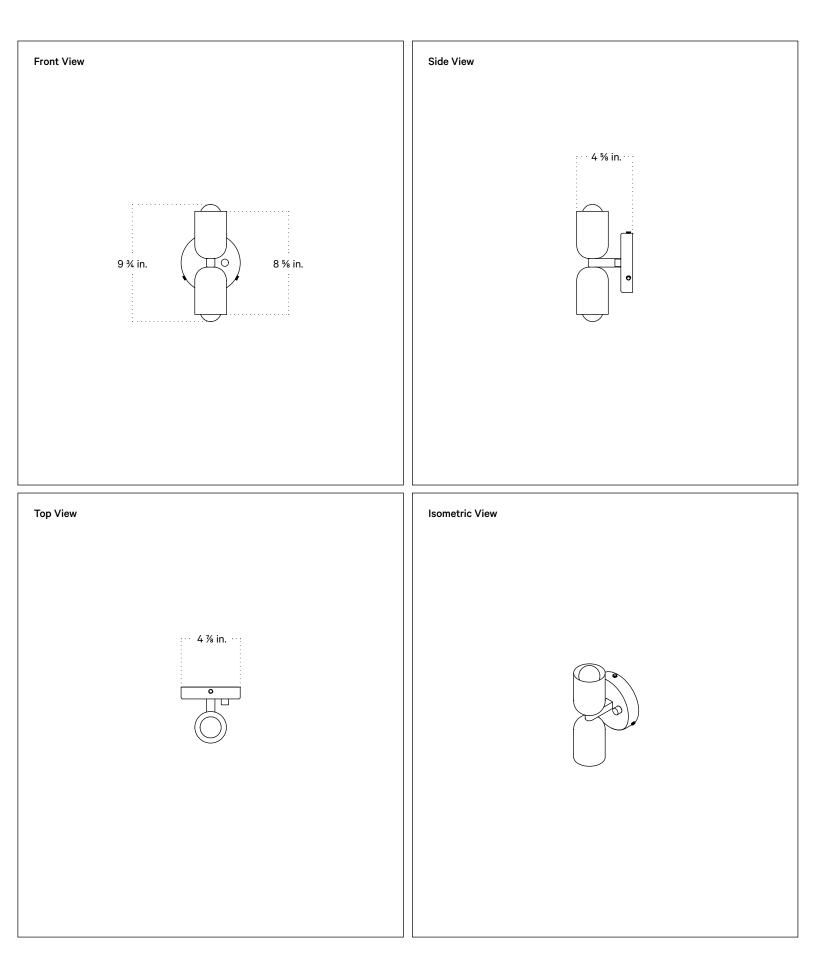


#### Notes

 This fixture can be specified with a rotary dimmer switch installed on its base. The dimmer switch can be located on either the left or right side of the shades.

Updated April 17, 2023

## Up Down Sconce, Right Switch





### Up Down Sconce, Plug-in

#### **Technical Specifications**

Materials	Steel
Product weight	2 lbs
Lead time	2 weeks
Bulbs included (2)	E12 / 110 V / 3.0 W / 180 lm / 2700 K
Dimmer	Optional in-line dimmer switch
Cord length	16 ft
Max wattage	20 W
Certifications	UL listed, damp-rated

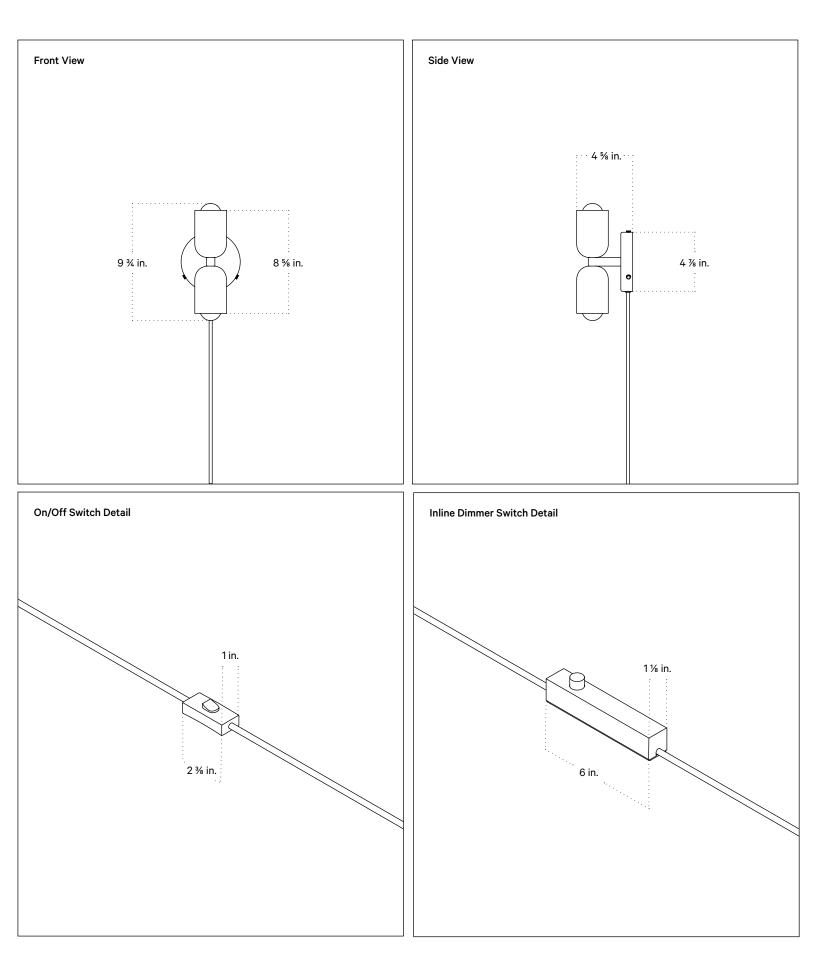


#### Notes

- 1. This fixture can be ordered with an on/off switch or an inline dimmer; see additional details below.
- 2. Fixtures ordered in painted metal with an on/off switch come with a 16-foot black fabric cord. The on/off switch is located 8 feet from the plug.
- 3. Fixtures ordered in painted metal with an inline dimmer have a 16-foot black nylon cord. The dimmer switch is our black painted metal finish and is located 8 feet from the plug.
- 4. Custom cord color can be specified for an additional cost; please inquire.

Updated April 17, 2023

### Up Down Sconce, Plug-in





### Up Down Sconce, Plug-in Left Switch

#### **Technical Specifications**

Materials	Steel
Product weight	2 lbs
Lead time	2 weeks
Bulbs included (2)	E12 / 110 V / 3.0 W / 180 lm / 2700 K
Dimmer	Integrated dimmer switch
Cord length	10 ft
Max wattage	20 W
Certifications	UL listed, damp-rated

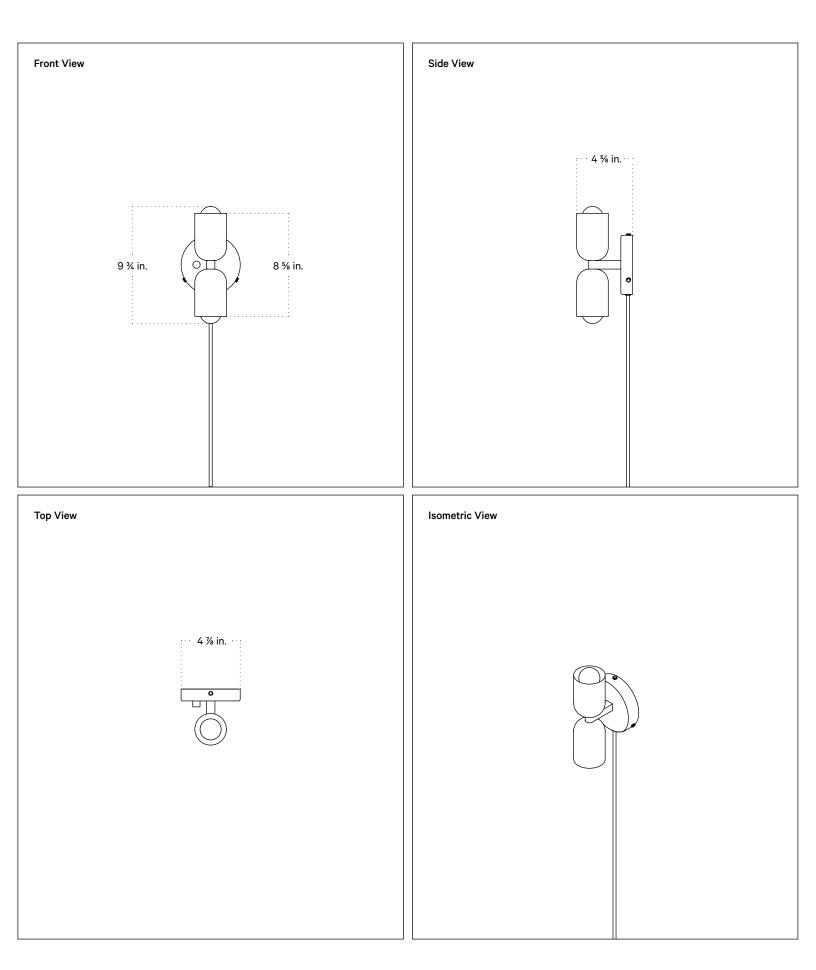


#### Notes

- This fixture can be ordered with an on/off switch or an inline dimmer; see additional details below.
- 2. This fixtures comes with a 10 foot black nylon cord,
- 3. Fixtures ordered in painted metal with an on/off switch come with a 16-foot black fabric cord. The on/off switch is located 8 feet from the plug.
- Fixtures ordered in painted metal with an inline dimmer have a 16-foot black nylon cord. The dimmer switch is our black painted metal finish and is located 8 feet from the plug.
- 5. Custom cord color can be specified for an additional cost; please inquire.
- This fixture can be specified with a rotary dimmer switch installed on its base. The dimmer switch can be located on either the left or right side of the shades.

Updated April 17, 2023

## Up Down Sconce, Plug-in Left Switch





### Up Down Sconce, Plug-in Right Switch

#### **Technical Specifications**

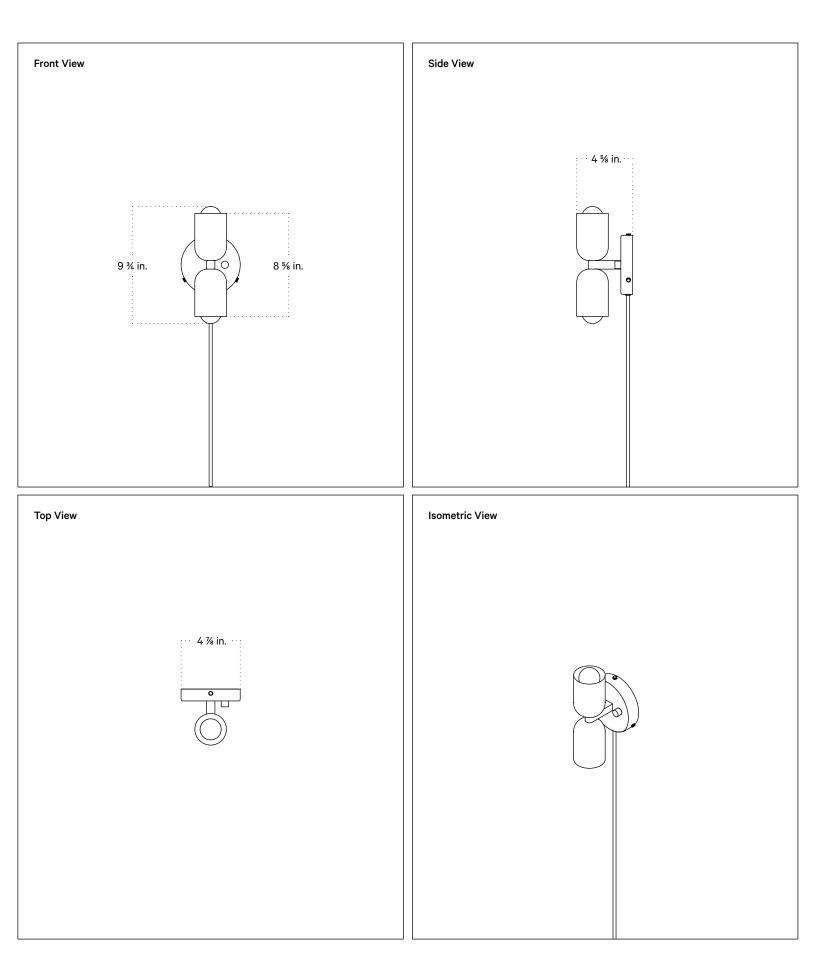
Materials	Steel
Product weight	2 lbs
Lead time	2 weeks
Bulbs included (2)	E12 / 110 V / 3.0 W / 180 lm / 2700 K
Dimmer	Integrated dimmer switch
Cord length	10 ft
Max wattage	20 W
Certifications	UL listed, damp-rated



#### Notes

- This fixture can be ordered with an on/off switch or an inline dimmer; see additional details below.
- 2. This fixture comes with a 10 foot black nylon chord.
- 3. Fixtures ordered in painted metal with an on/off switch come with a 16-foot black fabric cord. The on/off switch is located 8 feet from the plug.
- Fixtures ordered in painted metal with an inline dimmer have a 16-foot black nylon cord. The dimmer switch is our black painted metal finish and is located 8 feet from the plug.
- 5. Custom cord color can be specified for an additional cost; please inquire.
- This fixture can be specified with a rotary dimmer switch installed on its base. The dimmer switch can be located on either the left or right side of the shades.

Updated April 17, 2023



### **Finish Options**

Brass, glass, and ceramic samples made or finished by hand may exhibit variability. Available for purchase at <u>incommonwith.com/finishes</u>.

Painted MetalImage: Second seco