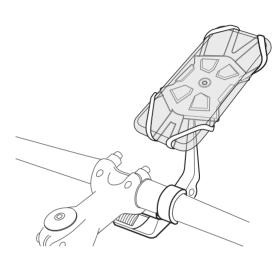
## delta

Assembly video Visit designbydelta.com/downloads



## X Mount **Bar Pro**

Assembly instructions HL6800H



## Parts

- A x1 Phone Mount
- x1 Arm with Handlebar Clamp
- C x2 Rubber Shim
- > x1 Handlebar Stem Support
- E x1 Clamp Screw
- F x1 Mount Screw
- G ×1 Garmin® Mount
  - 🚹 x1 Wahoo® Mount

**Tools Required** Allen Key (4mm) and (2.5 mm)

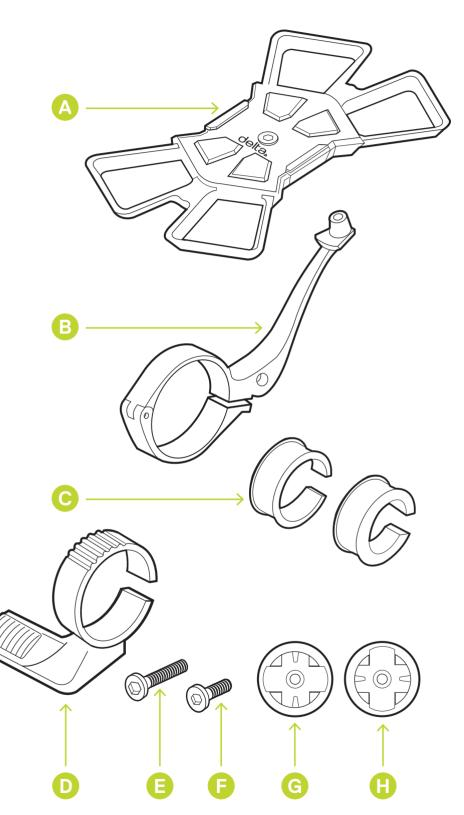
(Included)

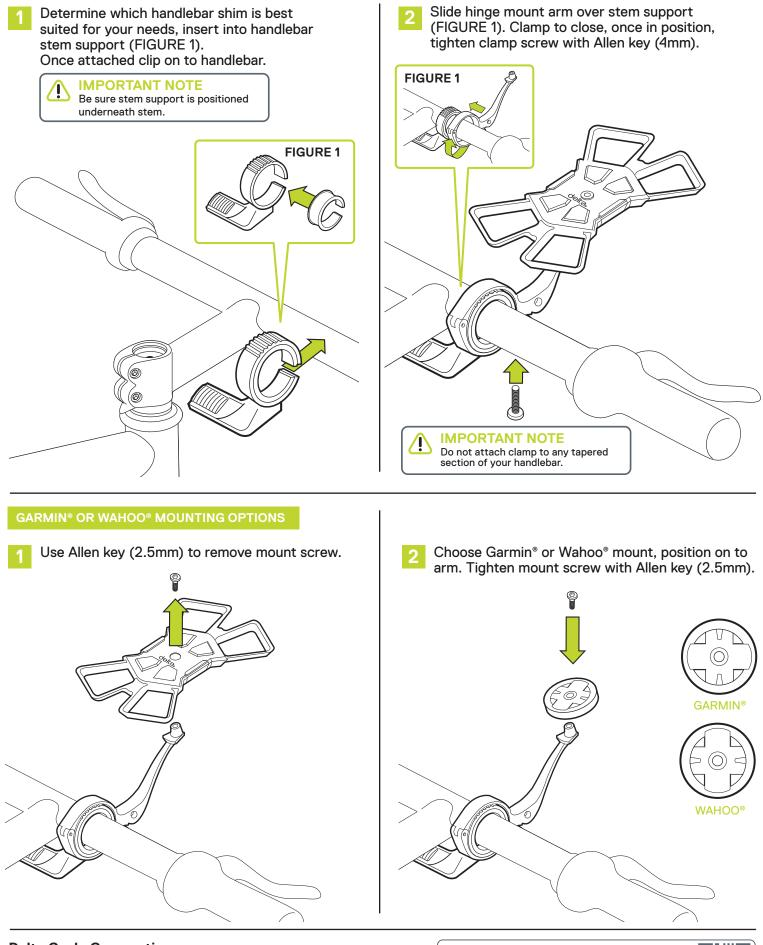


## WARNING

Using phone device while riding can cause accidents resulting in serious injury.

Important: Nuts and bolts can loosen over time, resulting in serious danger should the item fall off while in motion. Check frequently to ensure all bolts are properly tightened. Ensure the device fits snugly in the holder before riding. Not for off-road use.





**Delta Cycle Corporation** 36 York Avenue, Randolph, MA 02368 USA 800-474-6615 / www.designbydelta.com

Service: Please do not return to store; for immediate response email service@designbydelta.com

