



## Ceramic Up Down Sconce

#### **Technical Specifications**

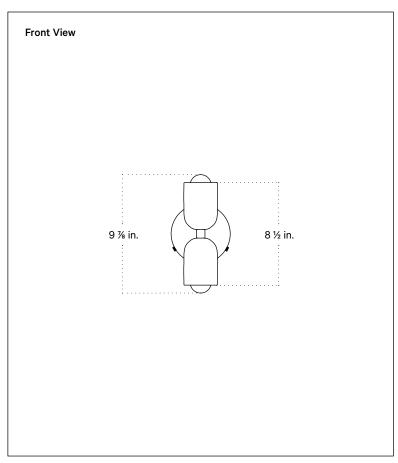
Materials	Ceramic, brass or steel
Product weight	2 lbs
Lead time	6 weeks
Bulbs included (2)	E12 / 120V / 4.0 W / 220 lm 2200 K - 3000 K / warm on dim
Dimmer	TRIAC
Max wattage	20 W
Certifications	UL listed, damp-rated

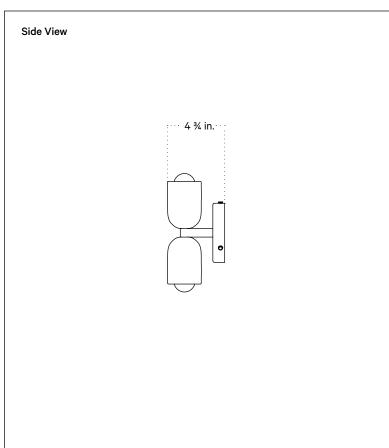


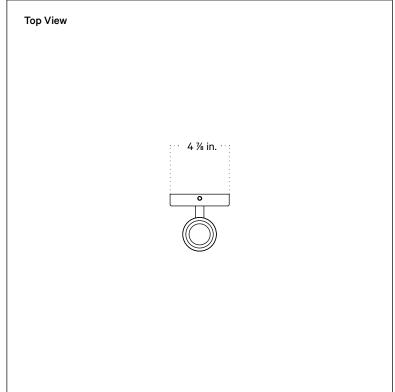



#### Notes

- This fixture has handmade elements and may exhibit variability within the same piece. These variations are inherent in the production process and are not to be considered as defects. We do our best to maintain a consistent product while honoring handmade craftsmanship.
- 2. This fixture may be installed horizontally if desired (hardwire version without a dimmer switch only).











## Ceramic Up Down Sconce, Left Switch

#### **Technical Specifications**

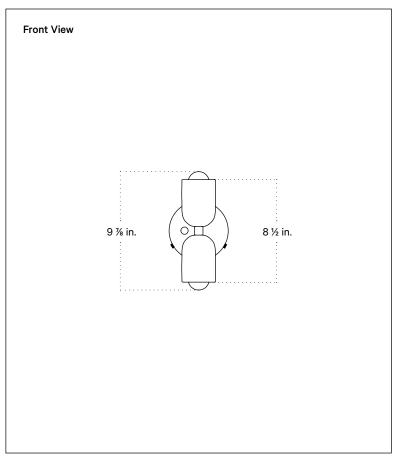
Materials	Ceramic, brass or steel
Product weight	2 lbs
Lead time	6 weeks
Bulbs included (2)	E12 / 120V / 4.0 W / 220 lm 2200 K - 3000 K / warm on dim
Dimmer	Integrated dimmer switch
Max wattage	20 W
Certifications	UL listed, damp-rated

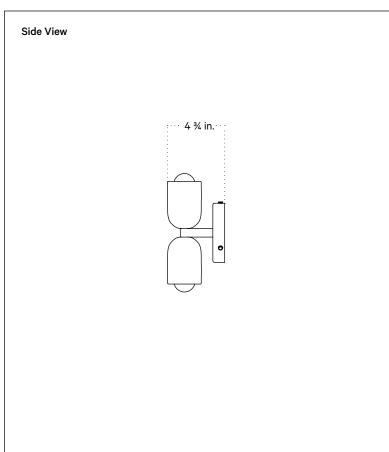


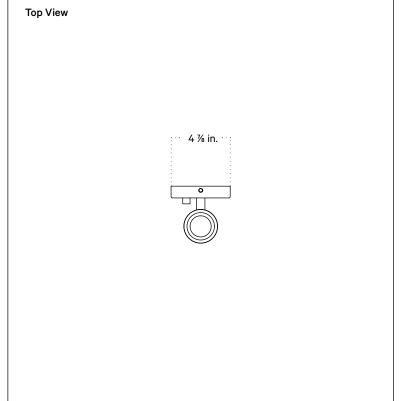



#### Notes

- This fixture has handmade elements and may exhibit variability within the same piece. These variations are inherent in the production process and are not to be considered as defects. We do our best to maintain a consistent product while honoring handmade craftsmanship.
- 2. This fixture can be specified with a rotary dimmer switch installed on its base. The dimmer switch can be located on either the left or right side of the shades.











## Ceramic Up Down Sconce, Right Switch

#### **Technical Specifications**

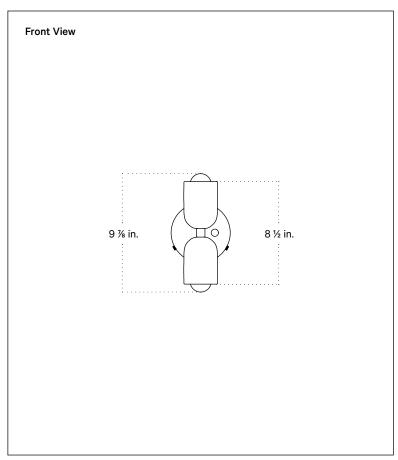
Materials	Ceramic, brass or steel
Product weight	2 lbs
Lead time	6 weeks
Bulbs included (2)	E12 / 120V / 4.0 W / 220 lm 2200 K - 3000 K / warm on dim
Dimmer	Integrated dimmer switch
Max wattage	20 W
Certifications	UL listed, damp-rated

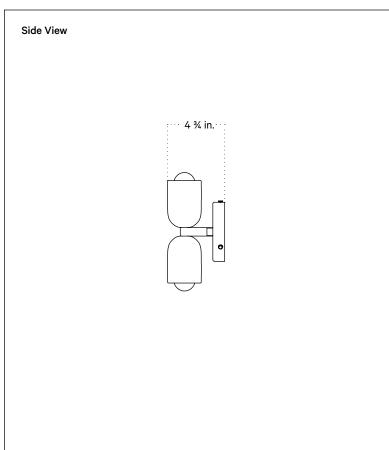


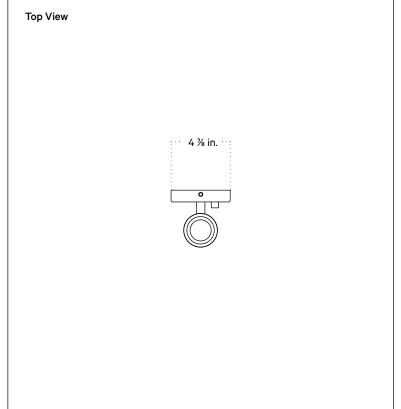


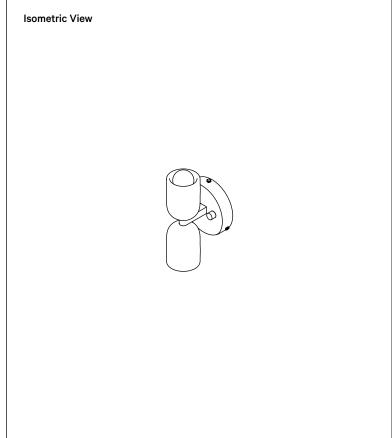
### Notes

- This fixture has handmade elements and may exhibit variability within the same piece. These variations are inherent in the production process and are not to be considered as defects. We do our best to maintain a consistent product while honoring handmade craftsmanship.
- 2. This fixture can be specified with a rotary dimmer switch installed on its base. The dimmer switch can be located on either the left or right side of the shades.











### Ceramic Up Down Sconce, Plug-in

#### **Technical Specifications**

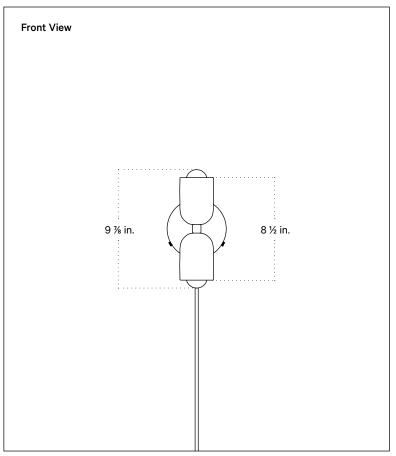
Materials	Ceramic, brass or steel
Product weight	2.5 lbs
Lead time	6 weeks
Bulbs included (2)	E12 / 120V / 4.0 W / 220 lm 2200 K - 3000 K / warm on dim
Dimmer	Optional in-line dimmer switch
Cord length	16 ft
Max wattage	20 W
Certifications	UL listed, damp-rated

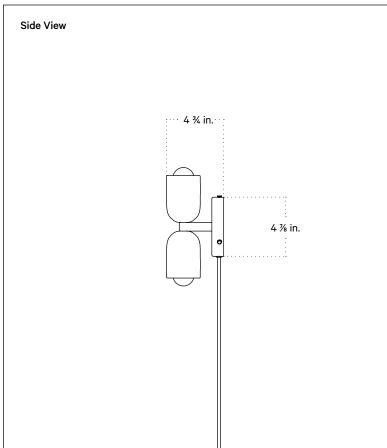


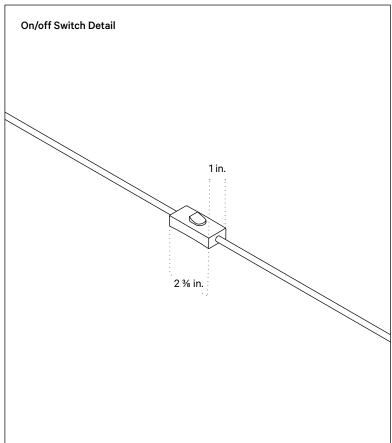


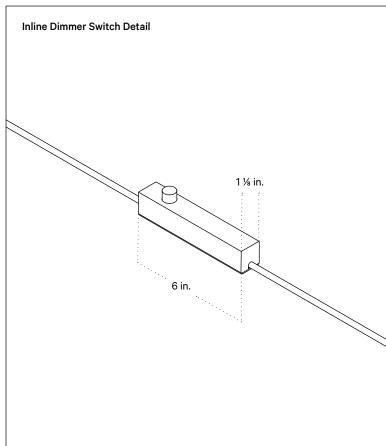
#### Notes

- This fixture can be ordered with an on/off switch or an inline dimmer; see additional details below.
- 2. The plug-in version of this fixture with an inline on/off switch will be supplied with a Porcelain I E12 / 110v / 3.0 W / 180 lm / 2700 K bulb.
- Fixtures ordered in painted metal with an on/off switch come with a 16-foot black fabric cord. The on/off switch is located 8 feet from the plug.
- 4. Fixtures ordered in painted metal with an inline dimmer have a 16-foot black nylon cord. The dimmer switch is our black painted metal finish and is located 8 feet from the plug.
- 5. Fixtures ordered in brass finishes with an on/off switch come with a 16-foot chocolate brown fabric cord. The on/off switch is located 8 feet from the plug.
- Fixtures ordered in brass finishes with an inline dimmer have a 16-foot chocolate brown fabric cord. The dimmer switch is our black painted metal finish and is located 8 feet from the plug.
- 7. Custom cord color can be specified for an additional cost; please inquire.
- 8. This fixture has handmade elements and may exhibit variability within the same piece. These variations are inherent in the production process and are not to be considered as defects. We do our best to maintain a consistent product while honoring handmade craftsmanship.











# Ceramic Up Down Sconce, Plug-in Left Switch

#### **Technical Specifications**

Materials	Ceramic, brass or steel
Product weight	2.5 lbs
Lead time	6 weeks
Bulbs included (2)	E12 / 120V / 4.0 W / 220 lm 2200 K - 3000 K / warm on dim
Dimmer	Integrated dimmer switch
Cord length	10 ft
Max wattage	20 W
Certifications	UL listed, damp-rated

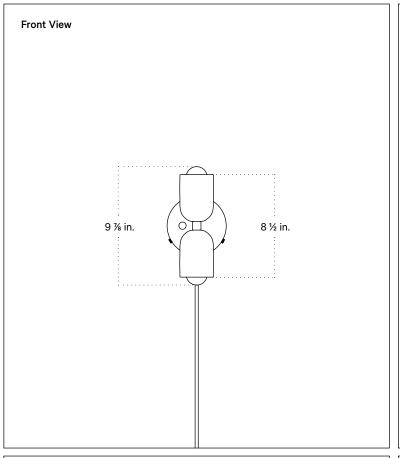


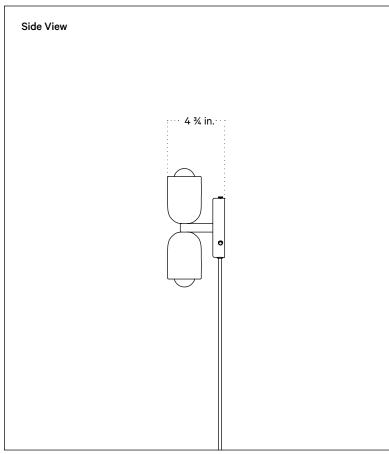


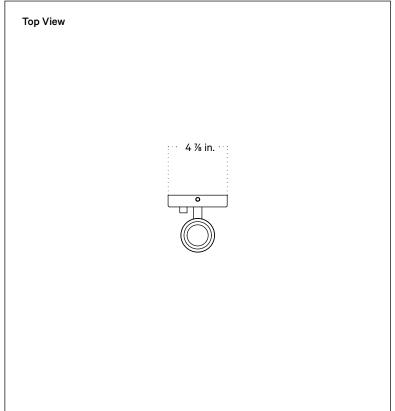
#### Notes

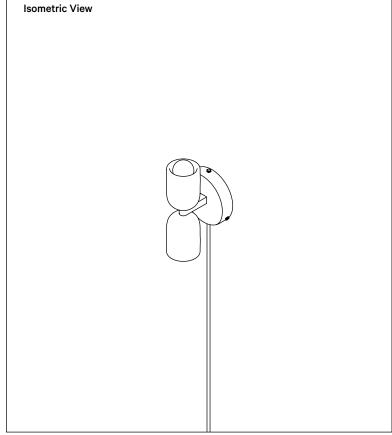
- This fixture can be ordered with an on/off switch or an inline dimmer; see additional details below.
- 2. The plug-in version of this fixture with an inline on/off switch will be supplied with a Porcelain I E12 / 110v / 3.0 W / 180 lm / 2700 K bulb.
- 3. Fixtures ordered in painted metal will come with a 10-foot black nylon cord.
- Fixtures ordered in brass finishes will come with a 10-foot chocolate brown fabric cord.
- 5. Custom cord color can be specified for an additional cost; please inquire.
- 6. This fixture can be specified with a rotary dimmer switch installed on its base.

  The dimmer switch can be located on either the left or right side of the shades.
- 7. This fixture has handmade elements and may exhibit variability within the same piece. These variations are inherent in the production process and are not to be considered as defects. We do our best to maintain a consistent product while honoring handmade craftsmanship.











# Ceramic Up Down Sconce, Plug-in Right Switch

#### **Technical Specifications**

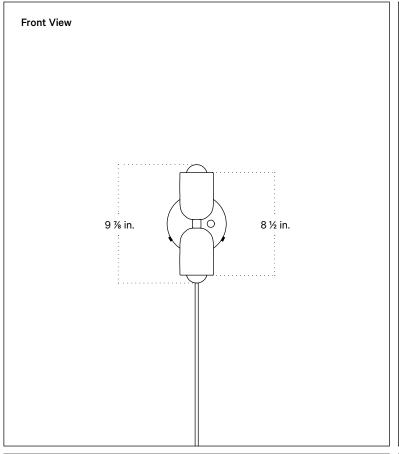
Materials	Ceramic, brass or steel
Product weight	2.5 lbs
Lead time	6 weeks
Bulbs included (2)	E12 / 120V / 4.0 W / 220 lm 2200 K - 3000 K / warm on dim
Dimmer	Integrated dimmer switch
Cord length	10 ft
Max wattage	20 W
Certifications	UL listed, damp-rated

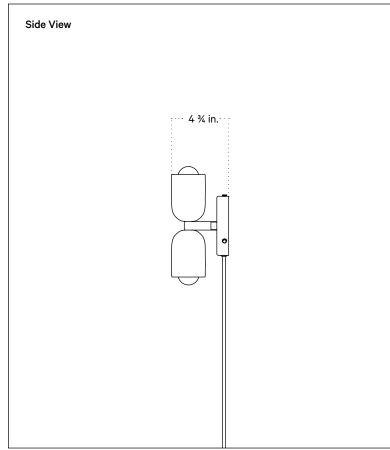


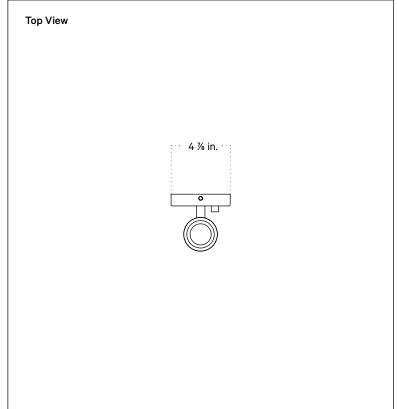


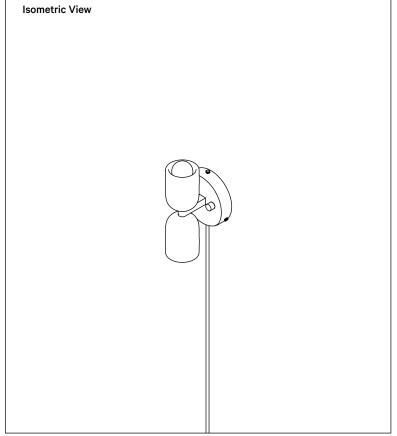
#### Notes

- This fixture can be ordered with an on/off switch or an inline dimmer; see additional details below.
- 2. The plug-in version of this fixture with an inline on/off switch will be supplied with a Porcelain I E12 / 110v / 3.0 W / 180 lm / 2700 K bulb.
- 3. Fixtures ordered in painted metal will come with a 10-foot black nylon cord.
- Fixtures ordered in brass finishes will come with a 10-foot chocolate brown fabric cord.
- 5. Custom cord color can be specified for an additional cost; please inquire.
- 6. This fixture can be specified with a rotary dimmer switch installed on its base. The dimmer switch can be located on either the left or right side of the shades.
- 7. This fixture has handmade elements and may exhibit variability within the same piece. These variations are inherent in the production process and are not to be considered as defects. We do our best to maintain a consistent product while honoring handmade craftsmanship.









Brass, glass, and ceramic samples made or finished by hand may exhibit variability. Available for purchase at <u>incommonwith.com/finishes</u>.

### Ceramic







ay Terracotta



Green Clay



Black Clay

#### Painted Metal





Bone



Oxide Red



Reed Green



Peach

#### **Brass**

Black



Brass Patina Brass



Blackened Brass



Pewter