In Common With

Ceramic Up Down Sconce *Technical Specifications*





Ceramic Up Down Sconce

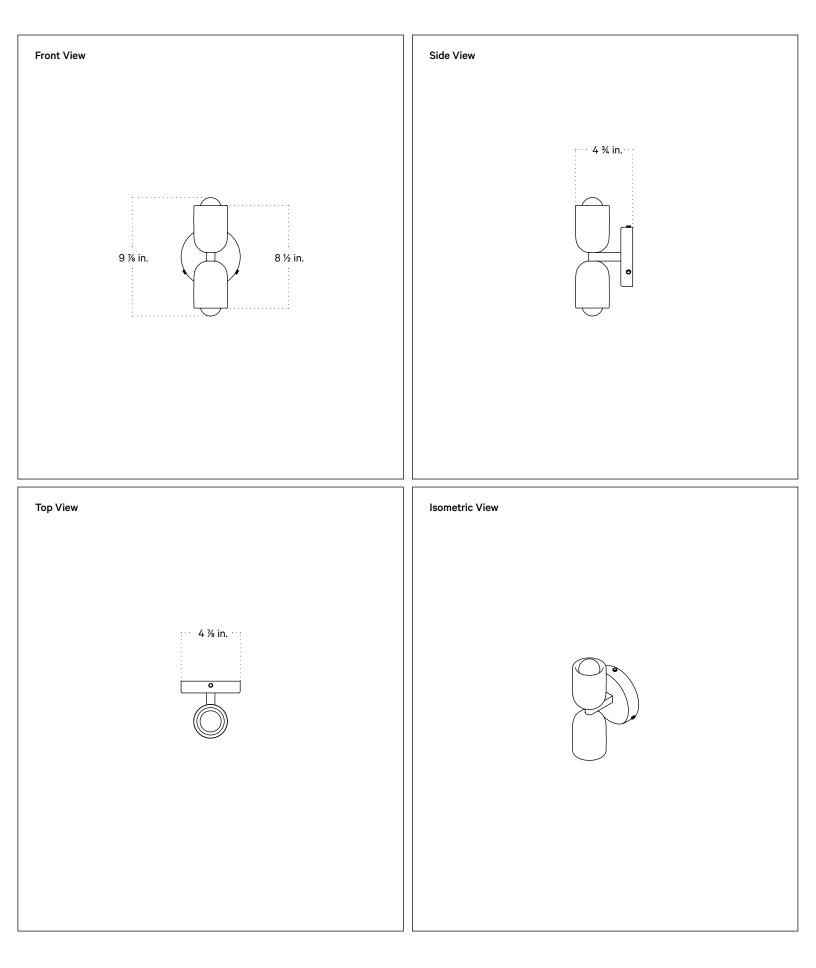
Technical Specifications

Materials	Ceramic, brass or steel	
Product weight	2 lbs	
Lead time	6 weeks	
Bulbs included (2)	E12 / 110 V / 3.0 W / 180 lm / 2700 K	
Dimmer	TRIAC	
Max wattage	20 W	
Certifications	UL listed, damp-rated	



Updated April 17, 2023

Ceramic Up Down Sconce





Ceramic Up Down Sconce, Left Switch

Technical Specifications

Materials Ceramic, brass or steel		
Product weight	2 lbs	
Lead time	6 weeks	
Bulbs included (2)	E12 / 110 V / 3.0 W / 180 lm / 2700 K	
Dimmer	Integrated dimmer switch	
Max wattage	20 W	
Certifications	UL listed, damp-rated	

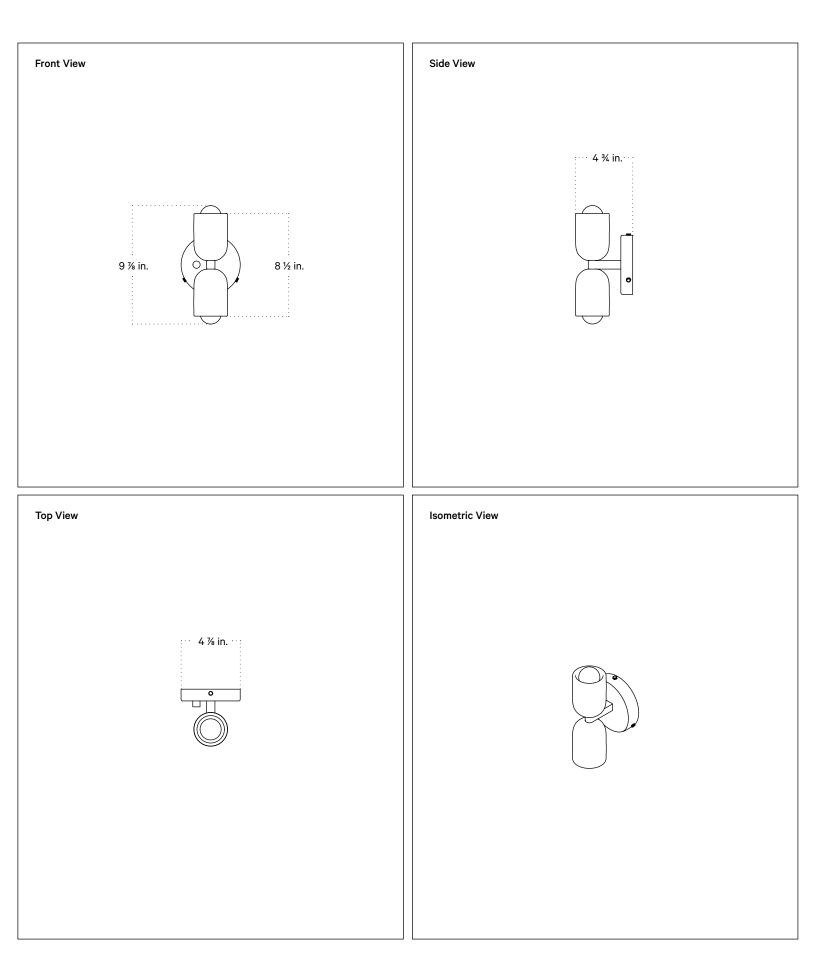


Notes

 This fixture can be specified with a rotary dimmer switch installed on its base. The dimmer switch can be located on either the left or right side of the shades.

Updated April 17, 2023

Ceramic Up Down Sconce, Left Switch





Ceramic Up Down Sconce, Right Switch

Technical Specifications

Materials	Ceramic, brass or steel
Product weight	2 lbs
Lead time	6 weeks
Bulbs included (2)	E12 / 110 V / 3.0 W / 180 lm / 2700 K
Dimmer	Integrated dimmer switch
Max wattage	20 W
Certifications	UL listed, damp-rated

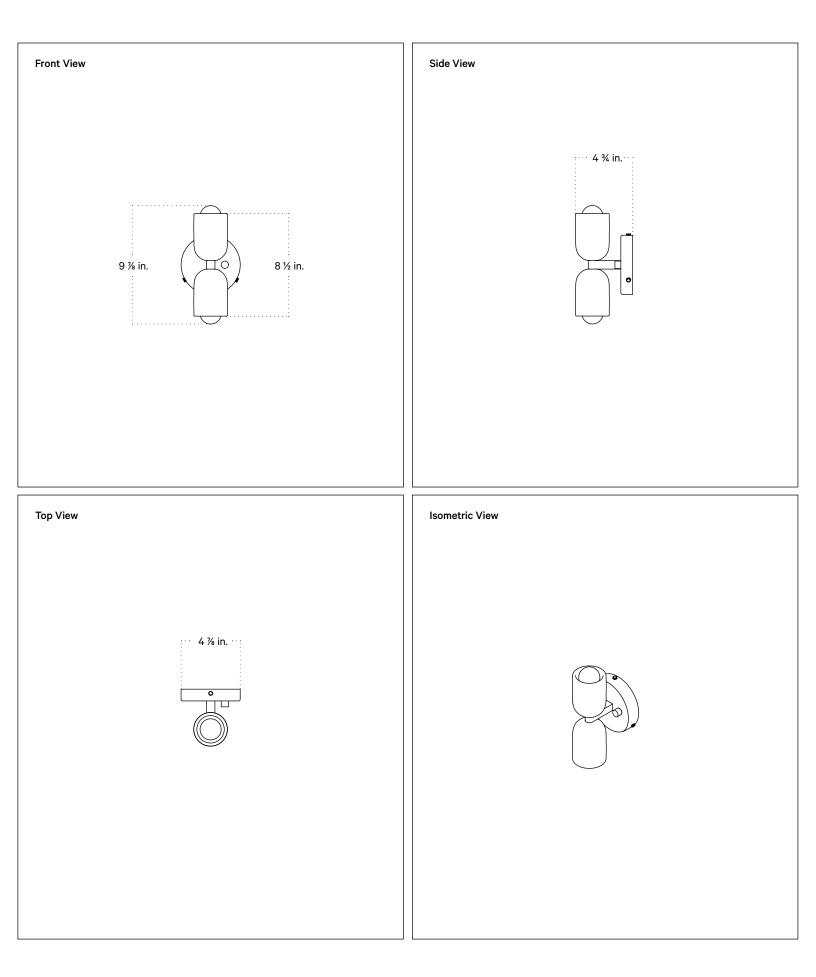


Notes

 This fixture can be specified with a rotary dimmer switch installed on its base. The dimmer switch can be located on either the left or right side of the shades.

Updated April 17, 2023

Ceramic Up Down Sconce, Right Switch



Ceramic Up Down Sconce, Plug-in



Technical Specifications

Materials	Ceramic, brass or steel
Product weight	2.5 lbs
Lead time	6 weeks
Bulbs included (2)	E12 / 110 V / 3.0 W / 180 lm / 2700 K
Dimmer	Optional in-line dimmer switch
Cord length	16 ft
Max wattage	20 W
Certifications	UL listed, damp-rated

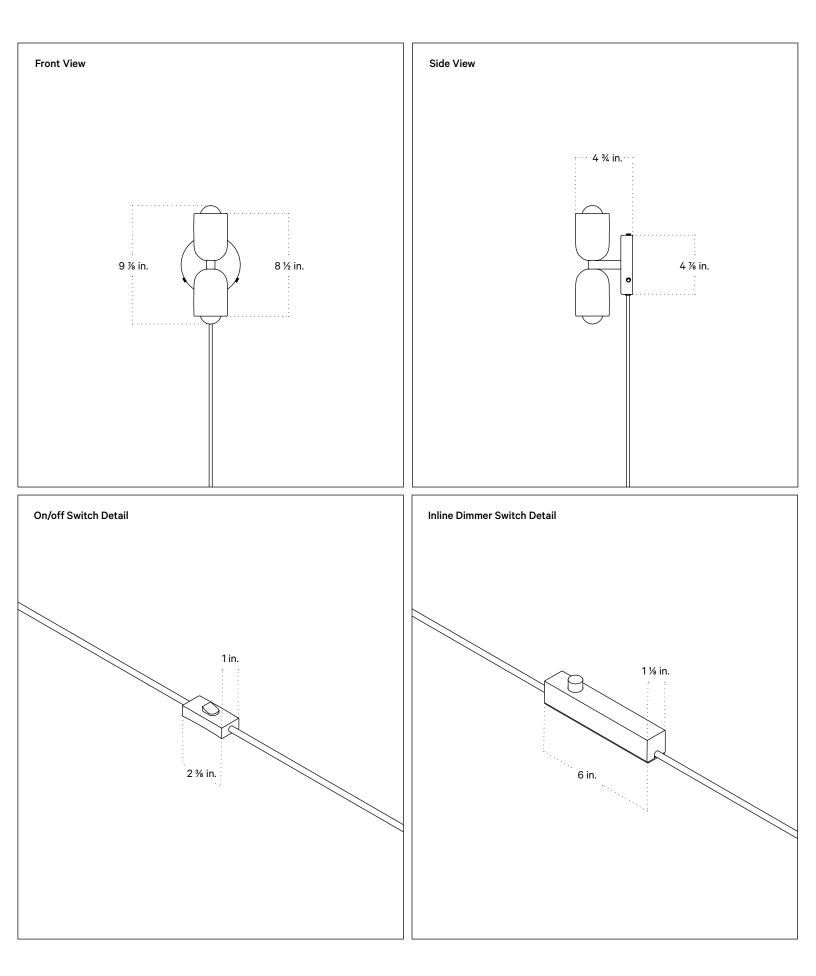


Notes

- 1. This fixture can be ordered with an on/off switch or an inline dimmer; see additional details below.
- 2. Fixtures ordered in painted metal with an on/off switch come with a 16-foot black fabric cord. The on/off switch is located 8 feet from the plug.
- Fixtures ordered in painted metal with an inline dimmer have a 16-foot black nylon cord. The dimmer switch is our black painted metal finish and is located 8 feet from the plug.
- 4. Fixtures ordered in brass finishes with an on/off switch come with a 16-foot chocolate brown fabric cord. The on/off switch is located 8 feet from the plug.
- Fixtures ordered in brass finishes with an inline dimmer have a 16-foot chocolate brown fabric cord. The dimmer switch is our black painted metal finish and is located 8 feet from the plug.
- 6. Custom cord color can be specified for an additional cost; please inquire.

Updated April 17, 2023

Ceramic Up Down Sconce, Plug-in





Ceramic Up Down Sconce, Plug-in Left Switch

Technical Specifications

Materials	Ceramic, brass or steel
Product weight	2.5 lbs
Lead time	6 weeks
Bulbs included (2)	E12 / 110 V / 3.0 W / 180 lm / 2700 K
Dimmer	Integrated dimmer switch
Cord length	10 ft
Max wattage	20 W
Certifications	UL listed, damp-rated

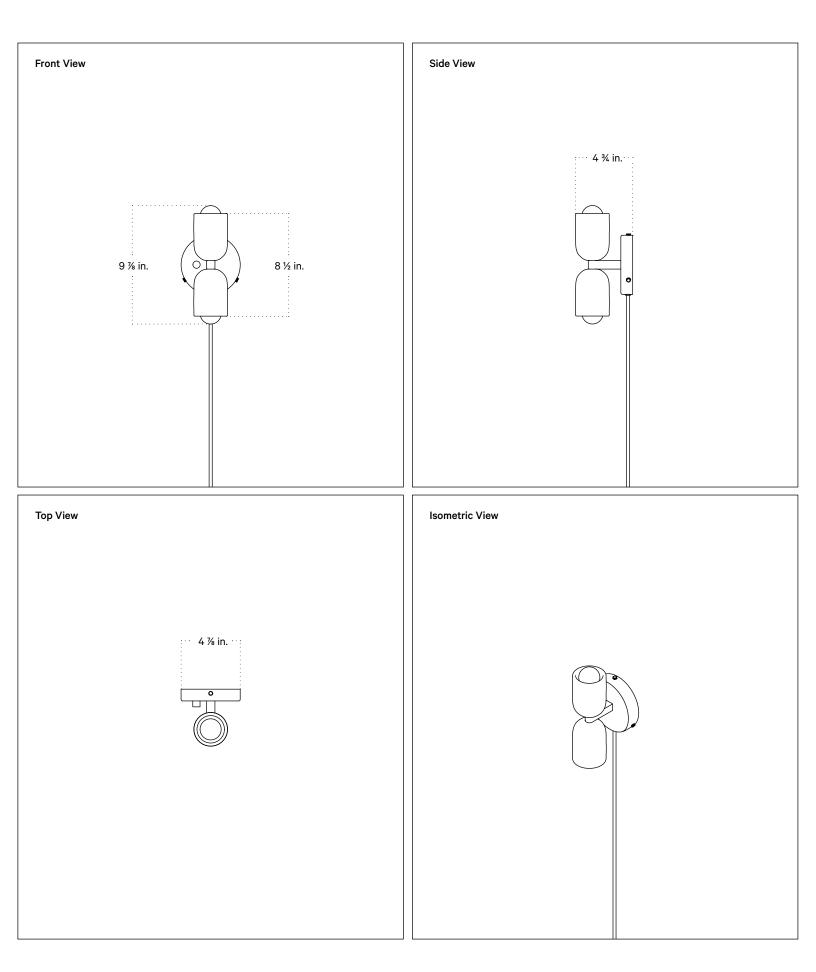


Notes

- 1. This fixture can be ordered with an on/off switch or an inline dimmer; see additional details below.
- 2. Fixtures ordered in painted metal will come with a 10-foot black nylon cord.
- 3. Fixtures ordered in brass finishes will come with a 10-foot chocolate brown fabric cord.
- 4. Custom cord color can be specified for an additional cost; please inquire.
- This fixture can be specified with a rotary dimmer switch installed on its base. The dimmer switch can be located on either the left or right side of the shades.

Updated April 17, 2023

Ceramic Up Down Sconce, Plug-in Left Switch





Ceramic Up Down Sconce, Plug-in Right Switch

Technical Specifications

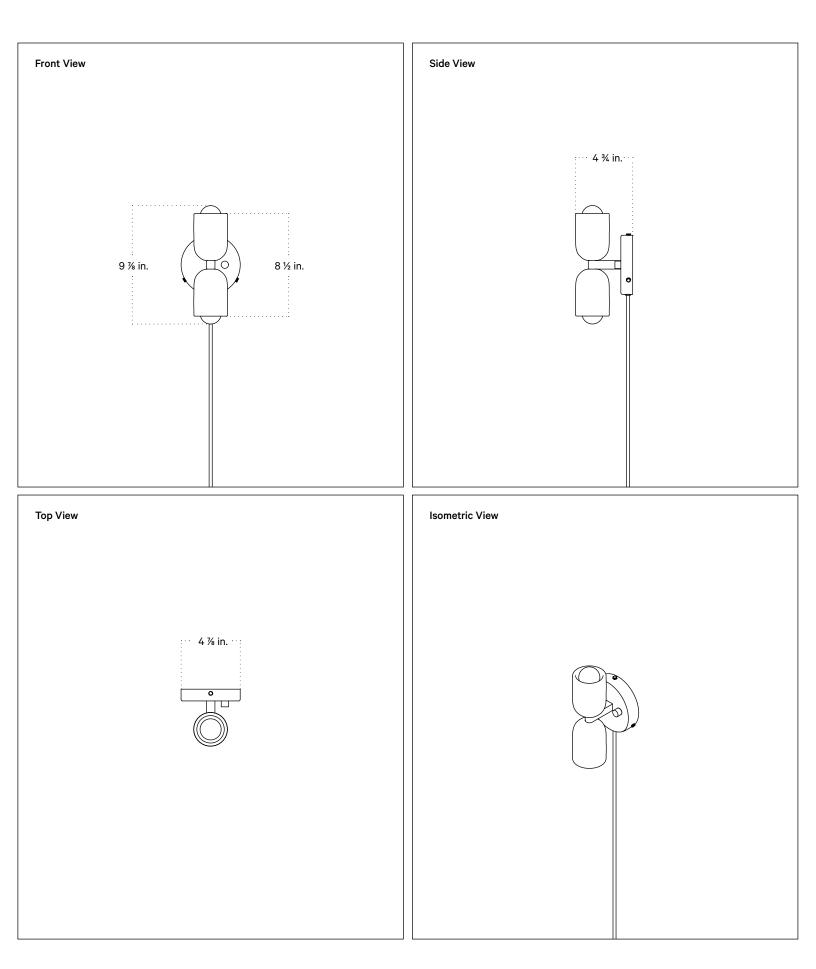
Materials	Ceramic, brass or steel
Product weight	2.5 lbs
Lead time	6 weeks
Bulbs included (2)	E12 / 110 V / 3.0 W / 180 lm / 2700 K
Dimmer	Integrated dimmer switch
Cord length	10 ft
Max wattage	20 W
Certifications	UL listed, damp-rated



Notes

- 1. This fixture can be ordered with an on/off switch or an inline dimmer; see additional details below.
- 2. Fixtures ordered in painted metal will come with a 10-foot black nylon cord.
- 3. Fixtures ordered in brass finishes will come with a 10-foot chocolate brown fabric cord.
- 4. Custom cord color can be specified for an additional cost; please inquire.
- This fixture can be specified with a rotary dimmer switch installed on its base. The dimmer switch can be located on either the left or right side of the shades.

Updated April 17, 2023



Finish Options

Brass, glass, and ceramic samples made or finished by hand may exhibit variability. Available for purchase at <u>incommonwith.com/finishes</u>.

Ceramic					
Tan Clay	White Clay	Terracotta	Green Clay	Black Clay	
Painted Metal					
	*	•	•		
Black	Bone	Oxide Red	Reed Green	Peach	
Brass					









Brass

Patina Brass

Blackened Brass

Pewter

