Eiffel Series Permanent Collection



Introduction

- 4 Permanent Collection
 Lighting
 6 Eiffel Collection
 Details
 Technical info
- 13 Contact







4

About

Lighting

The FRAMA Lighting Collection is a celebration of warmth and illumination even during the dark days of the winter. Crafted with timeless materials that will naturally patina and improve with age, each product has been conceived as a functional object d'art.





Eiffel Light Collection

The Eiffel Light Collection reflects the balance between construction and form made with simplicity in mind. Each piece within the series is an industrial-inspired item placing visual and practical importance on the light bulb, diffusing a warm glow of soft light.

Initially designed in 2015 by design duo Krøyer-Sætter-Lassen, the collection includes pieces in waxed raw steel and plated brass dimmer. In 2021, new additions defined by slender opal glass and a soft and uniform finish are added bold structures creating purposeful light.

Available in two sizes (500 I 1000) and three different qualities (single, double, and pendant), these new items are characterized by a smooth powder-coated metal rod in cream color supporting a blown opal glass LED tube. The lamps also feature a brass metal dimmer switch placed at both the top and bottom of their structure for precisely positioning and controlling the light source. A simple, uncomplicated design, consistent throughout the series, effortlessly blending in a range of settings.

From a hallway, study, or living room to spacious dining, restaurants, office, and commercial environments, the Eiffel Light Collection is a contemporary statement representing functionality and minimalism.

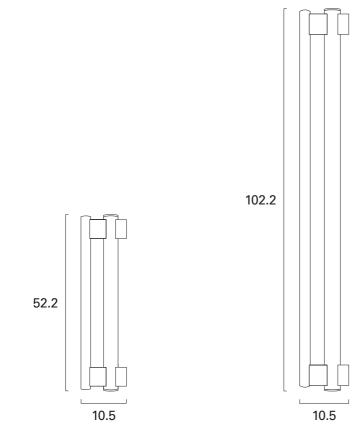


The designer

The collaboration

The Copenhagen-based design studio Krøyer-Sætter-Lassen was founded in 2016 by Mads Sætter-Lassen and Emil Krøyer. Their honest approach to design results in logical, functional, and sculptural objects that showcase a strong cultural understanding of Danish design heritage. The collaboration between FRAMA and studio Krøyer-Sætter-Lassen has grown to a series of lighting solutions that aim to approach design with logic and sculptural sensibility. The Eiffel Series seeks to reinvent industrial design, making materials and finishes raw and visible.





Eiffel Wall Lamp | Single 500

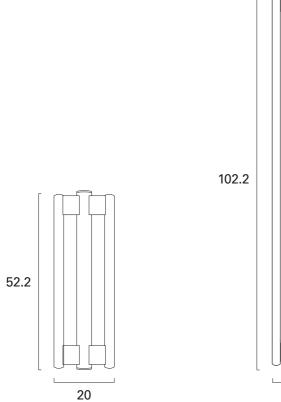
| Product | Eiffel Wall Lamp |
|-------------|----------------------------------------|
| Design | Krøyer Sætter Lassen |
| Color | Blackened Steel, Cream |
| Materials | Waxed raw steel / powder-coated metal |
| | rod, blown opal glass LED tube, plated |
| | brass dimmer, black silicon wire |
| Dimensions | H52.2 W4.5 D10.5 |
| Item number | 2096, 1990 |
| | |


Eiffel Wall Lamp | Single 1000

Product Design Color Materials Eiffel Wall Lamp Krøyer Sætter Lassen Blackened Steel, Cream Waxed raw steel / powder-coated metal rod, blown opal glass LED tube, plated brass dimmer, black silicon wire H102.2 W4.5 D10.5 1097, 1991

Dimensions Item number





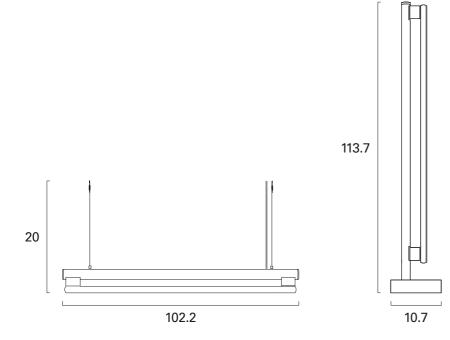


Eiffel Wall Lamp | Double 500

| Product | Eiffel Wall Lamp |
|-------------|----------------------------------------|
| Design | Krøyer Sætter Lassen |
| Color | Blackened Steel, Cream |
| Materials | Waxed raw steel / powder-coated metal |
| | rod, blown opal glass LED tube, plated |
| | brass dimmer, black silicon wire |
| Dimensions | H52.2 W20 D10.5 |
| ltem number | 2104 + 2108, 1992 |
| | |

Eiffel Wall Lamp | Double 1000

| Product | Eiffel Wall Lamp |
|-------------|----------------------------------------|
| Design | Krøyer Sætter Lassen |
| Color | Blackened Steel, Cream |
| Materials | Waxed raw steel / powder-coated metal |
| | rod, blown opal glass LED tube, plated |
| | brass dimmer, black silicon wire |
| Dimensions | H102.2 W20 D10.5 |
| ltem number | 2101 + 2109, 1993 |
| | |



Details

Eiffel Floor Lamp

| Product | Eiffel Floor Lamp |
|-------------|------------------------------------------|
| Design | Krøyer Sætter Lassen |
| Color | Blackened Steel |
| Materials | Waxed raw steel, blown opal glass LED |
| | tube, plated brass dimmer, black silicon |
| | wire |
| Dimensions | H113.7 Ø18.5 |
| ltem number | 2098 |

Eiffel Pendant Light | 1000

| Product | Eiffel Pendandt Light |
|-------------|----------------------------------------|
| Design | Krøyer Sætter Lassen |
| Color | Blackened Steel, Cream |
| Materials | Waxed raw steel / powder-coated metal |
| | rod, blown opal glass LED tube, plated |
| | brass dimmer, black silicon wire |
| Dimensions | L102.2 W4.5 D20 |
| Item number | 2105 + 2109, 1994 |
| | |











Online store inquiries shop@framacph.com

General inquiries frama@framacph.com

Retail requests and orders order@framacph.com

Press press@framacph.com

Business/partnership requests b2b@framacph.com

Project requests design@framacph.com

Claims claims@framacph.com

Accounting accounting@framacph.com

FRAMA Fredericiagade 57 DK 1310 Copenhagen K +45 3140 6030 CVR 35391355