
# Epoch Shelf 50 & 79 by Nina Bruun





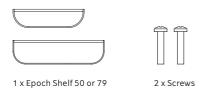
Congratulations on your new Epoch Shelf by Nina Bruun.

We hope you will enjoy using this item and follow these instructions to ensure correct installation. These instructions are provided for your safety.

It is important that the instructions are read carefully and completely before assembling.

2 MENU

#### COMPONENT OVERVIEW



#### IMPORTANT INFORMATION

#### **CAUTION**

Use screws and wall plugs that are suitable for the walls in your home. If you are uncertain as to which types of screws/wall plugs to use, you should ask your DIY store.

If the Epoch Shelf is mounted according to the assembly instruction and the recomendations of screws and wall plugs, Epoch Shelf 50 can handle up to 4 kg and Epoch Shelf 79 can handle up to 10 kg.

#### CARE AND MAINTENANCE

Please see care instructions on www.menuspace.com

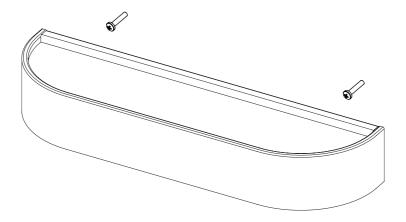
## Epoch Shelf, 50

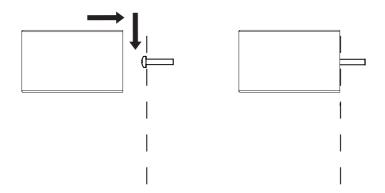


### Epoch Shelf, 79



4 MENU





7