MW11 CIRCULAR WALL TAPS

meir.°



 CHROME MW11-CH
 CHAMPAGNE MW11-BB
 TIGER BRONZE MW11-BB
 BRUSHED NICKEL MW11-PVDBN
 AVAILABLE FINISHES

 JRES
 SPECIFICATIONS

FEATURES

MATTE BLACK

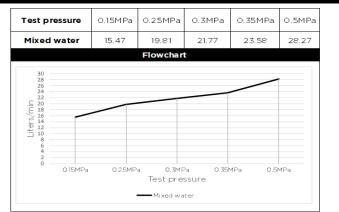
MW11

- 10 Year warranty
- Flow rate 20 L p/m
- European ceramic cartridge
- Solid brass construction
- Box Weight 0.8 kg

CARE

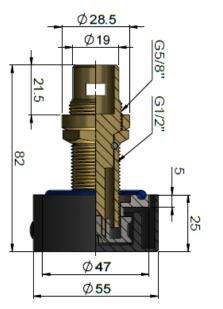
- Do not install tapware using any form of acetone silicones.
- Do not apply physical items (such as tools)directlytoproduct.
- Never use house-hold or commercial detergents, citrus based cleaners, or abrasive cleaners.
- Clean using a mild washing soap solution rinsed, and dry with a soft cloth.
- Check for any product defects before installation.
- Refer to the installation manual for correct installation.

FLOW RATE GRAPH

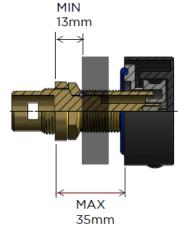


CREDENTIALS

• WaterMark AS/NZS 3718:2005



INSTALLATION TOLERANCE



EXPLODED VIEW

