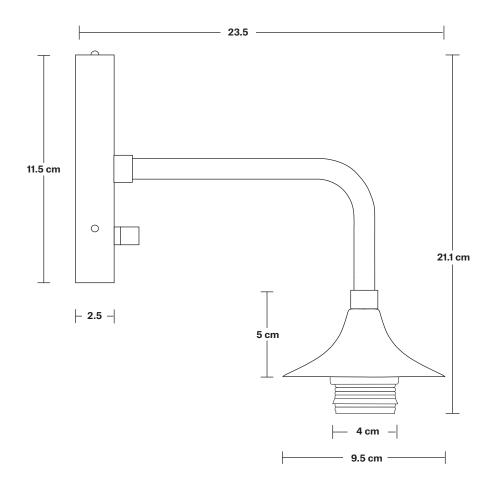
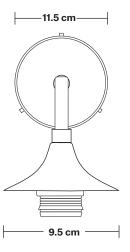


## Chelsea Dome Wall Light - 8 Inch

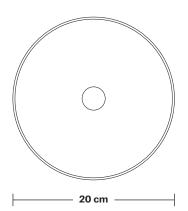
SPECIFICATIONS	INFORMATION	DIMENSIONS
We meet all UK and EU lighting and safety regulations.	PRODUCT CODE: CH-DWL8	H: 27 cm x W: 19.5 cm x D: 28 cm
Our products are hand finished to ensure an authentic vintage look and therefore the may vary slightly from those shown in the images.	FINISHES: Burgundy, Dark Blue, Sage Green, Turquoise, Yellow.	SHADE DIAMETER: 19.5 cm / 87.6"
		SHADE HEIGHT: 11 cm / 4.3"
	HOLDER FINISHES: Pewter, Black.	HOLDER DIAMETER: 9.5 cm / 3.7"
Bulb Required: Standard screw (E27) fitting, max 40W.	Ready to be installed, installation required.	- HOLDEN DIAWETEN. 9.3 CITY 3.7
	Wall mount screws not included.	HOLDER HEIGHT: 5.5 cm / 2.1"
WEIGHT: 0.97 kg	- vali mount sciews not included.	HOLDER WIDTH: 11.5 cm / 4.3"

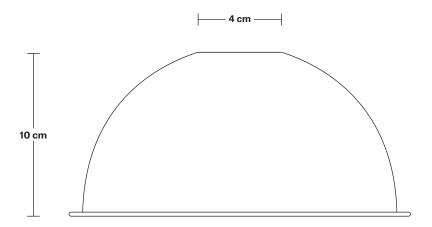




## Chelsea Wall Holder

## **SPECIFICATIONS** INFORMATION DIMENSIONS We meet all UK and EU lighting and PRODUCT CODE: CH-WL H: 21 cm x W: 11.5 cm x D: 23.5 cm safety regulations. HOLDER DIAMETER: 9.5 cm / 3.7" FINISHES: Brass, Pewter, Copper, Black, Shiny Bronze, Our products are hand finished to ensure an HOLDER HEIGHT: 5.5 cm / 2.1" authentic vintage look and therefore the may vary slightly from those shown in the images. Ready to be installed, installation required. HOLDER WIDTH: 11.5 cm / 4.3" Bulb Required: Standard screw (E27) fitting, max Wall mount screws not included. WEIGHT: 0.7 kg INDUSTVILLE





## Dome - 8 Inch

	INFORMATION	DIMENSIONS
e meet all UK and EU lighting and	PRODUCT CODE: D8-SO	H: 10 cm x W: 20 cm x D: 20 cm
	FINISHES: Burgundy, Dark Blue, Sage Green, Turquoise, Yellow.	SHADE DIAMETER: 20 cm / 8"
ur products are hand finished to ensure an uthentic vintage look and therefore the may vary ghtly from those shown in the images.		SHADE HEIGHT: 10 cm / 4"
ulb Required: Standard screw (E27) fitting, max bw.		
EIGHT: 0.4 kg		