

# 20 PRODUCT GUIDE



BRILLIANT FOR LIFE"



### **OUTDOOR COOKING**

### **GRILLS**

Mobile Grills	06
Mobile Grill Packages	07
Pro Series	12
Pro Series Packages	13
Club Series	17
Club Series Packages	18
Portable Grills	23
Towable Grills	24
MOBILE GRIDDLES	26
OUTDOOR KITCHEN	
Built-In Grills	28
Built-In Accessories	29
Hotel Series	30
GRILL ACCESSORIES	32
PIZZA OVENS	37
FRYERS & STEAMERS	41
MOBILE HANDWASHING	
Mobile Sinks	43
HEATERS	
Patio Heaters	46

# IT'S NOT A GRILL. IT'S A STAGE.

### **ARRIVES ASSEMBLED**

Every Crown Verity grill arrives at your door fully assembled. Simply unpack your grill, connect it to either natural gas or propane and start grilling.

### **POWER & EFFICIENCY**

Independent 15,000 BTU stainless steel burners allow the grill to reach full cooking temperature in less than six minutes. Plus the heat recovery while cooking will amaze you!

### **QUALITY MATERIALS**

Crown Verity grills are built to withstand the harshest environments. Every grill is constructed from the highest quality materials and features 18-gauge 304 stainless steel with a #4 finish, meaning your investment is truly built to last.

### **PRECISION & CONTROL**

Igniting the manual lighter tube acts as a pilot light, allowing you to turn burners on/off instantly. Get precise heat when and where you need it.

### **MAXIMUM MOBILITY**

Large, heavy-duty wheels and lockable casters make moving your Crown Verity a breeze.

Tapered legs and welded body construction ensure maximum strength and durability.

### **ACCESSORIZE WITH EASE**

Every Crown Verity grill is built ready to accept our full line of accessories. Add popular components like shelves, rotisseries and griddles at any time.





# MOBILE GRILLS

Designed to fit your clubhouse, restaurant, patio and practically everywhere in between.

# **MOBILE GRILLS**

Bring commercial kitchen performance outdoors.

30" CV-MCB-30



Cooking Surface: 28" L x 21" D Dimensions: 39" L x 28" D x 37" H Actual Weight: 127 lbs Shipping Weight: 197 lbs

**Burners:** 4 **BTUH:** 64,500

CV-MCB-30-LP CV-MCB-30-NG

**36"** CV-MCB-36



Cooking Surface: 34" L x 21" D Dimensions: 45" L x 28" D x 37" H

Actual Weight: 143 lbs Shipping Weight: 228 lbs

**Burners:** 5 **BTUH:** 79,500

CV-MCB-36-LP CV-MCB-36-NG

48" CV-MCB-48



Cooking Surface: 46" L x 21" D Dimensions: 57" L x 28" D x 37"H

Actual Weight: 176 lbs Shipping Weight: 269 lbs

**Burners:** 7 **BTUH:** 114,000

CV-MCB-48-LP CV-MCB-48-NG

60" CV-MCB-60



Cooking Surface: 58" L x 21" D Dimensions: 70" L x 28" D x 37" H

Actual Weight: 215 lbs Shipping Weight: 313 lbs

**Burners:** 8 **BTUH:** 129,000

CV-MCB-60-LP CV-MCB-60-NG

✓CV-MCB-72



Cooking Surface: 70" L x 21" D Dimensions: 82" L x 28" D x 37" H

Actual Weight: 253 lbs Shipping Weight: 373 lbs

**Burners:** 10 **BTUH:** 159,000

CV-MCB-72-LP CV-MCB-72-NG

For all accessories, see page 32



# **MOBILE GRILL PACKAGES**

Packages designed with the chef in mind.

30"

CV-MCB-30PKG



Cooking Surface:  $28" L \times 21" D$ Dimensions:  $47" L \times 28" D \times 53" H$ 

Actual Weight: 150 lbs Shipping Weight: 227 lbs

**Burners:** 4 **BTUH:** 64,500

CV-MCB-30PKG-LP CV-MCB-30PKG-NG

Includes: Removable Shelf, BBQ Cover, Bun Rack & Roll Dome

36"

CV-MCB-36PKG



Cooking Surface:  $34" L \times 21" D$ Dimensions:  $53" L \times 28" D \times 53" H$ 

Actual Weight: 143 lbs Shipping Weight: 228 lbs

**Burners:** 5 **BTUH:** 79,500

CV-MCB-36PKG-LP CV-MCB-36PKG-NG

Includes: Removable Shelf, BBQ Cover,

Bun Rack & Roll Dome

**4**8"

CV-MCB-48PKG



Cooking Surface: 46" L x 21" D Dimensions: 69" L x 28" D x 53"H

Actual Weight: 168 lbs Shipping Weight: 269 lbs

**Burners:** 7 **BTUH:** 114,000

CV-MCB-48PKG-LP CV-MCB-48PKG-NG

Includes: Roll Dome & Bun Rack, BBQ

Cover, & Roll Dome

For all accessories, see page 32

# MOBILE GRILL ROLL DOME PACKAGES

Packages designed with the chef in mind.

30"

CV-MCB-30RDP



Cooking Surface: 28" L x 21" D Dimensions: 39" L x 28" D x 53" H

Actual Weight: 168 lbs Shipping Weight: 238 lbs

**Burners:** 4 **BTUH:** 64,500

CV-MCB-30RDP-LP CV-MCB-30RDP-NG

Includes: Roll Dome & Bun Rack

**36"**CV-MCB-36RDP



Cooking Surface: 34" L x 21" D Dimensions: 45" L x 28" D x 53" H

Actual Weight: 185 lbs Shipping Weight: 286 lbs

**Burners:** 5 **BTUH:** 79,500

CV-MCB-36RDP-LP CV-MCB-36RDP-NG

Includes: Roll Dome & Bun Rack

**48"**CV-MCB-48RDP



Cooking Surface: 46" L x 21" D Dimensions: 57" L x 28" D x 53" H

Actual Weight: 229 lbs Shipping Weight: 322 lbs

**Burners:** 7 **BTUH:** 114,000

CV-MCB-48RDP-LP CV-MCB-48RDP-NG

Includes: Roll Dome & Bun Rack

60"
CV-MCB-60RDP

CV- MCB-60-1RD



Cooking Surface: 58" L x 21" D Dimensions: 70" L x 28" D x 53" H

Actual Weight: 297 lbs Shipping Weight: 395 lbs

Burners: 8 BTUH: 129,000 CV-MCB-60RDP-LP CV-MCB-60RDP-NG

Includes: 2x 30" Roll Dome & Bun Racks

CV-MCB-60-1RDP-LP CV-MCB-60-1RDP-NG

Includes: 1 x 60" Roll Dome & Bun Racks

**72"**CV-MCB-72RDP



Cooking Surface: 70" L x 21" D Dimensions: 82" L x 28" D x 53" H

Actual Weight: 343 lbs Shipping Weight: 463 lbs

**Burners:** 10 **BTUH:** 159,000

CV-MCB-72RDP-LP CV-MCB-72RDP-NG

Includes: Roll Domes & Bun Racks

For all accessories, see page 32



# MOBILE GRILL ROLL DOME/WINDGUARD PACKAGES

60"

CV- MCB-60RWP



Cooking Surface: 58" L x 21" D Dimensions: 70" L x 28" D x 53" H

Actual Weight: 297 lbs Shipping Weight: 395 lbs

**Burners:** 8 **BTUH:** 129,000

CV-MCB-60-RWP-LP CV-MCB-60-S150/100-RWP CV-MCB-60-SI-BULK-RWP CV-MCB-60RWP-NG

Includes: Roll Dome, Bun Rack & Windguard

**72"**CV- MCB-72RWP



Cooking Surface: 70" L x 21" D Dimensions: 82" L x 28" D x 53" H

Actual Weight: 343 lbs Shipping Weight: 463 lbs

**Burners:** 10 **BTUH:** 159,0000

CV-MCB-72RWP-LP CV-MCB-72-S150/100-RWP CV-MCB-72-S-BULK-RWP CB-MCB-72RWP-NG

Includes: Roll Dome, Bun Rack & Windguard

For all accessories, see page 32

# MOBILE GRILL ROLL DOME/GRIDDLE PACKAGES

60"

CV- MCB-60RGP



Cooking Surface:  $58"L \times 21"D$ Dimensions:  $70"L \times 28"D \times 53"H$ 

Actual Weight: 297 lbs Shipping Weight: 395 lbs

Burners: 8 BTUH: 129,000 CV-MCB-60-RGP-LP CV-MCB-60-S10/100-RGP CV-MCB-60-SI-BULK-RGP CV-MCB-60RGP-NG

Includes: Roll Dome, Bun Rack & Griddle and cooking grids

**72"**CV-MCB-72RGP



Cooking Surface: 70" L x 21" D Dimensions: 82" L x 28" D x 53" H

Actual Weight: 343 lbs Shipping Weight: 463 lbs

**Burners:** 10 **BTUH:** 159,0000

CV-MCB-72RGP-LP CV-MCB-72-S150/100-RGP CV-MCB-72-S-BULK-RGP CB-MCB-72RGP-NG

Includes: Roll dome, Bun Rack & Griddle and cooking grids

For all accessories, see page 32

## **MOBILE GRILL WINDGUARD PACKAGES**

Packages designed with the chef in mind.

**30"** CV-MCB-30WGP



Cooking Surface: 28" L x 21" D Dimensions: 39" L x 28" D x 47" H Actual Weight: 137 lbs Shipping Weight: 272 lbs

**Burners:** 4 **BTUH:** 64,500

CV-MCB-30WGP-LP CV-MCB-30WGP-NG

Includes: 1 x 30" Windguard

**36"**CV- MCB-36WGP



Cooking Surface: 34" L x 21" D Dimensions: 45" L x 28" D x 47" H Actual Weight: 220 lbs Shipping Weight: 318 lbs

**Burners:** 5 **BTUH:** 79,500

CV-MCB-36WGP-LP CV-MCB-36WGP-NG

Includes: 1 x 36" Windguard

**48"** CV-MCB-48WGP



Cooking Surface: 46" L x 21" D Dimensions: 57" L x 28" D x 47"H


Actual Weight: 190 lbs Shipping Weight: 283 lbs

**Burners:** 7 **BTUH:** 114,000

CV-MCB-48WGP-LP CV-MCB-48WGP-NG

Includes: 1 x 48" Windguard

**60"** CV-MCB-60WGP



Cooking Surface: 58" L x 21" D Dimensions: 70" L x 28" D x 47" H

Actual Weight: 235 lbs Shipping Weight: 333 lbs

**Burners:** 8 **BTUH:** 129,000

CV-MCB-60WGP-LP CV-MCB-60WGP-NG

Includes: 2 x 30" Windguards

**72"** CV-MCB-72WGP



Cooking Surface: 70" L x 21" D Dimensions: 82" L x 28" D x 47" H

Actual Weight: 277 lbs Shipping Weight: 397 lbs

**Burners:** 10 **BTUH:** 159,000

CV-MCB-72WGP-LP CV-MCB-72WGP-NG

Includes: 2 x 36" Windguards

For all accessories, see page 32



### **PRO SERIES**

Designed for the catering and rental markets, our Pro Series Grills are reinforced with an extra crash bar and handles for maximum durability.

48" CV-RCB-48



Cooking Surface: 46" L x 21" D Dimensions: 57" L x 28" D x 37" H Actual Weight: 177 lbs Shipping Weight: 275 lbs

**Burners:** 7 **BTUH:** 114,000

CV-RCB-48-LP CV-RCB-48-SI50/100 CV-RCB-48-SI-BULK

#### Note:

\*SI50/100 is for 50 to 100lbs tanks \*SI-BULK is for BULK Propane

60" CV-RCB-60




Cooking Surface: 58" L x 21" D Dimensions: 70" L x 28" D x 37" H Actual Weight: 220 lbs

Shipping Weight: 320 lbs Burners: 8 BTUH: 129.000 CV-RCB-60-LP CV-RCB-60-SI50/100 CV-RCB-60-SI-BULK

#### Note:

\*SI50/100 is for 50 to 100lbs tanks \*SI-BULK is for BULK Propane

**72**" CV-RCB-72



Cooking Surface: 70" L x 21" D Dimensions: 82" L x 28" D x 37" H

Actual Weight: 263 lbs Shipping Weight: 383 lbs

**Burners:** 10 **BTUH:** 159,000

CV-RCB-72-LP CV-RCB-72-SI50/100 CV-RCB-72-SI-BULK

#### Note

\*SI50/100 is for 50 to 100lbs tanks \*SI-BULK is for BULK Propane

### **POPULAR ACCESSORIES**

See page 24 for full details



**End Shelf** 

**CV-RES** 



Steam Pan Adaptor (Pans not included) CV-SPA



Removable Griddle

**CV-PGRID** 

For all accessories, see page 32

# PRO SERIES ROLL DOME PACKAGES

Create a Pro Series Package and elevate your customers grilling offering.

**48"**CV-RCB-48RDP



Cooking Surface: 46" L x 21" D Dimensions: 57" L x 28" D x 53" H Actual Weight: 230 lbs Shipping Weight: 328 lbs

**Burners:** 7 **BTUH:** 114,000

CV-RCB-48RDP-LP CV-RCB-48RDP-SI50/100 CV-RCB-48RDP-SI-BULK

Includes: Roll Dome & Bun Rack

Note:

\*SI50/100 is for 50 to 100lbs tanks \*SI-BULK is for BULK Propane

60"
CV-RCB-60RDP





Cooking Surface: 58" L x 21" D Dimensions: 70" L x 28" D x 53" H Actual Weight: 302 lbs

Shipping Weight: 402 lbs

Burners: 8 BTUH: 129,000 CV-RCB-60RDP-LP CV-RCB-60RDP-SI50/100 CV-RCB-60RDP-SI-BULK

Includes: 2x30" Roll Domes & Bun Racks

CV-RCB-60-1RDP-LP CV-RCB-1RDP-SI50/100 CV-RCB-1RDP-SI-BULK

Includes: 1x60" Roll Dome and Bun Rack

**72"**CV-RCB-72RDP



Cooking Surface: 70" L x 21" D Dimensions: 82" L x 28" D x 53" H

Actual Weight: 353 lbs Shipping Weight: 473 lbs

**Burners:** 10 **BTUH:** 159,000

CV-RCB-72RDP-LP CV-RCB-72RDP-SI50/100 CV-RCB-72RDP-SI-BULK

Includes: 2x36" Roll Domes & Bun Racks

### Note:

\*SI50/100 is for 50 to 100lbs tanks \*SI-BULK is for BULK Propane

### **POPULAR ACCESSORIES**

See pages 24 for full details



**Removable Griddle Plate** 

CV-G2022



**BBQ Cover** 

CV-BC



Rotisserie

CV-RT

For all accessories, see page 32

# PRO SERIES WINDGUARD PACKAGES

Create a Pro Series Package and elevate your customers Grilling offering.

**48"**CV-RCB-48WGP



Cooking Surface: 46" H x 21" D Dimensions: 57" L x 28" D x 47" H Actual Weight: 205 lbs Shipping Weight: 253 lbs

**Burners:** 7 **BTUH:** 114,000

CV-RCB-48WGP-LP CV-RCB-48WGP-SI50/100 CV-RCB-48WGP-SI-BULK

Includes: 1 x 48" Windguard

Note:

\*SI50/100 is for 50 to 100lbs tanks \*SI-BULK is for BULK Propane

60"
CV-RCB-60WGP



Cooking Surface:  $58"L \times 21"D$ Dimensions:  $70"L \times 28"D \times 47"H$ 

Actual Weight: 260 lbs Shipping Weight: 340 lbs


Burners: 8 BTUH: 129,000 CV-RCB-60WGP-LP CV-RCB-60WGP-SI50/100 CV-RCB-60WGP-SI-BULK

Includes: 2 x 30" Windguards

Note:

\*SI50/100 is for 50 to 100lbs tanks \*SI-BULK is for BULK Propane

**72"** CV-RCB-72WGP



Cooking Surface: 70" L x 21" D Dimensions: 82" L x 28" D x 47" H Actual Weight: 311 lbs

Shipping Weight: 411 lbs

**Burners:** 10 **BTUH:** 159,000

CV-RCB-72WGP-LP CV-RCB-72WGP-SI50/100 CV-RCB-72WGP-SI-BULK

Includes: 2 x 36" Windguards

Note:

\*SI50/100 is for 50 to 100lbs tanks \*SI-BULK is for BULK Propane

For all accessories, see page 32

# PRO SERIES ROLL DOME/WINDGUARD PACKAGES

60" CV-RCB-60RWP



Cooking Surface: 58" L x 21" D Dimensions: 70" L x 28" D x 53" H Actual Weight: 260 lbs Shipping Weight: 340 lbs

**Burners:** 8 **BTUH:** 129,000

CV-RCB-60RWP-NG CV-RCB-60RWP-S150/100 CV-RCB-60RWP-SI-BULK

Includes: Roll Dome & Windguard

#### Note:

\*SI50/100 is for 50 to 100lbs tanks \*SI-BULK is for BULK Propane

**72**" CV-RCB-72RWP



Cooking Surface: 70" L x 21" D Dimensions: 82" L x 28" D x 53" H Actual Weight: 311 lbs Shipping Weight: 411 lbs

**Burners:** 10 **BTUH:** 159,000

CV-RCB-72-RWP CV-RCB-72RWP-S150/101 CV-RCB-72RWP-SI-BULK

Includes: Roll Dome & Windguard

#### Note:

\*SI50/100 is for 50 to 100lbs tanks \*SI-BULK is for BULK Propane

# PRO SERIES ROLL DOME/GRIDDLE PACKAGES

60" CV-RCB-60RGP



Cooking Surface: 58" L x 21" D Dimensions: 70" L x 28" D x 53" H Actual Weight: 360 lbs Shipping Weight: 440 lbs

**Burners:** 8 **BTUH:** 129,000

CV-RCB-60RGP-NG CV-RCB-60RGP-S150/100 CV-RCB-60RGP-SI-BULK

Includes: Roll Dome, Bunrack & Griddle

#### Note:

\*SI50/100 is for 50 to 100lbs tanks \*SI-BULK is for BULK Propane

**72"** CV-RCB-72RGP



Cooking Surface: 70" L x 21" D Dimensions: 82" L x 28" D x 53" H Actual Weight: 411 lbs Shipping Weight: 490 lbs

**Burners:** 10 **BTUH:** 159,000

CV-RCB-72-RGP CV-RCB-72RGP-S150/101 CV-RCB-72RGP-SI-BULK

Includes: Roll Dome & Bunrack & Griddle

#### Note:

\*SI50/100 is for 50 to 100lbs tanks \*SI-BULK is for BULK Propane

### **CLUB SERIES**

Our Club Series Grills feature either two 30-lb horizontal propane tanks, or propane cart and two 50-lb tanks to facilitate easy use in a buffet line and maximize mobility.

48" CV-CCB-48



Cooking Surface: 46" L x 21" D

Dimensions: 57" L x 28" D x 37" H

Actual Weight: 238 lbs Shipping Weight: 320 lbs

**Burners:** 7 **BTUH:** 114,000

CV-CCB-48-LP

60" CV-CCB-60



Cooking Surface:  $58"L \times 21"D$ Dimensions:  $70"L \times 28"D \times 37"H$ 

Actual Weight: 286 lbs Shipping Weight: 348 lbs

**Burners:** 8 **BTUH:** 129,000

CV-CCB-60-LP

**72"**CV-CCB-72



Cooking Surface: 70" L x 21" D Dimensions: 82" L x 28" D x 37" H

Actual Weight: 334 lbs Shipping Weight: 422 lbs

**Burners:** 10 **BTUH:** 159,000

CV-CCB-72-LP

60" CV-MCC-60



Cooking Surface: 58" L x 21" D Dimensions: 70" L x 28" D x 37" H

Actual Weight: 398 Shipping Weight: 535 lbs

Burners: 8 BTUH: 129,000 CV-MCC-60-LP

Includes: Remote propane cart RPS486072, 2-50 lb propane cylinders CYL-50 & 2-25' hoses

**CV-MCC-72** 



Cooking Surface: 70" L x 21" D Dimensions: 82" L x 28" D x 37" H

Actual Weight: 436 lbs Shipping Weight: 595 lbs

**Burners:** 10 **BTUH:** 159,000

CV-MCC-72-LP

Includes: Remote propane cart RPS486072, 2-50 lb propane cylinders CYL-50 & 2-25' hoses with quick disconnect

For all accessories, see page 32

### **CLUB SERIES PACKAGES**

Package the MCC Series and rely on hours of heat for longer days and nights of cooking and entertaining.

# **60"** CV-MCC-60WGP



Cooking Surface: 58" L x 21" D Dimensions: 70" L x 28" D x 47" H Actual Weight: 418 lbs Shipping Weight: 555 lbs

**Burners:** 8 **BTUH:** 129,000

### CV-MCC-60WGP-LP

Includes: 2 x 30" Windguards, Remote propane cart RPS486072, 2-50 lb propane cylinders CYL-50 & 2-25' hoses

## 72"





Cooking Surface: 70" L x 21" D Dimensions: 82" L x 28" D x 47" H Actual Weight: 460 lbs Shipping Weight: 619 lbs

**Burners:** 10 **BTUH:** 159,000

#### CV-MCC-72WGP-LP

Includes: 2 x 36" Windguards, Remote propane cart RPS486072, 2-50 lb propane cylinders CYL-50 & 2-25' hoses with quick disconnect

# 60"





Cooking Surface: 58" L x 21" D Dimensions: 70" L x 28" D x 53" H

Actual Weight: 480 lbs Shipping Weight: 619 lbs

**Burners:** 8 **BTUH:** 129,000

### CV-MCC-60RDP-LP

Includes:Roll Domes & Bun Racks, Remote propane cart RPS486072, 2-50 lb propane cylinders CYL-50 & 2-25' hoses

### **72"** CV-MCC-72-RDP



Cooking Surface: 70" L x 21" D Dimensions: 82" L x 28" D x 53" H

Actual Weight: 526 lbs Shipping Weight: 685 lbs

**Burners:** 10 **BTUH:** 159,000

### CV-MCC-72RDP-LP

Includes: Roll Domes & Bun Racks, Remote propane cart RPS486072, 2-50 lb propane cylinders CYL-50 & 2-25' hoses with quick disconnect

For all accessories, see page 32

Note: Please specify natural gas or propane when ordering. All gas units shipped c/w hose and regulator(s), except built-in units, which are shipped with regulator only.

# **CLUB SERIES WINDGUARD PACKAGES**

Two 30-lb propane tanks and the addition of wind guards or roll domes with bun racks will keep your customers hungry for more.

**48"** CV-CCB-48WGP



Cooking Surface: 46"L x 21" D Dimensions: 57" L x 28" D x 47" H Actual Weight: 263 lbs Shipping Weight: 335 lbs

**Burners:** 7 **BTUH:** 114,000

CV-CCB-48WGP-LP

Includes: 1 x 48" Windguard

60"
CV-CCB-60WGP



Cooking Surface: 58"L x 21" D Dimensions: 70" L x 28" D x 47" H

Actual Weight: 286 lbs Shipping Weight: 346 lbs

**Burners:** 8 **BTUH:** 129,000

**CV-CCB-60WGP-LP** 

Includes: 2 x 30" Windguards

**72"** CV-CCB-72WGP



Cooking Surface: 70" L x 21" D Dimensions: 82" L x 28" D x 47" H

Actual Weight: 334 lbs Shipping Weight: 442 lbs

**Burners:** 10 **BTUH:** 159,000

CV-CCB-72WGP-LP

Includes: 2 x 36" Windguards

For all accessories, see page 32

# **CLUB SERIES ROLL DOME PACKAGES**

48"

CV-CCB-48RDP



Cooking Surface:  $46"L \times 21"D$ Dimensions:  $56"L \times 28"D \times 53"H$ 

Actual Weight: 291 lbs Shipping Weight: 373 lbs

**Burners:** 7 **BTUH:** 114,000

CV-CCB-48RDP-LP

Includes: Roll Dome & Bun Rack

**60**"

CV-CCB-60RDP



Cooking Surface: 58" L x 21" D Dimensions: 70" L x 28" D x 53" H

Actual Weight: 368 lbs Shipping Weight: 430 lbs

**Burners:** 8 **BTUH:** 129,000

CV-CCB-60RDP-LP

Includes: 2 x 30" Roll Domes & Bun Racks

CV-CCB-72RDP



Cooking Surface: 70" L x 21" D Dimensions: 82" L x 28" D x 53" H

Actual Weight: 424 lbs Shipping Weight: 512 lbs

**Burners:** 10 **BTUH:** 159,000

CV-CCB-72RDP-LP

Includes: 2x 36" Roll Domes & Bun Racks

For all accessories, see page 32

# CLUB SERIES ROLL DOME/WINDGUARD PACKAGES

60"
CV-CCB-60RWP



Cooking Surface: 58" L x 21" D Dimensions: 70" L x 28" D x 53" H Actual Weight: 306 lbs

Shipping Weight: 368 lbs

**Burners:** 8 **BTUH:** 129,000

CV-CCB-60RWP

Includes: Roll Dome & Windguard

72"





Cooking Surface: 70" L x 21" D Dimensions: 82" L x 28" D x 53" H

Actual Weight: 358 lbs Shipping Weight: 446 lbs

**Burners:** 10 **BTUH:** 159,000

CV-CCB-72RWP

Includes: Roll Dome & Windguard

# **CLUB SERIES ROLL DOME/GRIDDLE PACKAGES**

60"



Cooking Surface: 58" L x 21" D **Dimensions:** 70" L x 28" D x 53" H Actual Weight: 368 lbs Shipping Weight: 430 lbs

Burners: 8 BTUH: 129,000 CV-CCB-60RGP

Includes: Roll Dome & Griddle

CV-CCB-72RGP



Cooking Surface: 70" L x 21" D Dimensions: 82" L x 28" D x 53" H

Actual Weight: 424lbs Shipping Weight: 512 lbs

Burners: 10 **BTUH:** 159,000 CV-CCB-72RGP

Includes: Roll Dome & Griddle

# **PORTABLE GRILLS**

Perfect for catering and rental applications, our Portable Grills are stackable for easy storage and transport.

**36"** CV-PCB-36



Cooking Surface:  $34" L \times 21" D$ Dimensions:  $42 \frac{1}{4}" L \times 26 \frac{1}{2}" D \times 15 \frac{3}{4}" H$ 

Actual Weight: 107 lbs Shipping Weight: 192 lbs

**Burners:** 5 **BTUH:** 79,500

CV-PCB-36-LP

60"

CV-PCB-60



Cooking Surface: 58" L x 21" D

Dimensions: 66 1/2" L x 26 1/2" D x 15 3/4" H

Actual Weight: 171 lbs Shipping Weight: 269 lbs

**Burners:** 8 **BTUH:** 129,000

CV-PCB-60-LP

### **CHARCOAL GRILL**

60"

CV-BM-60



Cooking Surface: 60" L x 24" D

Dimensions: 72" L x 24" D x 31" H

**Actual Weight:** 127 lbs **Shipping Weight:** 184 lbs

· High heat finish

· Adjustable nickel plated cooking grate

• Removable legs with casters

• 14 gauge cold rolled steel

CV-BM-60

CV-BMC

BMC Cover



### **OPTIONS FOR PORTABLE GRILLS**



**Roll Dome** 

CV-RD



Windguard

CV-WG



Removable Stainless-Steel Griddle Pan CV-SP1423

For all accessories, see page 32

Note: Please specify natural gas or propane when ordering. All gas units shipped c/w hose and regulator(s), except built-in units, which are shipped with regulator only.

### **TOWABLE GRILLS**

Mounted on a trailer with optional storage compartments; perfect for tailgating, renting or catering. A truly movable feast!

48" cv-tg-1



Cooking Surface: 46" L x 21" D Dimensions: 69" L x 124" D x 52" H Actual Weight: 852 lbs Shipping Weight: 1150 lbs

**Burners:** 6 **BTUH:** 99,000

CV-TG-1-LP

Includes: Two insulated storage compartments. Dimensions: 42" L x 19" D x 15"H

**48"** CV-TG-2



Cooking Surface: 46" L x 21" D Dimensions: 69" L x 124" D x 52" H Actual Weight: 652 lbs Shipping Weight: 950 lbs

Burners: 6 BTUH: 99,000 CV-TG-2-LP

**48**" cv-tg-4



Cooking Surface: 46"Lx21"DDimensions: 69"Lx155"Dx52"H

Actual Weight: 1050 lbs Shipping Weight: 1400 lbs

**Burners:** 6 **BTUH:** 99,000

CV-TG-4-LP

Includes: Two insulated storage compartments and an on demand hot water hand washing sink.. Dimensions:

42" L x 19" D x 15"H

### **OPTIONS FOR TG GRILLS**





**SINK PKG** 

CV-SINK PKG Sink package
CV-RT-48-BI Rotisseries

CV-ABR-48 Adjustable bun rack
CV-SPK Steam pan kit for TG-1. Pans not included

CV-CYL-30 30 lb propane tank. 2 required

For all accessories, see page 32

Note: All trailers conform to all applicable motor vehicle safety standards. Grill is NSF, AGA, CGA or equal approved. Removable Tongue, 2" ball. 13" tires.

# MOBILE GRIDDLES

Feel the sizzle with a Crown Verity mobile griddle! Maximize value and easily convert to a charbroiler by adding optional cooking grates.

# **MOBILE GRIDDLES**

Feel the sizzle with a Crown Verity Mobile Griddle! Maximize value and easily convert to a charbroiler by adding optional cooking grates.

**30"** CV-MG-30



Cooking Surface: 28" L x 21" D Dimensions: 39" L x 28" D x 431/2" H

Actual Weight: 168 lbs Shipping Weight: 272 lbs

**Burners:** 4 **BTUH:** 64,500

CV-MG-30-LP CV-MG-30-NG

**36"** CV-MG-36



Cooking Surface:  $34'' L \times 21'' D$ Dimensions:  $45'' L \times 28'' D \times 431/2'' H$ 

Actual Weight: 220 lbs Shipping Weight: 318 lbs

**Burners:** 5 **BTUH:** 79,500

CV-MG-36-LP CV-MG-36-NG

**48"** CV-MG-48



Cooking Surface:  $46" L \times 21" D$ Dimensions:  $57" L \times 28" D \times 431/2" H$ 

Actual Weight: 288 lbs Shipping Weight: 389 lbs

**Burners:** 7 **BTUH:** 114,000

CV-MG-48-LP CV-MG-48-NG

60" CV-MG-60



Cooking Surface: 58" L x 21" D Dimensions: 70" L x 28" D x 431/2" H

Actual Weight: 348 lbs Shipping Weight: 463 lbs

**Burners:** 8 **BTUH:** 129,000

CV-MG-60-LP CV-MG-60-NG



Cooking Surface:  $70'' L \times 21'' D$ Dimensions:  $82'' L \times 28'' D \times 431/2'' H$ 

Actual Weight: 417 lbs Shipping Weight: 555 lbs

**Burners:** 10 **BTUH:** 159,000

CV-MG-72-LP CV-MG-72-NG

For all accessories, see page 32

# OUTDOOR KITCHEN

Bring the performance of your commercial kitchen outdoors with a Crown Verity.

## **BUILT-IN GRILL**

Every unit comes with detailed construction specs to make design and installation a breeze.

30"

CV-BI-30PKG



Cooking Surface: 28" L x 21" D

Actual Dimensions: 33.5"L x 26.5"D x 30"H

Actual Weight: 181 lbs Shipping Weight: 255 lbs

Shipping Dimensions: 44" L x 32" D x 45" H

Burners: 4 **BTUH:** 64,500

Cut Out Dimensions: 31 5/8"L x 12 1/8"H x 23"D installation

CV-BI-30PKG-LP CV-BI-30PKG-NG

Includes: Roll Dome, Bun Rack & BBQ Cover

Note:

Please refer to cut out dimensions for

CV-BI-36PKG



Cooking Surface: 34" L x 21" D

Actual Dimensions: 39.5"L x 26.5" D x 30" H

Actual Weight: 202 lbs Shipping Weight: 290 lbs

Shipping Dimensions: 50" L x 32" D x 45" H

Burners: 5 BTUH: 79.500

Cut Out Dimensions: 37 5/8"L x 12 1/8"H x 23"D

CV-BI-36PKG-LP CV-BI-36PKG-NG

Includes: Roll Dome, Bun Rack & BBQ Cover

Please refer to cut out dimensions for

installation

CV-BI-48PKG



Cooking Surface: 46" L x 21" D

Actual Dimensions: 53" L x 26.5" D x 30" H

Actual Weight: 248 lbs Shipping Weight: 351 lbs

Shipping Dimensions: 62" L x 32" D x 45" H

Burners: 7 **BTUH:** 114,000

Cut Out Dimensions: 37 5/8"L x 12 1/8"H x 23"D

CV-BI-48PKG-LP CV-BI-48PKG-NG

Includes: Roll Dome, Bun Rack & BBQ Cover

Note:

Please refer to cut out dimensions for

installation

CV-BI-48-2-PKG



Cooking Surface: 46" L x 21" D

Actual Dimensions: 511/2" L x 26.5" D x 30" H

Actual Weight: 410 lbs Shipping Weight: 500 lbs

Shipping Dimensions: 62" L x 32" D x 45" H

Burners: 6 BTUH: 99,000

**Cut Out Dimensions:** 37 5/8"L x 12 1/8"H x 23"D

CV-BI-48-2PKG-LP CV-BI-48-2PKG-NG

Includes: 2x24" Roll Domes, Bun Racks &

**BBQ** Cover

Note:

Please refer to cut out dimensions for

installation

For all accessories, see pages 32

# **BUILT-IN ACCESSORIES**

	Model	Description	Dimensions	Weight
	ES-VD2	Vertical door, 304 stainless steel construction, reversible hinge & double wall construction	20.055"L x 16.094"H	9 lbs
	ES-HD2-30 ES-HD2-36 ES-HD2-48	304 stainless steel, double walled construction	33.42" L x 17.853" H 39.42"L x 17.853" H 52.82 "L x 17.853" H	12 lbs
	CV-2D1 CV-3D1	2 drawer compartment, 304 stainless steel construction 3 drawer compartment, 304 stainless steel construction	20.055"H x 20.25"D x 16.904"V 27"H x 20.25"D x 16.904"W	V 60 lbs 60 lbs
	CV-PD1 CV-GD1	Propane compartment, 304 stainless steel construction Garbage compartment, 304 stainless steel construction	27"H x 20.25"D x 16.904"W 27"H x 20.25"D x 16.904"W	45 lbs 45 lbs
	ES-SD2-36 ES-SD2-48	Storage drawer, 304 stainless steel construction Storage drawer, 304 stainless steel construction Storage drawer, 304 stainless steel construction	33.421"L x 23.75" D x 12.485"H 39.421"L x 23.75" D x 12.485"H 52.821"L x 23.75" D x 12.485"H	
	CV-IC1	Ice chest, 304 stainless steel construction, insulated compartment with easy draining	26.25" L x 25.5" D x 11.25" H	62 lbs
CHESTER	CV-RF1	Built-in refrigerator, 304 stainless steel construction	26.25" L x 25.5" D x 11.25" H	79 lbs
3 3	ES-SEB-B12-LP ES-SEB-B12-NG	Stainless steel side burner for BI models only; 15,000 BTU, NG or LPG Note: Hose & regulator not included	27"D X 15" W X 11.75"H	22 lbs

## **HOTEL SERIES**

Commercial performance with beautiful finishes across both Cart and Island Grills...

30"

CV-MBI-30



Cooking Surface: 28" L x 21" D **Dimensions:** 58.892" L x 31.15" D x 53" H

Actual Weight: 310 lbs Shipping Weight: 360 lbs

**Burners: 4 BTUH:** 64,500

CV-MBI-30-LP CV-MBI-30-NG

Includes: Roll Dome, End Shelves, Bun Rack, Outdoor Cover

36"

CV-MBI-36



Cooking Surface: 34" L x 21" D **Dimensions:** 63.391" L x 31.15" D x 53" H

Actual Weight: 345 lbs Shipping Weight: 440 lbs

Burners: 5 **BTUH:** 79,500

CV-MBI-36-LP CV-MBI-36-NG

Includes: Roll Dome, End Shelves, Bun Rack, Outdoor Cover

30" CV-MBI-30I



Cooking Surface: 28" L x 21" D **Dimensions:** 67.205" L x 31.15" D x 53" H

Actual Weight: 340 lbs Shipping Weight: 410 lbs

**Burners:** 4 **BTUH:** 64,500

CV-MBI-30I-LP CV-MBI-30I-NG

Includes: Roll Dome, Bun Rack, Side Burner, Outdoor Cover

36"





Cooking Surface: 28" L x 21" D **Dimensions:** 73.205" L x 31.15" D x 53" H

Actual Weight: 370 lbs Shipping Weight: 440 lbs

Burners: 5 **BTUH:** 79,500

CV-MBI-36I-LP CV-MBI-36I-NG

Includes: Roll Dome, Bun Rack, Side Burner, Outdoor Cover

For all accessories, see page 32

Note: Please specify natural gas or propane when ordering. All gas units shipped c/w hose and regulator(s), except built-in units, which are shipped with regulator only.

Get the most out of your Crown Verity cooking experience with professionally designed accessories.

	Model	Description	Dimensions	Weight	#req'd
		Roll dome for:			
	CV-RD-24	48" Built-in grill model	24"L x 23"D x 16"H	38 lbs	1 or 2
mpm	CV-RD-30	All 30" and ½ of all 60" Grill Models	30" L x 23" D x 16" H	41 lbs	1 or 2
0	CV-RD-36/72	All 36" and ½ of all 72" Grill Models	36" L x 23" D x 16" H	45 lbs	1 or 2
	CV-RD-48	All 48" Grill Models	48" L x 23" D x 16" H	53 lbs	1
	CV-RD-60	All 60" Grill Models	61" L x 23" D x 16" H	80 lbs	1
		S.S. adjustable bun rack assembly for:			
100	CV-ABR-30	RD-30	9 1/4" W	9 lbs	1 or 2
	CV-ABR-36/72	RD-36/72	9 1/4" W	11 lbs	1 or 2
100	CV-ABR-48	RD-48	9 1/4" W	15 lbs	1
	CV-ABR-60	RD-60	9 1⁄4" W	20 lbs	1
	CV-RES	S.S. removale end shelf	14" W x 23" D	8 lbs	1 or 2
		Removable front shelf for:			
	CV-RFS-30	All 30" Grill Models, except the RCB and PCB series	9 1⁄2" D	7 lbs	1
	CV-RFS-36	All 36" Grill Models, except the RCB and PCB series	9 1⁄2" D	9 lbs	1
A STATE OF	CV-RFS-48	All 48" Grill Models, except the RCB and PCB series	9 ½" D	11 lbs	1
	CV-RFS-60	All 60" Grill Models, except the RCB and PCB series	9 1/2" D	13 lbs	1
	CV-RFS-72	All 72" Grill Models, except the RCB and PCB series	9 1⁄2" D	16 lbs	1
		Windguard for:			
	CV-WG-30/60	All 30" and ½ of all 60" Grill Models		10 lbs	1 or 2
	CV-WG-36/72	All 36" and ½ of all 72" Grill Models		12 lbs	1 or 2
Ne ve	CV-WG-48	All 48" Grill Models		14 lbs	1
		S.S. side burner for:			
7	CV-SB-MCB-LP CV-SB-MCB-NG	MCB models (15,000 BTU)	12" L x 25 ½" D x 10 ¼" H	22 lbs	1
		Removable griddle for:			
	CV-PGRID-30	All 30" and 1/2 of all 60" Grill Models	30" L x 23 ½" D x 7 ½" H	75 lbs	1 or 2
	CV-PGRID-36	All 36" and ½ of all 72" Grill Models	36 " L x 23 ½" D x 7 ½" H	90 lbs	1 or 2
	CV-PGRID-48	All 48" Grill Models	48" L x 23 ½" D x 7 ½" H	120 lbs	1

Griddles are constructed of 5/16" thick cold rolled steel with stainless steel splash guards and removable stainless steel grease tray. Note: Roll domes must be removed.

Model	Description	Dimensions	Weight	# req'd
CV-PGT-1117	Stainless steel veggie/fish tray – 16 gauge 304	22" L x 13" H	4 lbs	
CV-G2022	Removable griddle plate, 5/16" T Cold Rolled Steel	21 ¾" L x 20 ½" H	50 lbs	
CV-G1222	Removable griddle plate, 5/16" T Cold Rolled Steel	12" L x 20 ½" H	35 lbs	
CV-SP-1423	Removable Stainless-Steel Griddle Plate	14" L x 21.5" H	11 lbs	
CV-BC-30-V CV-BC-36-V CV-BC-48-V CV-BC-60-V CV-BC-72-V	BBQ cover for: All 30" Grill Models w/ Roll dome option All 36" Grill Models w/ Roll dome option All 48" Grill Models w/ Roll dome option All 60" Grill Models w/ Roll dome option All 72" Grill Models w/ Roll dome option		6 lbs 7 lbs 8 lbs 9 lbs 11 lbs	1 1 1 1
CV-BC-30-BI CV-BC-36-BI CV-BC-48-BI	BBQ cover for: BI-30 w/ roll dome option BI-36 w/ roll dome option BI-48 w/ roll dome option		3 lbs 4 lbs 5 lbs	1 1 1
су-вмс	BBQ cover for: BM-60		7 lbs	1

	Model	Description	Dimensions	Weight	# req'd
GROWN O' HERTY	CV-KS-1 CV-FORK CV-SPATULA CV-KNIFE CV-TONG	Steak knife set of 4 BBQ fork BBQ spatula BBQ knife BBQ tong	12" L x 8" D x 1" H	7 lbs	
	CV-RT-30 CV-RT-36 CV-RT-48 CV-RT-60 CV-RT-72 CV-RT-30BI CV-RT-36BI CV-RT-48BI	Rotisserie assembly for:  MCB/CCB-30, left side of MCB/CC MCB/CCB-36, left side of MCB/CC MCB/CCB-48 c/w 1 set of 5" forks MCB/CCB-60 c/w 2 sets of 5" fork MCB/CCB-72 c/w 2 sets of 5" forks BI-30 c/w 1 set of 5" forks BI-36 c/w 1 set of 5" forks BI-48 c/w 1 set of 5" forks Note: Roll domes required to insta	CB-72 c/w 1 set of 5" forks s	18 lbs 19 lbs 20 lbs 23 lbs 25 lbs 18 lbs 19 lbs 20 lbs	1 1 1 1 1 1
	CV-FA-5 CV-FA-8	Fork assembly: 5" – set of 2 for heavy duty RT 8" – set of 2 for heavy duty RT	in ousselfe.		1 1
	CV-SBK	Stainless steel smoker box. 2-pied design, used to enhance the flavor of all foods. Fits on any burner.		4 lbs	
	CV-СТР	Perforated charcoal tray. Allows a MCB or BI models to be used with charcoal. Fits under cooking grate		6 lbs	
	CV-528 CV-8527	Long handle red BBQ brush with scraper POP display. 24" long handle red BBQ brushes with scra	19" L per		
	CV-BBQ-EZ CV-BBQ-EZ12 CV-BBQ-EZ-4G	BBQ cleaner. 16 oz (500 ml) with sp BBQ cleaner. 16 oz (500 ml) with sp BBQ cleaner. 1 gallon (4.5 L) jug- 4	orayer- 12 per case	16 lbs 18 lbs	1

	Model	Description	Dimensions	Weight	# req'd
	CV-SPA	Steamer pan adapter (pans not included)	13" L x 21" D x 6 ½" H	7 lbs	
	CV-RHS	S.S. removable hand sink. Single faucet, 20 litre waste water tank, drain hose.	14" L x 23" D	12 lbs	1
	CV-CYL-20	20 lb. propane tank. For standard MCB patio heaters & griddles.	s,	20 lbs	1 or 2
1	CV-CYL-30	30 lb. propane tank. For TG-1, TG-2, TG-4, PF-1, PF-2 & patio heaters.		26 lbs	1 or 2
	CYL-50	50 lb. propane tank. Remote propane cart only. Cannot be mounted on standard models.		44 lbs	1 or 2
		Note: Compatible with #5131 hose & req	g only.		
1	CV-CYL-30H	30 lb. horizontal propane tank. For club	grills only.	29 lbs	1 or 2
	CV-RPS-486072	Remote propane cart with securing ch. & regulators. For use with MCB-48, 60 or Note: This system is CGA & AGA approvimodel. The RPS system is designed to be cylinders. It will provide an uninterupted any MCB, even in the cold.	& 72.Tanks not included red when used with any MCB be used with our 50 lb or larger	93 lbs	1



A clean and effective way to keep cigarette waste concealed from public view. Durable construction for the needs of the busy commercial property. Perfect for building entrances and smoking areas.

- Removable weather tight galvanized holding compartment
- Stainless steel exterior
- Exterior wall mounted
- Mounting hardware included
- Interior liner resists oxygen and prevents fire
- Keyed cam locking mechanism

Model	Description	Dimensions	Actual Weight	Shipping Weight
AT-002	Large stainless steel ashtray	9" L x 12" D x 5" H	6 lbs	10 lbs

# MOBILE PIZZA OVEN

Diversify your outdoor menu with artisan pizzas, flat breads and baked creations.

## **MOBILE PIZZA OVEN**

Outdoor pizza oven fitted with large 14" wheels and swivel castors for maximum mobility.

24"

CV-PZ-24-MB



**Cooking Deck:** 23.5" L x 16" D **Dimensions:** 46" L x 28" D x 53" H

Actual Weight: 274 lbs Shipping Weight: 366 lbs

**Burners:** 2 **BTUH:** 30,000

CV-PZ-24-MB-LP CV-PZ-24-MB-NG

36"

CV-PZ-36-MB



**Cooking Deck:** 35.5" L x 16" D **Dimensions:** 58" L x 28" D x 53" H

Actual Weight: 342 lbs Shipping Weight: 435 lbs

**Burners:** 3 **BTUH:** 42.500

CV-PZ-36-MB-LP CV-PZ-36-MB-NG

48"

CV-PZ-48-MB



**Cooking Deck:** 47.5" L x 16" D **Dimensions:** 70" L x 28" D x 53"H

Actual Weight: 425 lbs Shipping Weight: 526 lbs

**Burners:** 4 **BTUH:** 55,000

CV-PZ-48-MB-LP CV-PZ-48-MB-NG

For all accessories, see page 24

Note: Please specify natural gas or propane when ordering. All gas units shipped c/w hose and regulator(s), except built-in units, which are shipped with regulator only. Natural gas MCB models ship with 10 ft Q.D. Hose.

## **CLUB SERIES PIZZA OVEN**

This series is fitted with twin 30 lb. propane tanks to keep chefs cooking all day.

36"

CV-PZ-36-CB



**Cooking Deck:** 35.5" L x 16" D **Dimensions:** 58" L x 28" D x 53" H

Actual Weight: 478 lbs Shipping Weight: 487 lbs

**Burners:** 3 **BTUH:** 42,500

CV-PZ-36-CB-LP CV-PZ-36-CB-NG

Includes: 2x 30 lb propane

cylinders CYL-30H

48"

CV-PZ-48-CB



Cooking Deck: 47.5" L x 16" D Dimensions: 70" L x 28" D x 53"H Actual Weight: 614 lbs

Shipping Weight: 685 lbs Burners: 4

**BTUH:** 55,000

CV-PZ-48-CB-LP CV-PZ-48-CB-NG

Includes: 2x 30 lb propane

cylinders CYL-30H

### **OPTIONS FOR MOBILE PIZZA OVENS**



Removable End Shelf

**CV-RES** 



Removable Front Shelf

CV-RFS

For all accessories, see page 24

Note: Please specify natural gas or propane when ordering. All gas units shipped c/w hose and regulator(s), except built-in units, which are shipped with regulator only. Natural gas MCB models ship with 10 ft Q.D. Hose.

## **TABLETOP PIZZA OVEN**

A space-saving unit with carrying handles on both sides and small legs made to fit any flat countertop area.

24"

CV-PZ-24-TT



**Cooking Deck:** 23.5" L x 16" D **Dimensions:** 43" L x 26" D x 33" H

Actual Weight: 227 lbs Shipping Weight: 311 lbs

**Burners:** 2 **BTUH:** 30,000

CV-PZ-24-TT-LP CV-PZ-24-TT-NG

36"

CV-PZ-36-TT



**Cooking Deck:** 35.5" L x 16" D **Dimensions:** 55" L x 26" D x 33" H

Actual Weight: 283 lbs Shipping Weight: 370 lbs

**Burners:** 3 **BTUH:** 42,500

CV-PZ-36-TT-LP CV-PZ-36-TT-NG

48"

CV-PZ-48-TT



**Cooking Deck:** 47.5" L x 16" D **Dimensions:** 67" L x 26" D x 33"H

Actual Weight: 352 lbs Shipping Weight: 448 lbs

**Burners:** 4 **BTUH:** 55,000

CV-PZ-48-TT-LP CV-PZ-48-TT-NG

For all accessories, see page 24

Note: Please specify natural gas or propane when ordering. All gas units shipped c/w hose and regulator(s), except built-in units, which are shipped with regulator only. Natural gas MCB models ship with 10 ft Q.D. Hose.

# FRYERS & STEAMERS

Add some crispy and crunchy textures to your fares with our fryers. Fully temperature controlled to get the perfect taste and quality.

## FRYERS & STEAMERS

Enhance your menu with a professional outdoor fryer. Just another way we bring the performance of commercial kitchens outdoors.

PF-1 Single Tank



**Dimensions:** 38 " L x 30 1/2" D x 48 3/4" H

Actual Weight: 190 lbs Shipping Weight: 240 lbs Thermostat: 200°F - 400°F

BTUH: 90,000 Capacity: 40 lbs

 DS-1 dump station comes with 6" full pan and 4" perforated pan

Note: Uses 1 x CYL-30 propane tank – not included. See page 24

CV-PF-1-LP (Single tank) CV-PF-1-NG (Single tank) CV-DS-1 (Dump station) CV-RES (Removable end shelf)

PF-2
Double Tank



Dimensions:  $53 \text{ "L} \times 30 \text{ 1/2"} \text{ D} \times 48 \text{ 3/4"} \text{ H}$ 

Actual Weight: 301 lbs Shipping Weight: 375 lbs Thermostat: 200°F - 400°F BTUH: 90,000/tank Capacity: 40 lbs/tank

 DS-1 dump station comes with 6" full pan and 4" perforated pan

Note: Uses 2 x CYL-30 propane tanks – not included. See page 24

CV-PF-2-LP (Single tank) CV-PF-2-NG (Single tank) – Comes

with two separate gas inlets CV-DS-1 (Dump station) CV-RES (Removable end shelf,

per side)

3WHS



Dimensions: 43 1/4" L x 24 1/2" D x 31" H

Actual Weight: 151 lbs Shipping Weight: 211 lbs

Volts: 240 Amps: 24

Capacity: 40 lbs/tank

Each unit comes with custom pan packaging consisting of roll dome, perforated pans, steam baskets, 8" deep shoulder pans, lids and baskets. Comes with adjustable legs. CV-3WHS

## MOBILE SINKS

Easy to transport, set up and take down, our sinks are a must for any environment that requires rigorous hand-washing as part of a health-directed first line of defense against contamination

## **MOBILE SINKS**

Stay food-safe by completing your outdoor kitchen with one of our versatile Mobile Sinks. Perfect for the chef on the go.

### CV-PHS-1



Dimensions: 34 % " L x 25  $\frac{1}{4}$ " D x 47  $\frac{3}{4}$ " H

Deck Height: 38 1/3" Actual Weight: 160 lbs Shipping Weight: 218 lbs

- · Stainless steel construction
- · Lockable access door
- 2 x 20 L (5 gallon) removable fresh water tanks
- 2 x 30 L (7.5 gallon) removable waste water tanks
- City water and drain hookups, 120 V water pump with water heater
- CSA, NSF, UL or equal approved 15 amp dedicated circuit – 12 amp draw
- 12' cord
- Factory preset at 140°F
- Now includes Pump Saver foot switch
- Single sink size: 14" L x 12" W x 6" D
- Double sink size: 12" L x 6" W x 5" D
- Triple sink size: 12" L x 6" W x 5" D

CV-PHS-1 (Single sink) CV-PHS-1C (Cold water

single sink)

CV-PHS-2 (Double sink) CV-PHS-2C (Cold water

double sink)

CV-PHS-3 (Triple sink) CV-PHS-3C (Cold water triple sink)



### CV-PHS-4



Dimensions: 24" L x 25 1/4" D x 47 3/4" H

Deck Height: 38 1/3" Actual Weight: 140 lbs Shipping Weight: 190 lbs

- Stainless stell construction
- · Lockable access door
- 1 x 20 L (5 gallon) removable fresh water tank
- 1 x 30 L (7.5 gallon) removable waste water tanks
- City water and drain hookups, 120 V water pump with water heater
- CSA, NSF, UL or equal approved 15 amp dedicated circuit – 12 amp draw
- 12' cord
- Factory preset at 140°F
- Now includes Pump Saver foot switch
- Single sink size: 14" L x 12" W x 6" D

CV-PHS-4 (Space saver sink)
CV-PHS-4C (Cold space saver sink)



### CV-PHS-5



Dimensions: 30" L x 27 3/8" D x 62" H

Deck Height: 38 1/8"

Fresh Water Capacity: 5 gallons Waste Water Capacity: 7.5 gallons

Actual Weight: 110 lbs Shipping Weight: 180 lbs

- Polyethylene construction
- · Lockable access door
- City water and drain hookups
- 120V water pump with water heater
- CSA, NSF, UL or equal approved 15 amp dedicated circuit – 11 amp draw

### CV-PHS-5 (Warm water) CV-PHS-5C (Cold water)

- 12' cord
- Moves like a hand truck
- Extra large basin for forearm immersion
- Foot pump for hygenic "hands-free" use
- Liquid soap and paper dispensers included



## **MOBILE SINKS**

Stay food-safe by completing your outdoor kitchen with one of our versatile Mobile Sinks. Perfect for the chef on the go.

### **CV-EHS**



Dimensions: 18" L x 22" D x 62" H Fresh Water Capacity: 15 gallons Waste Water Capacity: 19 gallons Actual Weight: 50 lbs dry, 189 lbs wet

Shipping Weight: 56 lbs

- Moves like a hand truck use built in handle to tilt back onto its wheels and roll away
- 300 uses on a single 15 gallon fill up
- Drain hose included
- Extra large basin allows for forearm immersion
- OSHA compliant
- Foot pump for hygenic "hands free" use
- Liquid soap and paper towel dispensers included
- Warm wash model: 1440 watts, 12 amp, 120V
- Reaches 110°F water temperature in 1 hour (EHS-E)

**CV-EHS** (Economy hand sink) **CV-EHS-E** (Warm wash economy hand sink)



ZSC-FS-001

- NEW foot switch eliminates pump burn out
- Allows the operator to use foot pedal to turn the faucet on/off
- · Guards against premature pump failure
- Saves water, energy and maintenance
- Safe and easy to use
- CSA and UL certified



ZSC-2279

Replacement faucet



ZSC-2263-K

- Pump and hands free Pump Saver Foot Pedal (FS-001)
- CSA & UL certified

ZSC-2264

Hot water heater

## PATIO HEATERS

Create a warm and memorable outdoor experience with our line of elegant heaters.

## **PATIO HEATERS**

Complement your outdoor venue with a selection from our stylish line of portable natural gas & propane heaters.



### DOME HEATERS (CV-2650 & CV-3050-NG)


- · Completely self contained and portable
- Provides clean circle of warmth
- Piezo fail-safe ignition system
- Easy on/off tank access LP
- Weather resistant construction
- 45,000 BTU per hour
- Adjustable heat output
- Easy to move with included wheel kit LP models only
- CSA Approved
- High output and fuel efficient conical burner
- Weighted base with Anti-tilt cutoff switch
- Uses standard 20/30 lb propane cylinder


#### **TOWER HEATERS (CV-2670-SS)**

- Heat range of up to 5' radius
- Piezo Push-button ignition
- Variable gas control valve
- 304 stainless steel body, wire mesh & hardware
- True Quartz tube (not tempered)
- Aluminum Frame
- Larger steel reflector
- Flame height adjustment control knob
- · Wheels designed for easy mobility
- 42,000 BTU per hour
- CSA Approved
- Uses standard 20/30 lb propane cylinder

Model	Description	Dimensions	Actual Weight
CV-2650-SS	Stainless steel	90" H x 18 ¼" W – Base diameter 37 ½" – Reflector diameter	75 lbs
CV-2650-AB	Antique bronze	90" H x 18 $\frac{1}{4}$ " W – Base diameter 37 $\frac{1}{2}$ " – Reflector diameter	75 lbs
CV-2650-SV	Silver veined	90" H x 18 $\frac{1}{4}$ " W – Base diameter 37 $\frac{1}{2}$ " – Reflector diameter	75 lbs
CV-3050-NG	Stainless steel 8' Quick disconnect %" hose included	84" H x 18" W – Base diameter 37 $\frac{1}{2}$ " – Reflector diameter	68 lbs
CV-2670-SS	Stainless steel	90" H x 24" W x 24" D – Overall dimensions	51 lbs
CV-PCR/2650	Replacement reflector		
CV-2650-CVR	Patio heater cover		







## **TERMS & CONDITIONS**

Effective January 1, 2020

### **LIMITED WARRANTY TERMS & CONDITIONS**

This warranty is limited to products manufactured by Crown Verity Inc., to the original purchaser, commencing on the date of purchase and is valid only with a proof of purchase. The warranty covers defects in material and workmanship under normal use, providing that:

- The equipment is properly installed per Crown Verity instructions or operator's manual and by a qualified professional installer;
- The equipment has not been accidentally or intentionally damaged, altered or misused;
- The serial number rating plate affixed to the equipment has not been intentionally defaced or removed.
- In order to activate the warranty, the Crown Verity warranty registration card must be submitted. If one
  is needed, please contact warranty@crownverity.com. This warranty is limited to the original purchaser
  and cannot be transferred.

### **WARRANTY COVERAGE**

#### **Full Warranty**

The Crown Verity warranty covers on-site labour, replacement parts and freight for Canada and the United States for a period of 1 year for the following products:

- · Grills, Griddles, Fryers, Steamers, Sinks
- Service representative travel time and their respective organizations must be approved by Crown Verity prior to work being performed.

### **Limited Warranty**

Crown Verity will warrant replacement parts and freight for Canada and the United States for the following products and periods:

- Patio Heaters: 1 year from proof of purchase
- Crown Verity Stainless Steel Gas Burners: 10 years from proof of purchase
- Crown Verity Stainless Steel Grill Bodies & Cooking Grates:

\*Applies to all grills sold after January 1, 2015 or with a serial number higher than 21010.

### WARRANTY LIMITATIONS

The Crown Verity warranty does not apply to damages caused by:

- Negligence
- Unauthorized repair by anyone other than a Factory Authorized Service Agent
- Erratic voltages or gas supply
- · Air and gas adjustment
- $\bullet \ Alteration, misuse \ or \ improper \ installation$
- Damage caused by insects within the burner tubes
- · Ordinary wear and tear

### **WARRANTY EXCLUSIONS**

The Crown Verity warranty does not apply to labor or repairs required for:

- · Light bulbs, batteries, fuses and other wearable items
- · Door adjustments and or lid adjustments
- Tightening of screws or fasteners
- Damage in shipment
- Adjustments and cleaning of main burners pilot burners or orifices
- · Accessories such as brushes, spatulas and cylinders
- Normal discoloration of materials

### WARRANTY REPLACEMENT PARTS AND SERVICE

Crown Verity Inc. genuine factory OEM parts receive a 90 day materials warranty effective from the date of installation. This Warranty is in lieu of all other warranties, expressed or implied, and all other obligations or liabilities on the manufacturer's part. Crown Verity Inc. shall in no event be liable for any special, indirect or consequential damages or in any event for damages in excess of the purchase price of the unit. The repair or replacement of proven defective parts shall constitute a fulfillment of all obligations under the terms of this warranty.

Contact your authorized selling dealer, service representative or Crown Verity directly at 888-505-7240. Please have the following information ready to review:

- Purchaser's name, proof of purchase or equipment serial number
- Date of purchase and delivery address
- Accurate description of the problem





