



# SALAMANDERS - GAS & ELECTRIC

- 860 or 1110mm wide.
- Stainless steel fascia and sides, spill
  zone and drip trays for ease of cleaning.
- Heavy duty cast iron grids allow for flexibility when cooking. (\$A models only)
- Wall or bench mounted.
- Stainless steel ratchet, flexibility to adjust cooking height during operation.
   (SA models only)
- Heavy duty fully welded steel body ensures rigidity and durability.
- Surface infra-red burners to achieve rapid warm up and energy efficiency.
- 12 months parts & labour warranty.
- 10 year parts availability guarantee.
- Australian born and bred.

### Models

GAS ELECTRIC

SA-36FF SA-36E

**SA-48FF SA-48E** 

SG-860FF SE-860









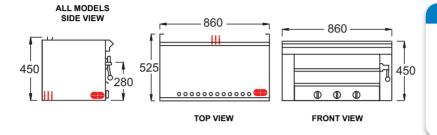
1800 013 123





## SALAMANDERS - GAS & ELECTRIC

#### SA-36FF / SA-36E

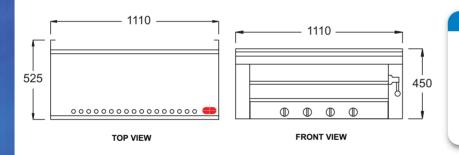


#### MODEL: SA-36FF / SA-36E Specifications:

Dimensions (WxDxH): 860 x 525 x 450 mm Grid Size (WxD): 600 x 370 mm 53 / 50 kg Weight: 0.2 m<sup>3</sup> Packed: **Gas or Electric Connection** 

Size: 19mm BSP Rating: 40 MJ or 6 kW **Positions:** Moveable ratchet 5 Positions

#### **SA-48FF**



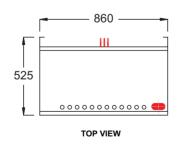
#### **MODEL: SA-48FF Specifications:**

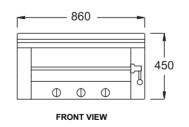
Dimensions (WxDxH): 1110 x 525 x 450 mm Grid Size (WxD): 600 x 370 mm 70 kg Weight:

0.3 m<sup>3</sup> Packed: **Gas Connection** 

Size: 19 mm BSP Rating: 50 MJ Positions: Moveable ratchet 5 Positions

#### SG-860FF / SE-860





### MODEL: SG-860FF / SE-860 Specifications:

Dimensions (WxDxH): 860 x 525 x 450 mm Grid Size (WxD): 600 x 370 mm 53 / 50 kg Weight: 0.2 m<sup>3</sup> Packed:

**Gas or Electric Connection** 19 mm BSP Size:

Rating: 40 MJ or 6 kW Positions: 5 fixed

■ GAS INLET¾"BSP H 415V, 3 PHASE POWER



Quality

## **GOLDSTEIN ESWOOD**

Established 1911 • Proudly Australian Made

211-217 Woodpark Rd, Smithfield NSW 2164 Telephone: 1800 013 123 Facsimile: (02) 9604 5420 Email: sales@goldsteineswood.com.au

"Serving those who serve the best for 100 years"

**Proudly Distributed By**