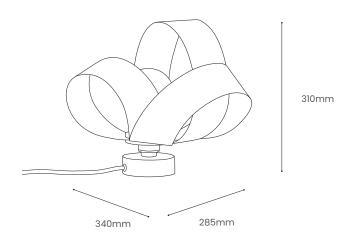
Tom Raffield

Verso Table Light



An ornate marriage of balance and light, the Verso Range is an asymmetrical wooden work of art that welcomes a fresh perspective. Forged from the Latin word to 'spin', the sculptural Verso Lighting Range calls back to nature and showcases the gravity defying, swooping motion of falling leaves in the wind.

Looping to create eye-catching asymmetry, the Verso Table Light is cleverly crafted from one continuous length of sustainably sourced FSC timber that soars around the warm glow of an exposed bulb to cast a beautiful blend of light and shadow across your table top, providing soothing illumination that is well suited to bedrooms, living spaces or hallways. Igniting creativity within your space, the Verso design looks different from every angle and exhibits its varying form to add playful personality to a wide range of interiors.

Alight your space with art.

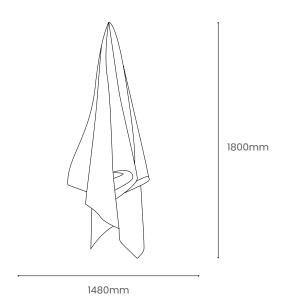
	SKU	Wood types	Dimensions	Dimensions L x W x H (mm)		Weight (kg)	
Product Type : Table Light			Unboxed	Boxed	Unboxed	Boxed	
Verso Table Light	TR-VERS-TBL-A	Ash		457 x 457x 305	0.731	2.088	
	TR-VERS-TBL-O	Oak	340 x 285 x 310				
	TR-VERS-TBL-W	Walnut					
Materials	Ash	Oak		Walnut		Other materials	
			Wo			Birch ply disk	
Finish	Non-toxic, hard wearing wate	er based varnish - satin					
Wiring kit options	Brushed brass bulb holder and base with black inline switch and plug	Wiring kit	Flex	Flex		Recommended light bulb	
		Plastic inline switch	Flex colour: go	Flex colour: gold fabric		Max 25W LED	
		E27 (240v)	Cable length: 228cm from	Cable length: 228cm from plug to bulb holder			
Care information	Dusting your light regularly a cloth and remove any moistu				herwise wipe wi	th a damp	
Additional information	 Suitable for use on 240v This product can be plug Ø100mm base 	circuits. gged straight into a 240v o	utlet.				

DARTMOOR WOOL THROW

Product Specification

Tom Raffield

Dartmoor Wool Throw



Handmade in the UK by a team of expert weavers who combine their exceptional skill and traditional weaving methods with sustainable textiles, our range of wool throws are set to add warmth and texture to any space.

Tuck in and settle down with the Dartmoor Wool Throw, made from pure new wool and available in a range of colours in an elegant two-tone design. New wool fibres are 100% natural, strong, fine and durable, making these luxury throws warm, insulating and long-lasting. Each cosy throw comes from a sustainable, renewable, source and offers versality, texture and comfort making it the perfect 'family' blanket – warm, washable (on a cold wool setting) and ideal for everyday use. As a natural insulator, this large wool blanket is the perfect way to transform chilly evenings into warming, peaceful moments.

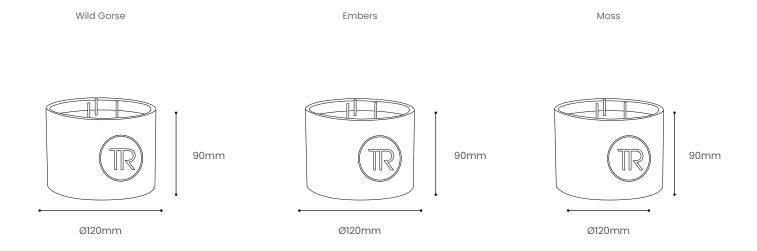
Drape, throw, enjoy.

Product Type : Accessories	SKU	Wood types	Dimensions L x W x H (mm)		Weight (kg)	
			Unboxed	Boxed	Unboxed	Boxed
Blue Mist	TR-DART-THROW-BM					
Ice Green	TR-DART-THROW-IG		1480 x 1800	470 x 45 x 15	0.9	1.05
Sunken Pink	TR-DART-THROW-SP					
Desert Brown	TR-DART-THROW-DB					
Materials	Blue Mist	Ice Green	Sunken Pink		Desert Brown	
Finish	Material: 100% pure new wool					
Care information	Washing instructions: Wash at 30° or lower, do not bleach, line dry, do not wring					
Additional information	Product care instruction	s included.				

CANDLES

Product Specification

Tom Raffield



Capture nature's essence. Carefully curated to infuse your surroundings with the scent and serenity of the natural world, our range of sustainable, luxury candles will provide a clean, even burn for a long-lasting, enchanting fragrance.

Presented in a beautiful, bespoke gift box made from sustainable materials, proudly flourished with a TR emboss, this luxurious scented candle is the perfect feel-good gift for a loved one, or yourself. Made using a natural rapeseed blend and available in three scents - the warmth of Embers, the refreshing serenity of Wild Gorse or the soothing embrace of Moss to surround your space with the natural aromas of Cornwall.

Once you've enjoyed the aroma, the sleek ceramic vessel can be repurposed as a handy homeware accessory - whether doubling as a cherished trinket dish, or an indoor plant pot, the pretty hand-glazed container offers an array of uses.

Awaken your senses with our Tom Raffield Candle Range.

Product Type : Accessories	SKU	Colour	Dimensions L x W x H (mm)		Weight (kg)	
			Unboxed	Boxed	Unboxed	Boxed
Wild Gorse	TR-CNDL-GORSE	Wild Gorse	Ø120 x 90 240 x 240 x 16		x 165 1.05	1.6
Embers	TR-CNDL-EMBERS	Embers		240 x 240 x 165		
Moss	TR-CNDL-MOSS	Moss				
Materials	Earthenware	Rapeseed Blend				
Finish	Responsibly sourced, 100% na	tural, biodegradable rapeseed ble	end wax. Glazed	ceramic earthenw	are pot.	
Care information	 Guidelines for use: For best results we recommend burning the candle for three to four hours at a time. Never move the candle whilst lit or before the wax has hardened. Keep the wick trimmed to approximately 10 mm and remove wick trimmings, match stubs and any other foreign objects from the candle. Discard when 10 mm of wax remains. There may be bubbles or variations in colour or texture in the finish of the candle - this can occur during the curing process of the natural wax used in our candles and is perfectly normal. Important safety information: Never leave a burning candle unattended and keep out of reach of children and pets. Always place the candle on appropriate heat resistant base or holder on a flat stable surface, away from draughts and flammable objects. 					
Additional information	Product care instructions	s included.				