





NAME OF THE PROPERTY OF THE P

A new landmark in the ceramic industry

Landmark ceramics is an American company, based in Tennessee that has set out to research, manufacture and sell top quality porcelain ceramics in North America, taking advantage of the proven experience of the Gruppo Concorde, an international leader in the sector. Technological innovation, market presence, attention to detail, the welfare of people and the environment, efficient service and a thorough product range make Landmark a new benchmark in the North American market for those who are looking for a reliable partner for any building and architecture project using US made top quality porcelain tiles.

"Design Work" is a framework of ceramic surfaces for contemporary architectural projects. The floor and wall collections play with evocative materials drawing out sophisticated ceramic combinations with new design materials. Design Work is synonymous with design freedom: the colors are chosen to maximize the possible combinations between collections and within them. This creative freedom is dynamic and durable, thanks to the technical characteristics of porcelain stoneware, for use in a variety of elegant, modern residential and commercial environments.

SPACE FOR CREATIVITY

Inspired by the contemporary nature of resin, the Vision project includes porcelain stoneware surfaces for residential and commercial rooms combining a sophisticated and contemporary soul. Thanks to an evocative ceramic combination of the material that inspired it, giving a perfect balance between comfort and trendiness, architecture and design, material and color. The ceramic surface has a soft, light and elegant structure, in a range of trendy colors.

The shades are a mix of greys and beiges offering many design choices. Here are creativity, passion and attention to every detail.



\bigcirc 1

COOR-DINATED DESIGN

he colors blend together in the space thanks to a versatile range of resin- and hounds tooth fabric-effect ceramic surfaces. A wide range of colors and materials in the White version create continuity between floor and walls. The encounter between the resin look and refined textile weaves produces a dynamic coordinated design.

PROJECT


FLOOR DESIGN
Vision Pearl - 24"x24"
WALL DESIGN
Vision Pearl - 24"x24"
Soul Piedepoule Pattern - 12"x24"
FLOOR DISPLAY
Vision Pearl - 24"x24"



FLOOR DESIGN
Vision Pearl - 24"x24"
WALL DESIGN
Vision Pearl - 24"x24"
Soul Piedepoule Pattern - 12"x24"
FLOOR DISPLAY
Vision Pearl - 24"x24"



Ceramic surfaces with different inspirations balance each other, transforming the space and making it simple, light and minimal, thanks to the resin effect, but also delicate, warm and decorated with the fabric-effect decorations.



ANEVVLAGE

2

EXTE-NDED

andmark Ceramics expands its Vision collection introducing the 24"x48" size, ideal for designing and decorating large residential and commercial spaces, the 24"x48" can be used alone or with other sizes for contemporary design proposal without compromising the superior quality of porcelain tiles.

PROJECT

FLOOR DESIGN
Vision Concrete - 24*x48*
Vision Dark - 12*x24*
KITCHEN COUNTER
Soul Piedepoule Pattern - 12*x24*
WALL DESIGN
Soho Black - 3*x12*





FLOOR DESIGN Vision Concrete - 24"x48" Vision Dark - 12"x24" KITCHEN COUNTER Soul Piedepoule Pattern - 12"x24"

3

DESIGN VERSA-TILITY

ith Vision, the colors of the collection complement each other perfectly and there is total flexibility in interior design, as the edges are perfectly ground and a single size so that colors and formats can be easily combined together. The collection's surfaces also lend themselves to creating large commercial areas, thanks to the excellent technical performance of porcelain stoneware.

PROJECT

FLOOR DESIGN
Vision Moka, Taupe - 24"x24"
WALL DESIGN
Vision Dark - 24"x24"
Soul Tartan Warm - 24"x24"





FLOOR DESIGN Vision Moka, Taupe - 24"x24" WALL DESIGN Vision Dark - 24"x24" Soul Tartan Warm - 24"x24"



The possibility of combining the different shades together guarantees design freedom and depth of color.

SOFT CHROMATICISM





Q

An elegant block pattern provides a sophisticated design variation for rooms thanks to the charm of the resin effect.

PROJECT

FLOOR DESIGN Vision Dove - 24"x24" Soul Dark Silk Border - 0.8"x24" Soul Dark Silk Dot - 0.8"x0.8"

\bigcirc 4

TALKING ABOUT STYLE

he floor and wall surfaces express strength and materiality. Each detail in the space enhances its style, thanks to a complete, coordinated and contemporary ceramic design. Material merges with feeling to produce an environment that is enchanting yet formal at the same time.


PROJECT

FLOOR DESIGN Vision Dark - 24"x24" WALL DESIGN

Vision Concrete - 24*x24" Soul White Cotton - 12*x24" FOOD COUNTER AND BENCHES Vision Concrete - 24*x24"



FLOOR DESIGN
Vision Dark - 24"x24"
Soul Silver Wool Border - 0.8"x24"
Soul Dark Silk Dot - 0.8"x0.8"
Vision Concrete - 24"x24"
WALL DESIGN
Vision Concrete - 24"x24"
FOOD COUNTER AND BENCHES
Vision Concrete - 24"x24"



Q

The elegant space displays a skilful and rigorous combination of surfaces and volumes in alternating Dark and Concrete tones.

UNIQUE DEPTH

5

DESIGN FOR YOUR RELAX

hanks to its soft, neutral surface and it's perfectly ground edges, Vision works perfectly on floors and walls, furnishing every room with minimal, trendy colors.

The essence of the material is

highlighted, resulting in a collection that celebrates contemporary tones and creative freedom, thanks to the possible combinations with other ceramic materials.

PROJECT

FLOOR DESIGN
Vision Dove - 24*x24"
Soul Grey Merino - 12*x24"
WALL DESIGN
Soul Grey Merino - 6*x24"
Vision Dove - 24*x24"
Soul Grey Merino - 12*x24"
Natural Design Walnut - 8*x40"



FLOOR DESIGN Vision Dove - 24"x24" Soul Grey Merino - 12"x24" WALL DESIGN Soul Grey Merino - 6"x24" Vision Dove - 24"x24" Soul Grey Merino - 12"x24"

₹

Turtle-dove-colored resin-effect surfaces and refined niches covered with a textile-inspired surface produce a perfect combination.

PERFECT SYNTHESIS



\bigcirc 6

NSDE NEW DIMENS

ateriality and delicacy:
Vision's resin-effect
stoneware reveals a contemporary
and expressive personality,
highlighting lines and volumes.
Resin-inspired floors show off a
delicate ceramic surface, in a
perfect contemporary style.

PROJECT

FLOOR DESIGN
Vision Concrete - 24"x24"
WALL DESIGN
Vision Concrete - 24"x24"
Soul Silver Wool, White Cotton, Grey Merino
12"x24" / 6"x24" / 0.8"x24"





FLOOR DESIGN
Vision Concrete - 24"x24"
WALL DESIGN
Vision Concrete - 24"x24"
Soul Silver Wool,
Withe Cotton, Grey Merino
12"x24" / 6"x24" / 0.8"x24"



Q

The soft, beguiling structure of the product confers lightness and materiality on surfaces covered with Vision.

LIVING DIFFERENTLY

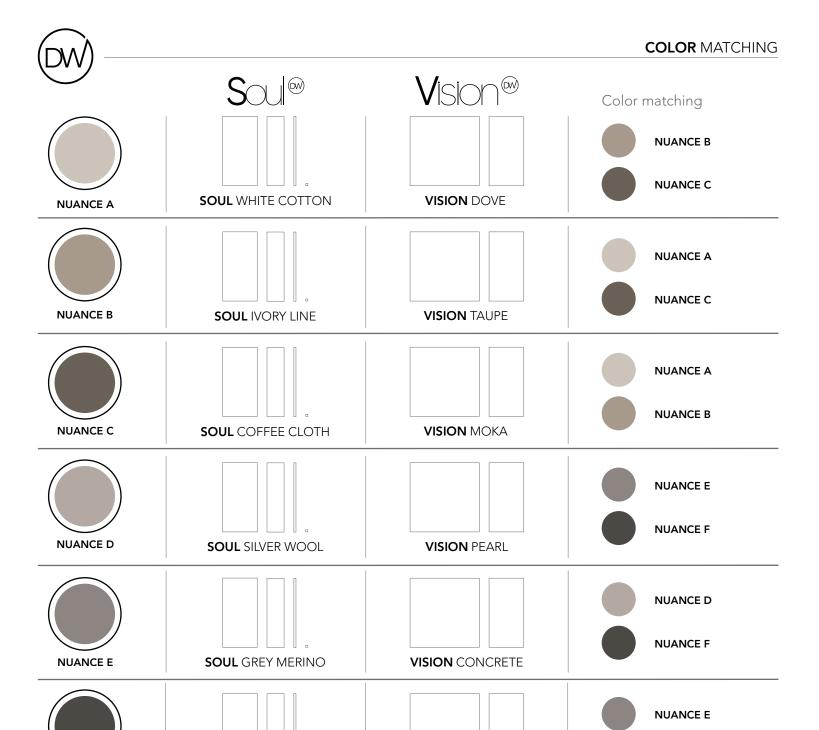


Q

A staggered layout uses all the colors in the collection giving an evocative overall effect.

PROJECT FLOOR DESIGN

Vision Pearl, Dove, Dark,
Moka, Taupe, Concrete - 12"x24"



VISION DARK

SOUL DARK SILK

NUANCE D



30

NUANCE F





SOUL'S DECORS





PEARL





CONCRETE





WOOL



MERINO





TARTAN COLD





DOVE















TARTAN WARM











TAUPE







IVORY LINE



PIEDEPOULE PATTERN



















COLORED BODY PORCELAIN TILE - Rectified Monocaliber

















Safety/Durability

















MATT FINISH

Color shading

24"x48"


COLORED BODY PORCELAIN TILE - Rectified Monocaliber

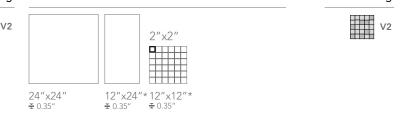
MATT FINISH



24"x24" ₹ 0.35"









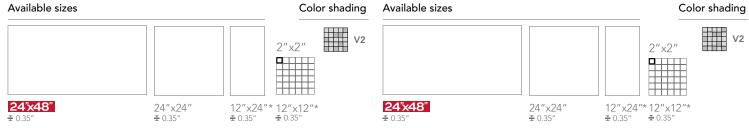
12"x24"* 12"x12"* ★ 0.35" ★ 0.35"

Color shading

local representative, who will provide you with a sample piece of the requested tile.

The color of tiles printed in this catalog may differ from actual tiles. Tile color reproductions in this catalog are representative only. Slight tone and shade variations are the amount of color as well as the texture of each piece may vary from tile to tile. inherent in porcelain tiles. Before selecting a color, we recommend that you contact your Inspect the product immediately upon delivery and select tiles from many boxes during installation to minimize and blend any possible color difference.









37 *Stock sizes *Stock sizes

COLORED BODY PORCELAIN TILE - Rectified Monocaliber

Color matching

Vision

MATT FINISH



Soul Tartan Cold 24"x24"



Soul Tartan Delicate 24"x24"

Soul White Cotton Border 0.8"x24" (Matching with Vision Dove)

Soul Ivory Line Border 0.8"x24" (Matching with Vision Taupe)

Soul Silver Wool Border 0.8"x24" (Matching with Vision Pearl) Soul White Cotton Dot 0.8"x0.8" (Matching with Vision Dove)

Soul Ivory Line Dot 0.8"x0.8" (Matching with Vision Taupe)

Soul Silver Wool Dot 0.8"x0.8" (Matching with Vision Pearl)

Color matching Vision Soul Tartan Warm

24"x24"



Vision



Color matching







Soul Piedepoule Pattern 12"x24"

Soul Grey Merino

Soul Coffee Cloth

(Matching with Vision Moka)

Border 0.8"x24"

Soul Dark Silk

Border 0.8"x24"

(Matching with Vision Dark)

(Matching with Vision Concrete)

Border 0.8"x24"

Soul Grey Merino Dot 0.8"x0.8" (Matching with Vision Concrete)

Soul Coffee Cloth Dot 0.8"x0.8" (Matching with Vision Moka)

Soul Dark Silk Dot 0.8"x0.8" (Matching with Vision Dark)

	COVE BASE	BULLNOSE
	6"x12"	3"x24"
DOVE	•	•
TAUPE	•	•
MOKA	•	•
PEARL	•	•
CONCRETE	•	•
DARK	•	•

INFORMATION

RECOMMENDED USE

Vision is recommended for indoor floors, walls, countertops, and outdoor walls in commercial and residential application. The use of Vision is not recommended for outdoor application or horizontal exterior surfaces. Landmark recommends an offset no greater than 30%, if a staggered pattern is required for tiles of 20" inches or longer.

CARE AND MAINTENANCE

Do not apply any wax or sealer to the product after installation. Regular cleaning is the best way to keep Vision tiles looking good. Use clean, hot water (add household cleaner for more aggressive cleaning). Rinse thoroughly and dry with a soft cloth to prevent water spots. Please visit Icusa.com. For further information regarding the care and maintenance of Landmark products.

WARRANTY

Landmark guarantees that its products will meet or exceed the performance specifications set out in ANSI A137.1- 2012 and in the performance specifications section of the Landmark general catalog. For more information, please visit our website at Icusa.com.

39





COLORED BODY PORCELAIN TILE - Rectified Monocaliber

PHYSICAL PROPERTIES	TEST ASTM	NORTH AMERICAN STANDARD A137.1*	RESULTS
Water absorption *	C373	≤ 0.5%	COMPLY WITH ANSI A137.1
DCOF Average dynamic coefficient of friction **	BOT 3000 test	≥ 0.42	≥ 0.42
Resistance to freeze/thaw cycling *	C1026	As reported	RESISTANT
Warpage (edge)	C485	Warpage ± 0.4% or ± 0.05 in	COMPLY WITH ANSI A137.1
Warpage (diagonal)	C485	Warpage ± 0.4% or ± 0.07 in	COMPLY WITH ANSI A137.1
Wedging	C502	± 0.25% or ± 0.03 in	COMPLY WITH ANSI A137.1
Chemical resistance	C650	As reported	UNAFFECTED
Breaking strength	C648	250 lbf or greater	COMPLY WITH ANSI A137.1
Thickness	C499	Range: 0.04 in	COMPLY WITH ANSI A137.1

- Average values referred to our production and related to the matt finish of the product.
 As far as values relating to the matt finish of the product and to tests carried out by certified external laboratories whose results are available upon request at Headoffice, we are willing to check the lot you are interested in purchasing.
 Be sure to use tiles belonging to the same caliber.
- Test results are available on request.
- Landmark tiles can be slippery when wet. We recommend to make sure that the surface is always dry.
- The information provided can be subject to change. Please refer to lcusa.com for the latest, most accurate and up-to-date information.





















Landmark Ceramics - UST, Inc. 1427 N. Main Street Mount Pleasant, TN 38474

Tel. 931.325.5700

LEARN MORE ABOUT

