BRICKWORKS Porcelain

ARCHITECTURAL CERAMICS



GESSO -





2.5x10

5x10

CALCE









5x10

12x24

12x12

AVANA





12x12





CENERE





12x12





5x10

12x24

TERRA









5x10

12x24 12x12

MATTONE





12x12





12x24

www.architecturalceramics.com

GESSO - EXPECTED PATTERN VARIATION



















CALCE - EXPECTED PATTERN VARIATION




AVANA - EXPECTED PATTERN VARIATION



CENERE - EXPECTED PATTERN VARIATION



TERRA - EXPECTED PATTERN VARIATION



MATTONE - EXPECTED PATTERN VARIATION







www.architecturalceramics.com













www.architecturalceramics.com









www.architecturalceramics.com





www.architecturalceramics.com





www.architecturalceramics.com





www.architecturalceramics.com













AVAILABLE SIZES	FIELD				XL FIELD TILE			MOSAICS	TRIM	
7.17.112.1322 01220	12x24	12x12	5x10	2.5x10	32x32	16x32	24x24	2x2	3x24 BN	2.5x10 BN
Gesso			N	N						N
Calce	N	N	N	N	N	N	N	N	N	N
Avana	N	N	N	N	N	N	N	N	N	N
Cenere	N	N	N	N	N	Ν	N	N	N	N
Terra	N	N	N	N	N	Ν	N	N	N	N
Mattone	N	N	N	N	N	N	N	N	N	N

N=Natural finish

Italicized items are special order from Italy with extended lead times. Please consult an ACI sales rep for sample & product availability.

Lead times for specialty & non-stocked items will vary depending on product ordered, quantity, and destination. Please contact ACI to determine the lead time to order samples and material.

DESCRIPTION

Brickworks porcelain pays homage to the distinctive signs of hand-forging brick that creates variations and marks left by hand-crafting and firing of the clay.

INSTALLATION & MAINTENANCE

Brickworks may be installed using standard ceramic tile installation methods and materials, as recommended by the Tile Council of North America (TCNA). An Architectural Ceramics sales representative will advise you on general installation questions.

TECHNICAL INFORMATION

ORIGIN: ITALY

AVAILABLE FINISHES: NATURAL

TYPE: PORCELAIN

EDGE: RECTIFIED (32X32, 16X32, 24X24, 12X24 & 12X12)

NATURAL (5X10 & 2.5X10) LOOK: BRICK, COTTO APPLICATION: FLOOR & WALL USE: HEAVY COMMERCIAL

PACKAGING: PLEASE CONSULT YOUR ACI SALES REP

FOR PACKAGING INFORMATION

COLOR VARIATION: V4 - SUBSTANTIAL VARIATION

V3 - MODERATE VARIATION (XL FIELD)

THICKNESS: 9 MM (XL FIELD IS 10 MM)
PORCELAIN ENAMEL INSTITUTE SCALE: N/A
DYNAMIC COEFFICIENT OF FRICTION: >.42

BREAKING STRENGTH: COMPLIANT TO ASTM C-648 > 250 LBS

WATER ABSORPTION: < 0.5% STAIN RESISTANCE: YES FROST RESISTANCE: YES

ENVIRONMENT: 7.5% RECYCLED CONTENT

WEBSITE LINKS

www.architecturalceramics.com/catalogs

PLEASE NOTE THIS LINK IS CASE SENSITIVE

CONTACT INFORMATION:

www.architecturalceramics.com

1.800.287.1742

For general sales inquiries: sales@architecturalceramics.com

For commercial & hospitality sample requests: samples@architecturalceramics.com

Headquarters: 800 E Gude Dr Suite F Rockville, MD 20850