

ARCHITECTURAL CERAMICS



ARCHITECTURAL CERAMICS

COPENAGHEN IVORY



32x32















12x12



12x24 Listelli



1x1 Mosaic



4x4 Mosaic



NEW YORK SAND

ARCHITECTURAL CERAMICS



32x32





16x32











12x12



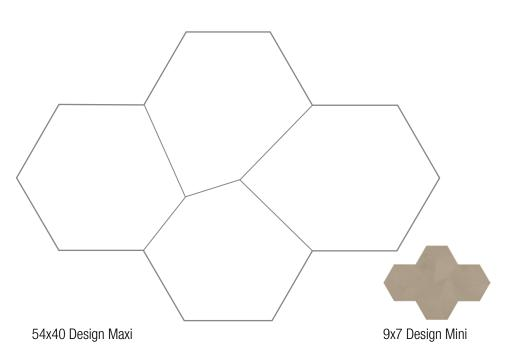
12x24 Listelli



1x1 Mosaic



4x4 Mosaic




ARCHITECTURAL CERAMICS

HONG KONG TAUPE



32x32





16x32







12x24



12x12



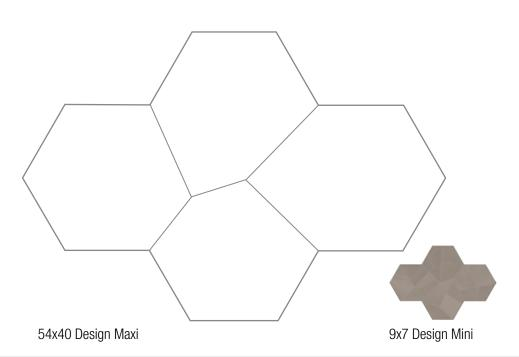
12x24 Listelli




1x1 Mosaic




4x4 Mosaic



MIAMI BROWN





16x32







12x24



12x12



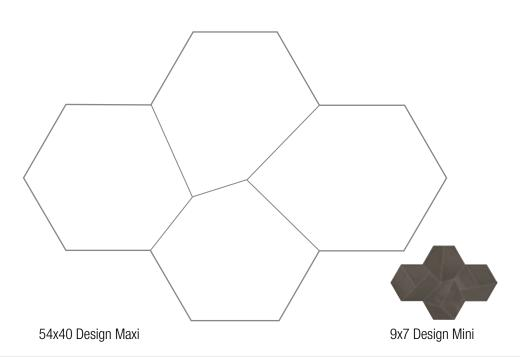
12x24 Listelli

1x1 Mosaic



ARCHITECTURAL CERAMICS

4x4 Mosaic




www.architecturalceramics.com


TOKYO WHITE





32x32





16x32



24x24











12x24 Listelli



1x1 Mosaic



4x4 Mosaic



BERLIN GREY





16x32





12x24 Listelli

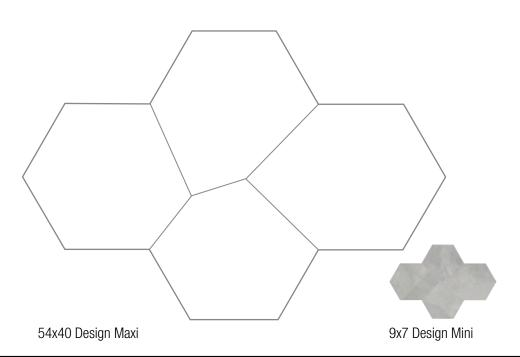


1x1 Mosaic



ARCHITECTURAL CERAMICS

4x4 Mosaic








12x12


www.architecturalceramics.com

LONDON SMOKE



32x32





16x32








12x24



12x12



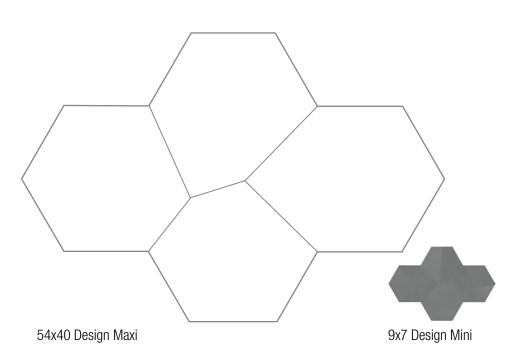
12x24 Listelli



1x1 Mosaic




4x4 Mosaic

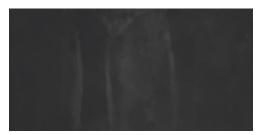


ARCHITECTURAL CERAMICS

BRUXELLES BLACK



32x32





16x32








12x24







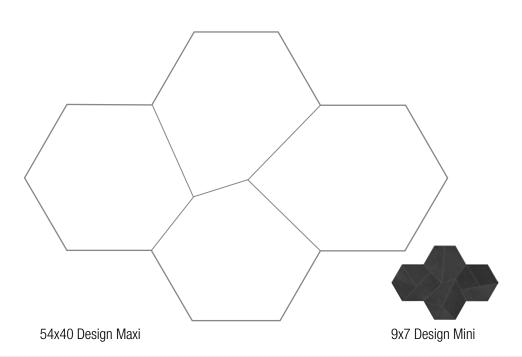
12x24 Listelli



1x1 Mosaic



4x4 Mosaic



www.architecturalceramics.com

AVAILABLE SIZES		FIELD						MOSAICS				
		18x36	32x32	16x32	24x24	12x24	12x12	DECO				12x24
								54x40 Design Maxi	9x7 Design Mini	1x1	4x4	Listelli
WARM	Copenhagen lvory		N, L	N, L	N, L	Ν, Δ	N, \angle	N, L	N	L	N, <i>L</i>	N, L
	New York Sand	Ν	N, <i>L</i>	N, <i>L</i>	N, L	N, <i>L</i>	N, <i>L</i>	N, L	N	L	N, <i>L</i>	N, L
	Hong Kong Taupe		N, <i>L</i>	N, <i>L</i>	N, L	N, <i>L</i>	N, <i>L</i>	N, L	N	L	N, <i>L</i>	N, L
	Miami Brown		N, <i>L</i>	N, <i>L</i>	N, L	N, <i>L</i>	N, <i>L</i>	N, L	N	L	N, <i>L</i>	N, L
C00L	Tokyo White	Ν	N, <i>L</i>	N, <i>L</i>	N, L	N, <i>L</i>	N, <i>L</i>	N, L	N	L	N, <i>L</i>	N, L
	Berlin Grey	Ν	N, <i>L</i>	N, <i>L</i>	N, L	N, <i>L</i>	N, <i>L</i>	N, L	N	L	N, <i>L</i>	N, L
	London Smoke		N, <i>L</i>	N, <i>L</i>	N, L	N, <i>L</i>	N, <i>L</i>	N, L	N	L	N, <i>L</i>	N, L
	Bruxelles Black		N, <i>L</i>	N, <i>L</i>	N, L	N, <i>L</i>	N, <i>L</i>	N, L	Ν	L	N, L	N, L

AVAILABLE TRIM		TRIM								
		3x24 BN	3x32 BN	6x12 CB	1x6 in C	1x6 out C				
WARM	Copenhagen lvory	Ν	N	N	N	N				
	New York Sand	Ν	N	N	N	N				
	Hong Kong Taupe	Ν	N	N	N	N				
	Miami Brown	Ν	N	N	N	N				
C00L	Tokyo White	Ν	N	N	N	N				
	Berlin Grey	Ν	N	N	N	Ν				
	London Smoke	Ν	N	N	N	N				
	Bruxelles Black	Ν	N	N	N	Ν				

N=Natural finish, L=Lappato finish

Items in italics are Special Order Italy. Please consult an ACI sales rep for lead times & minimum order quantities

Lead times for specialty & non-stocked items will vary depending on product ordered, quantity, and destination. Please contact ACI to determine the lead time to order samples and material.

DESCRIPTION

Copal is the plain simplicity of concrete that bings artistic creativity into the mix with broad strokes and expanses of color. This collection draws its inspiration from contemporary architecture.

INSTALLATION & MAINTENANCE

Copal may be installed using standard ceramic tile installation methods and materials, as recommended by the Tile Council of North America (TCNA). An Architectural Ceramics sales representative will advise you on general installation questions. Please note that ACI does not recommend grout joints smaller than 1/16" for ACI Stock material.

INSTALLATION & MAINTENANCE

ORIGIN: ITALY AVAILABLE FINISHES: NATURAL, LAPPATO TYPE: PORCELAIN EDGE: RECTIFIED LOOK: RESIN APPLICATION: FLOOR & WALL USE: COMMERCIAL & RESIDENTIAL PACKAGING: PLEASE CONSULT YOUR ACI SALES REP FOR PACKAGING INFORMATION COLOR VARIATION: V3 - MODERATE VARIATION THICKNESS: 10 MM PORCELAIN ENAMEL INSTITUTE SCALE: N/A DYNAMIC COEFFICIENT OF FRICTION: NATURAL FINISH .71 LAPPATO FINISH .58 BREAKING STRENGTH: COMPLIANT TO ASTM C-648 > 250 LBS WATER ABSORPTION: <0.5% STAIN RESISTANCE: YES FROST RESISTANCE: YES ENVIRONMENT: 7.5% PRE-CONSUMER RECYCLED CONTENT

WEBSITE LINKS www.architecturalceramics.com/catalogs PLEASE NOTE THIS LINK IS CASE SENSITIVE

CONTACT INFORMATION:

www.architecturalceramics.com

1.800.287.1742

For general sales inquiries: sales@architecturalceramics.comFor commercial & hospitality sample requests: samples@architecturalceramics.comHeadquarters: 800 E Gude Dr Suite F Rockville, MD 20850