



an Architectural Ceramics brand



DOLOMITES

GLAZED PORCELAIN TILE



SIZE 12"x24"

MATT FINISH

WHITE





Available sizes

	2"x2"
12"x24"	12"x12"
¥ 0.31″ / 8 mm	∓ 0.31″

Trim tile



BULLNOSE 3″x24″ 素 0.31″

TUSCANY

GLAZED PORCELAIN TILE

SIZES 24"x48" / 12"x24"

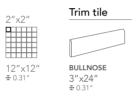
MATT FINISH

WHITE














TUSCANY 24"x48" - Rectified Monocaliber

GLAZED PORCELAIN TILE

MATT FINISH











SIZE 8"×40"

GLAZED PORCELAIN TILE



HONEY



MATT FINISH



Available size









SIZE 8"×40"

GLAZED PORCELAIN TILE

10

CHESTNUT



MATT FINISH



Available size





SIZE 8"×40"

MATT FINISH

Sel







Available size





SIZE 8"x40"

MATT FINISH

GREY





Available size





GLAZED PORCELAIN TILE

MATT FINISH

SIZE 8"×40"

BLONDE





Available size



8″x40″ ≩ 0.31″ / 8 mm

BROWN



V2 **\$10%**

Available size



GLAZED PORCELAIN TILE

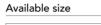
MATT FINISH

SIZE 8"×40"









8″x40″ ≩ 0.31″ / 8 mm

WALNUT



v2 **\$10%**

Available size









SIZE 12"x24"

GLAZED PORCELAIN TILE

MATT FINISH

GREY





Available sizes	Trim tile
2"x2"	BULLNOSE
12"x24"	3"x24"
± 0.31"/8 mm	± 0.31"

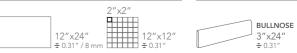






Available sizes

Trim tile









SIZE 12"x24"

GLAZED PORCELAIN TILE

160 g . 80 5 CASABILLA

WHITE



MATT FINISH



Available sizes

	2"x2"	
2"x24" = 0.31" / 8 mm	12″x12″ x 0.31″	

Trim tile



BULLNOSE 3"x24" ★ 0.31"

SIZES 24"x48" / 12"x24"


MATT FINISH

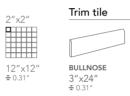


GLAZED PORCELAIN TILE





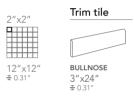






Available sizes










GLAZED PORCELAIN TILE

MATT FINISH

New York **Concrete** | New York **White**



MATT FINISH



IRON





Available sizes	Trim tile
2"x2"	BULLNOSE
12"x24"	3″x24″
± 0.31" / 8 mm ± 12"x12"	¥ 0.31″

SILVER





Available sizes	Trim tile
2"x2"	BULLNOSE
12"x24"	3"x24"
± 0.31" / 8 mm ± 12"x12"	± 0.31"



GLAZED PORCELAIN TILE

SIZE 12"x24"

MATT FINISH



STEEL





vailable size	es
	2"x2"

12"x24" 12"x12" ± 0.31" / 8 mm ± 0.31"

Trim tile



BULLNOSE 3″x24″ ★ 0.31″

PORTLAND

GLAZED PORCELAIN TILE

SIZE 12"x24"

MATT FINISH






v2 **10**%









	2"x2"
12"x24"	12"x12"
T∠ X24 ₹ 0.31″ / 8 mm	TZ XTZ ₹ 0.31″

Trim tile






BARCELONA





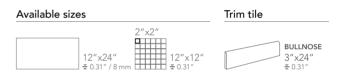
SIZE 12"x24"

MATT FINISH



GOLD













BARCELONA





GLAZED PORCELAIN TILE

WHITE




Available sizes

	2"x2"
12"x24" ∓0.31" / 8 mm	12"x12" ∓ 0.31"

Trim tile



BULLNOSE 3″x24″ ∓ 0.31″



BOSTON

GLAZED PORCELAIN TILE

SIZE 12"x24"

MATT FINISH



	0// 0//
	2"x2"
10// 04//	40// 40//
12″×24″	12"×12"
0.31″ / 8 mm	∓ 0.31″






Available sizes		
	2"x2"	
12"x24" ≩ 0.31" / 8 mm	12"x12" x 0.31″	







WASHINGTON

GLAZED PORCELAIN TILE

SIZE 12"x24"

MATT FINISH

WHITE







PLATINUM



V2 **10%**



2"x2" 12"x24″ ∡ 0.31″ / 8 mm 12″x12″ ≭0.31″







FEATURES & BENEFITS

GLAZED PORCELAIN TILE



TRIM TILE

	BULLNOSE		BU
	3"x24"		
DOLOMITES WHITE	•	NEW YORK CONCRETE	
TUSCANY WHITE	•	NEW YORK WHITE	
OXFORD HONEY	-	CHICAGO IRON	
OXFORD CHESTNUT	-	CHICAGO SILVER	
MALIBÙ WHITE	-	CHICAGO STEEL	
MALIBÙ GREY	-	PORTLAND ASH	
SEQUOIA BLONDE	-	PORTLAND GREY	
SEQUOIA BROWN	-	BARCELONA GOLD	
ASPEN OAK	-	BARCELONA TAUPE	
ASPEN WALNUT	-	BARCELONA WHITE	
MIAMI GREY	•	BOSTON GOLD	
MIAMI TITANIUM	•	BOSTON SILVER	
MIAMI WHITE	•	WASHINGTON WHITE	
	·	WASHINGTON PLATINUM	

MATT FINISH

• . . • • • . . • • . •

BULLNOSE PHYSICAL PROPERTIES 3″x24″ . .

PHISICAL PROPERTIES	IEST ASTM	STANDARD A137.1*	RESULIS
Water absorption *	C373	≤ 0.5%	COMPLY WITH ANSI A137.1
DCOF Average dynamic coefficient of friction **	BOT 3000 test	≥ 0.42	≥ 0.42
Resistance to freeze/thaw cycling *	C1026	As reported	RESISTANT
Warpage (edge)	C485	Warpage ± 0.4% or ± 0.05 in	COMPLY WITH ANSI A137.1
Warpage (diagonal)	C485	Warpage ± 0.4% or ± 0.07 in	COMPLY WITH ANSI A137.1
Wedging	C502	± 0.25% or ± 0.03 in	COMPLY WITH ANSI A137.1
Chemical resistance	C650	As reported	UNAFFECTED
Thickness	C499	Range: 0.04 in	COMPLY WITH ANSI A137.1

NORTH AMERICAN

RESUITS

* Average values referred to our production and related to the matt finish of the product.
** As far as values relating to the matt finish of the product and to tests carried out by certified external laboratories whose results are available upon request at Headoffice, we are willing to check the lot you are interested in purchasing.

- Be sure to use pavers belonging to the same caliber. - Test results are available on request.

- The information provided can be subject to change. Please refer to http://contract.landmarkceramics.com for the latest, most accurate and up-to-date information.



COLOR SHADING

The colors of tiles printed in this catalog may differ from actual tiles. Tile colors reproductions in this catalog are representative only. Slight tone and shade variations are inherent in porcelain tiles. Before selecting a color, we recommend that you contact your local representative, who will provide you with a sample piece of the requested tile.

This porcelain tile product is manufactured with a V2/V3 shade variation. Remember that the amount of color as well as the texture of each piece may vary from tile to tile. Inspect the product immediately upon delivery and select tiles from many boxes during installation to minimize and blend any possible color difference.



UNIFORM APPEARANCE SLIGHT VARIATION

TILE PERFORMANCE DATA

TEST ASTM

CLEANING INFORMATION

FIRST FLOOR DEEP CLEANING AFTER INSTALLATION

After Grouting the Joints (pic. 1) It is important to remove the excess grout with a sponge and clear water (pic. 2). After 12/48 hours, the grout in the joints will have "set up" /hardened significantly. There will be a noticeable residual "haze". Typically, a diluted acid cleaner specifically for removing "Grout Haze", combined with a soft scrubbing pad will remove the majority if not all the "Haze". Change your acid/water solution frequently for best results. It is also recommended to keep a bucket of clean water to remove the acid/water solution. It is recommended to keep and use clean dry towels to help remove as much residual water and keep the floor as dry as possible. Please refer to the cleaning chemical company's suggested methods and dilution rates. (pic. 3). For areas with excess grout or grout that becomes adhered to the face of the tile, further cleaning with an Acid/ Water Solution may be necessary. Please refer to the Cleaning Chemical Company's instructions as not all acids or chemicals are the same.

The excess grout residue (pic. 4-5) must be removed so that it does not dry and stick on the surface. It is necessary to change the cleaning water frequently and rinse well. The use of a floor-washing machine combined with the use of a diluted acid detergent helps reach the spaces between adjacent tiles and clean them properly. If such a cleaning procedure is not carried out, or if such cleaning is carried out too late, the grout residue creates an absorbent film, which holds dirt, making the surface difficult to clean: in this case, Landmark Ceramics will not be liable for any damage caused to the surface.

ORDINARY CLEANING

Ordinary maintenance must be carried out using specialized detergents to remove stains but these detergents must not leave a wax, film or membrane residue. Rinsing well with plenty of clean water is a fundamental part of the cleaning procedure, therefore we advise against the use of products which state that they "do not need rinsing".

OTHER RECOMMENDATIONS

Bright colored products, in particular white and extra-white tiles, are very delicate and, although for all intent and purpose are hygienically clean, However, they can get dirthy more easily than darker tiles. It is therefore necessary to remember that these particular products require careful regular maintenance. Sealers are unnecessary, especially in the case of our **Landmark Contract** Product line. Sealing will change the D.C.O.F. (Dynamic Co-efficient of Friction) resulting in a surface that will become more slippery. Also because Porcelain has such a low absorption the sealer will unlikely stick and most likely the sealer will flake off over time.



PIC	1.	Fill	joint	with	grout.	

PIC 2. Remove excess grout with clean water. PIC 3. Add specific acid cleaning agent for porcelain tille to clean water.

acid **PIC 4.** First floor deep cleaning after 12/48 h from installation.


from PIC 5. Removal of excess grout residues with hard brush.

TYPE OF STAIN	SOLUTION	DETERGENTS	MANUFACTURER			
		INORGANIC STAINS				
Cement		DETERGENT WITH AN ACID BASIS *				
Carbon Calcium Efflorescence Chalk Metallic residues Rust	Acid	DETERDEK or similar	UNITED STATES > Fila Chemicals USA, Corp.10800 N.W. 21st Street #170 Miami, FL 33172 USA Tel. +1-305-513-0708 email filausa@filasolutions.com			
Cement-based grout Colored grout Wall paint		KERANET (liquid) or similar	MAPEI Americas Headquarters 1144 E. Newport Center Drive Deerfield Beach, Florida 33442			
		ORGANIC STAINS				
		LIMITED FOAM TYPE PRODUCT **				
Coca Cola Ice Cream Coffee Wine Beer Animal fats	Alkaline and neutral	PS87 or similar	UNITED STATES > Fila Chemicals USA, Corp.10800 N.W. 21st Street #170 Miami, FL 33172 USA Tel. +1-305-513-0708 email filausa@filasolutions.com			
Vegetable fats Mustard Mayonnaise Ketchup Jam Linseed oil Lipstick Wax		FILACLEANER or similar	UNITED STATES > Fila Chemicals USA, Corp. 10800 N.W. 21st Street #170 Miami, FL 33172 USA Tel. +1-305-513-0708 email filausa@filasolutions.com			
		Ammonium	Universal			
RESIDUAL RINGS of organic nature	Saline solution	Sodium hypochloride (bleach for white laundry)	Universal			
Silicone oils Machine Oil		FILASOLV or similar	UNITED STATES > Fila Chemicals USA, Corp.10800 N.W. 21st Street #170 Miami, FL 33172 USA Tel. +1-305-513-0708 email filausa@filasolutions.com			
Resins and glazes Coal and natural rubber		Aceton	Universal			
Encres et feutres		NITRO - THINNER	Universal			
		TURPENTINE	Universal			
		TRICHLORETHYLENE	Universal			
Tire		CIF AMMONIACAL	Universal			
		HAND CLEANSER	Universal			
Silicone and chewin-gum		Ice+scraper				

N.B. When using the above products, the instructions on the package should be followed.

Detergent with an acid base: a detergent with an acid basis, specifically recommended after bath floor or wall installation, for the decalcioficant cleaning and the regular maintenance.

** Limited foam type product: a limited foam type product degreasing and general cleaning, suitable for all types of stains but especially for remove of vegetable and animals fats.







an Architectural Ceramics brand





an Architectural Ceramics brand

CONTACT INFORMATION: www.architessa.com 1.800.287.1742 For general sales inquiries: sales@architessa.com For commercial & hospitality sample requests: samples@architessa.com