



an Architectural Ceramics brand























www.architessa.com



COLORS



Alta



Murray



Midvale



Bixby



Bringham

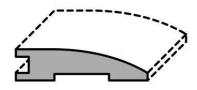


Millcreek

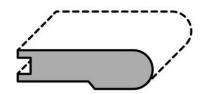
BOXES MAY CONTAIN RANDOM LENGTHS UP TO 58.25" x 6.375"



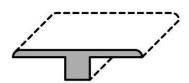
HARDWOOD TRANSITION PIECES



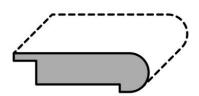
Flush Reducer



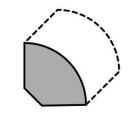
Flush Stairnose



T-Molding



Overlap Stairnose



Quarter Round

Trim images are for illustration purposes only. Actual dimensions will vary.



AVAILABLE SIZES

Boxes May Contain Random Lengths Up To 58.25" x 6.375"

Lead times for specialty & non-stocked items varies depending on product ordered, quantity, and destination. Please contact Architessa to determine the lead time to order samples and material.

DESCRIPTION

STANTEN's transitional aesthetic and a masterful composition of color equates to timeless beauty. Our exclusive antiquing process emulates the layered complexity of a naturally time-worn surface. Smooth and imperfect surface texture and multi-colored staining process creates a visual tapestry of movement and dimension.

INSTALLATION & MAINTENANCE

STANTEN may be installed using standard wood installation methods and materials. An Architessa sales representative will advise you on general installation questions.

• INSTALLATION: NAIL, STAPLE, GLUE, FLOATING • INSTALLATION GRADE: ABOVE, ON, BELOW

TECHNICAL INFORMATION

TYPE: ENGINEERED WOOD

SPECIES: MAPLE ORIGIN: CHINA

SIZE: 6.38" WIDTH, RANDOM LENGTHS FROM 15.75"

TO 74.8"

EDGE: SCRAPED

FINISH: LUSTER-LOCK ULTRA

GLOSS LEVEL: 20

THICKNESS: 12 7MM

TRAFFIC RATING: HEAVY RESIDENTIAL &

LIGHT COMMERCIAL VARIATION: MODERATE TEXTURE: DISTRESSED

RADIENT HEAT APPROVED: YES

ENVIRONMENT: N/A

CONTACT INFORMATION:

www.architessa.com 1.800.287.1742

For general sales inquiries: sales@architessa.com

For commercial & hospitality sample requests: samples@architessa.com

Headquarters: 1803 Research Blvd. Suite 402 Rockville, MD 20850