

PC-FP-600A-LF SERIES & TRANSITION BALL VALVES

The NIBCO® Press System ball valve bodies are manufactured from a lead-free* brass alloy. They are dezincification-resistant (DZR) and feature a press end with leak detection and a rating to 250 PSI cold working pressure (CWP). Press System transition valves allow transition from one piping system to another.

BALL VALVES

APPLICATIONS

- Drinking Water
- Domestic Hot and Cold Water
- HVAC (condensors, chilled water, hot water heating)
- Isolation and Throttling (half-open to full-open only)
- Connect to Rigid Copper Tubing Manufactured per ASTM B88, Condition H (hard drawn)

MATERIALS & CONSTRUCTION

- Lead-free Brass Dezincification Resistant (DZR)
- Leak Detection
- 250 PSI CWP
- 225 PSI at 250° F
- Two-piece Body
- Full Port
- Blowout-proof Stem
- PTFE Seats

DESIGN CRITERIA

- Certified to:
 - IAPMO/ANSI Z1157
 - NSF/ANSI-61 & 372
 - MSS SP-145
 - NSF 14 (PEX end)

*Weighted average lead content $\leq 0.25\%$



AHFAD OF THE FLOW®

WORLD HEADQUARTERS

WEB: www.nibco.com

NIRCO INC

1516 MIDDLEBURY STREET ELKHART, IN 46516-4740 USA DOMESTIC CUSTOMER SERVICE PHONE: 800.234.0227

FAX: 800.234.0557

INTERNATIONAL OFFICE
PHONE: +1/574.295.3327
FAX: +1/574.295.3455

The PC-FP-600A-LF Series PC-FP600A-LF RFIAMS II NIBCO MARKE 21 ANEAD OF THE FLOW PC-FP600A-LF SEMAND IN SEM PC-FP600A-LF SPARS H STARS H S PC-FP60DA-LF MFMB (I PC-FP60DA-LF MFIAND III PC-FP600A-LF MFAMS III PC-FP600A-LF REFURE IT REFURE PC-FP600A-LF MFRASE ST ST ANEAD OF THE ELONG ST ST PC-FP600A-LF MFMAS 177 S NIBCO MFMAS 177 AMEAD OF THE COMP PC-FPGODA-LF MFRANCE 17 St. NIESCO MFRANCE 17 ST. OF THE FLOW MFRANCE 17 ST PC-FP600A-LF MPARE III *Not a new valve. **Not yet available. Coming soon in fall of 2018.





PCPXA-FP-600A-LF

Press x PEX Cold Expansion F1960 1/2" - 2"



PCPX-FP-600A-LF

Press x PEX Crimp F1807 1/2" - 2"



PC-FP-600A-LF-W

Press x Press with Wing Handle 1/2" - 1"



PC-FP-600A-LF-HC

Press x Hose Cap 1/2" - 3/4"



PC-FP-600A-D-LF

Ball Valve Press by Press with Drain/Bleeder 1/2" - 1"



PCT-FP-600A-LF

Press x FIP 1/2" - 1"



PCU-FP-600A-LF**

Press x Press Union 1/2" - 1"



PCFU-FP-600A-LF

Press x FIP Union 1/2" - 1"



PCMT-FP-600A-LF

Press x MIP 1/2" - 1"



PCMU-FP-600A-LF

Press x MIP Union 1/2" - 1"



PCSU-FP-600A-LF

Press x Solder Union 1/2" - 1"



Easier. Faster. Better.

Save time and money with the new NIBCO® Press Transition Ball Valves

NIBCO is proud to introduce the new Press System ball valve PC-FP-600-A-LF series with the exclusive press by PEX transition valve design. This innovative valve needs no extra fittings or components to transition from copper piping to PEX piping.

Transition from Press to PEX F1960 or F1807

Previous steps to make when transitioning from copper to PEX piping...

- 1 ... crimp press valve to copper piping
- 2 ... solder copper piping to PEX adapter
- 3 ... connect adapter to PEX piping

Current steps with new press transition ball valves...

1 ... connect press transition valve to PEX piping



Easier Installation.

Less connections to make. From three connections to only one.



Faster Installation.

Save time by not cobbling extra parts together.



Better Installation.

Eliminate up to two leak paths.



(Example above shows the amount of steps the new press transition valves are eliminating when moving from copper to PEX piping.)



Features: Press Ends Leak Detection ● Two-Piece Body ● PTFE Seats ● Full Port ● Blowout-Proof Stem

Approvals: IAPMO/ANSI Z1157 (IGC-157) • NSF/ANSI-61 & 372 • MSS SP-145 • Conforms to ASME B16.51†

Size range: 1/2" - 2"

Pressure rating: 250 PSI non-shock cold working pressure Maximum pressure / temperature: 225 PSI at 250° F

Lead-Free* markings:

White handle and blue hang tag

Applications: Drinking Water ● Domestic Hot & Cold Water ● HVAC (condensors, chilled water, hot water heating) ● Isolation and Throttling (half-open to full-open only) ● Connect to Rigid Copper Tubing Manufactured per ASTM B88, Condition H (hard drawn)

Reference Press System catalog for updated Approved Tool and Jaw Compatibility Matrix list.

Not intended for steam or gas usage.

MATERIAL LIST

	IVIAI ENIAL LIST
PART	SPECIFICATION
1. Body	Forged DZR Copper Alloy - C46500
2. Seat Seal	PTFE
3. O-ring	EPDM - ASTM D2000
4. Washer	PTFE
5. Lock Nut	Stainless Steel + Nylon
6. Handle	Steel, Plated
7. Stem	Brass
8. Ball	Chrome Plated Brass - C46500 (1/2"-1")
	Stainless Steel 316 (11/4"-2")
9. End Cap	Forged DZR Copper Alloy - C46500
10. O-ring	EPDM - ASTM D2000
11. Metal Ring	Stainless Steel (1-1/4"-2") [‡]

Options:

- Extended lever
- EPDM Seal for Press Ends
- Wing Handle

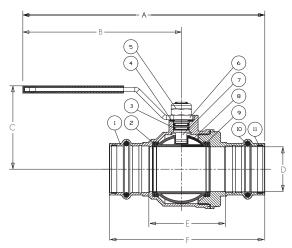


Handle Markings



PC-FP-600A-LF

Press x Press 1/2" - 2" (Patent Pending sizes 1-1/4" - 2")



PC-FP-600A-LF Press x Press 1/2" - 2"*

DIMENSIONS—WEIGHTS—QUANTITIES

SIZE	A		B		C		D		E			F	Weight		
In.	ln.	mm.	In.	mm.	In.	mm.	ln.	mm.	In.	mm.	ln.	mm.	Lbs.	Kg.	
1/2	4.57	116	3.66	93	2.09	53	0.631	16.03	1.30	33.0	2.87	73.0	0.38	0.17	
3/4	5.71	145	4.17	106	2.80	71	0.883	22.43	1.63	41.5	3.44	87.5	0.73	0.33	
1	5.83	148	4.17	106	3.15	80	1.140	28.96	1.83	46.5	3.64	92.5	1.00	0.46	
1-1/4 [±]	6.97	177	4.61	117	2.52	64	1.386	35.20	2.19	55.5	4.43	112.5	1.70	0.77	
1-1/2:	9.06	230	6.30	160	3.23	82	1.636	41.56	2.52	64.0	5.30	134.5	2.37	1.08	
2±	9.88	251	6.30	160	3.23	82	2.137	54.28	3.39	86.0	6.69	170.0	3.96	1.80	

IAPMO/ANSI Z1157: in addition to meeting ICG-157 test requirements, the IAPMO/ANSI Z1157 also requires Press ends to be fully tested to IAPMO PS-117 performance requirements which includes the following additional tests:

- 2. Unrestrained Hydrostatic Pressure Test at 20 °C (58°F)
- 3. Static Torsion Test for Press Connections
- 4. Bending Test
- 5. Vacuum Test

1. Unrestrained Hydrostatic Pressure Test at 20 °C (68°F) 6. Hydraulic Shock (Water Hammer) Test

- 7. Vibration Test
- 8. Thermal Cycling Test
- 9. Alternate Thermal Cycling Test
- 10. Dynamic Torsion Test for Press Connections

Visit our website for the most current information.

*Weighted average lead content ≤ 0.25%

†Tested to the performance criteria of ASME B16.51

††Patent Pending



Features: Press Ends Leak Detection • Two-Piece Body • PTFE Seats • Full Port • Blowout-Proof Stem

Approvals: IAPMO/ANSI Z1157 (IGC-157) • NSF/ANSI-61 & 372 • MSS SP-145 • Conforms to ASME B16.51[†]

Size range: 2 1/2" - 4"

Pressure rating: 200 PSI non-shock cold working pressure Maximum pressure / temperature: 200 PSI at 200° F

Lead-Free* markings:

White handle and blue hang tag

Applications: Drinking Water • Domestic Hot & Cold Water • HVAC (condensors, chilled water, hot water heating) • Isolation and Throttling (half-open to full-open only) • Connect to Rigid Copper Tubing Manufactured per ASTM B88, Condition H (hard drawn)

Reference Press System catalog for updated Approved Tool and Jaw Compatibility Matrix list.

Not intended for steam or gas usage.

MATERIAL LIST

	IVI/ (I EIII/ (E EIO	' -
	PART	SPECIFICATION
1	Handle	Steel Plated
2	Handle Cover	PVC
3	Handle Lock Nut	Steel
4	Stem	Brass/Bronze
5	Packing Nut	Brass/Bronze
6	Packing	PTFE
7	Leak Detection O-ring	EPDM - ASTM D2000
8	O-ring, Boss Seal	EPDM - ASTM D2000
9	Body End	Brass/Bronze
10	Ball	Stainless Steel
11	Body	Brass/Bronze
12	Ball Seat Seal	PTFE
13	Press End Adaptor w/Leak Detection	ASTM B75 Alloy C12200

Options:

- Extended lever
- **EPDM Seal for Press Ends**



Handle Markings

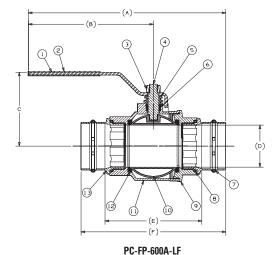








PC-FP-600A-LF Press x Press 2 1/2" - 4"



Press x Press 2 1/2" - 4"

DIMENSIONS—WEIGHTS—QUANTITIES

SIZE		Α		B		C		D		E			F	Weight		
ln.	mm.	In.	mm.	In.	mm.	In.	mm.	In.	mm.	In.	mm.	In.	mm.	Lbs.	Kg.	
2 1/2"	15	13.07	332	8.66	220	4.8	121.9	2.52	64	5.88	149.3	8.81	223.7	9.55	4.33	
3	20	13.67	347.2	8.66	220	5.12	130	2.91	73.9	6.71	170.4	10.03	261.6	13.07	5.93	
4	25	15.87	403.1	9.61	244.1	5.98	151.9	3.9	99	8.21	208.5	12.53	318.2	26.32	11.94	

IAPMO/ANSI Z1157: in addition to meeting ICG-157 test requirements, the IAPMO/ANSI Z1157 also requires Press ends to be fully tested to IAPMO PS-117 performance requirements which includes the following additional tests:

*Weighted average lead content $\leq 0.25\%$ [†]Tested to the performance criteria of ASME B16.51

- 1. Unrestrained Hydrostatic Pressure Test at 20 °C (68°F)
- 2. Unrestrained Hydrostatic Pressure Test at 93 °C (200°F)
- 3. Static Torsion Test for Press Connections 4. Bending Test
- 5. Vacuum Test

- 6. Hydraulic Shock (Water Hammer) Test
- 7. Vibration Test
- 8. Thermal Cycling Test
- 9. Alternate Thermal Cycling Test
- 10. Dynamic Torsion Test for Press Connections



Features: Press Ends Leak Detection • Wing Handle • Two-Piece Body • PTFE Seats • Full Port • Blowout-Proof Stem

Approvals: IAPMO/ANSI Z1157 (IGC-157) • NSF/ANSI-61 & 372 • MSS SP-145 • Conforms to ASME B16.51†

Size range: 1/2" - 1"

Pressure rating: 250 PSI non-shock cold working pressure Maximum pressure / temperature: 225 PSI at 250° F

Lead-Free* markings:

White handle and blue hang tag

Applications: Drinking Water ● Domestic Hot & Cold Water ● HVAC (condensors, chilled water, hot water heating) ● Isolation and Throttling (half-open to full-open only) ● Connect to Rigid Copper Tubing Manufactured per ASTM B88, Condition H (hard drawn)

Reference Press System catalog for updated Approved Tool and Jaw Compatibility Matrix list.

Not intended for steam or gas usage.

MATERIAL LIST

		WATERIAL LIGI
	PART	SPECIFICATION
1.	Body	Forged DZR Copper Alloy - C46500
2.	Seat Seal	PTFE
3.	0-ring	EPDM - ASTM D2000
4.	Washer	PTFE
5.	Lock Nut	Stainless Steel + Nylon
6.	Handle	Steel, Plated
7.	Stem	Brass
8.	Ball	Chrome Plated Brass - C46500
9.	End Cap	Forged DZR Copper Alloy - C46500
10.	0-ring	EPDM - ASTM D2000

Options:

- Extended lever
- EPDM Seal for Press Ends
- Lever Handle





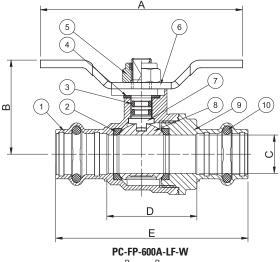






PC-FP-600A-LF-W

Press x Press 1/2" - 1"



C-FP-600A-LF-N Press x Press 1/2" - 1"

DIMENSIONS—WEIGHTS—QUANTITIES

Size		Α		В		С)		E	Weight		
In.	mm.	In.	mm.	ln.	mm.	ln.	mm.	In.	mm.	ln.	mm.	Lbs.	Kg.	
1/2	12.7	3.11	79.00	1.45	36.80	0.59	15.00	1.39	35.20	2.96	75.20	0.4230	0.1918	
3/4	19.05	4.25	108.00	2.15	54.70	0.79	20.00	1.70	43.20	3.51	89.20	0.8020	0.3637	
1	25.40	4.25	108.00	2.31	58.70	0.98	25.00	1.90	48.20	3.71	94.20	1.0930	0.4957	

IAPMO/ANSI Z1157: in addition to meeting ICG-157 test requirements, the IAPMO/ANSI Z1157 also requires Press ends to be fully tested to IAPMO PS-117 performance requirements which includes the following additional tests:

- 1. Unrestrained Hydrostatic Pressure Test at 20 °C (68°F)
- 2. Unrestrained Hydrostatic Pressure Test at 93 °C (200°F)
- 3. Static Torsion Test for Press Connections
- 4. Bending Test 5. Vacuum Test

- 6. Hydraulic Shock (Water Hammer) Test
- 7. Vibration Test
- 8. Thermal Cycling Test
- 9. Alternate Thermal Cycling Test
- 10. Dynamic Torsion Test for Press Connections

*Weighted average lead content ≤ 0.25%

†Tested to the performance criteria of ASME B16.51



Features: Press End Leak Detection • Two-Piece Body • PTFE Seats • Full Port • Blowout-Proof Stem

Approvals: IAPMO/ANSI Z1157 (IGC-157) • NSF/ANSI-61 & 372 • MSS SP-145 • Conforms to ASME B16.51†

Size range: 1/2" - 1"

Pressure rating: 250 PSI non-shock cold working pressure Maximum pressure / temperature: 225 PSI at 250° F

Lead-Free* markings:

White handle and blue hang tag

Applications: Drinking Water ● Domestic Hot & Cold Water ● HVAC (condensors, chilled water, hot water heating) ● Isolation and Throttling (half-open to full-open only) ● Connect to Rigid Copper Tubing Manufactured per ASTM B88, Condition H (hard drawn)

Reference Press System catalog for updated Approved Tool and Jaw Compatibility Matrix list.

Not intended for steam or gas usage.

MATERIAL LIST

	1017 (1 21117 (2 210 1
PART	SPECIFICATION
1. Body	Forged DZR Copper Alloy - C46500
2. Seat Seal	PTFE
3. O-ring	EPDM - ASTM D2000
4. Washer	PTFE
5. Lock Nut	Stainless Steel + Nylon
6. Handle	Steel, Plated
7. Stem	Brass
8. Ball	Chrome Plated Brass - C46500 (1/2"-1")
9. End Cap	Forged DZR Copper Alloy - C46500
10. O-ring	EPDM - ASTM D2000

Options:

- Extended lever
- EPDM Seal for Press Ends
- Wing Handle



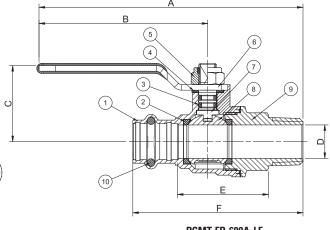
Handle Markings





PCMT-FP-600A-LF

Press x MIP 1/2" - 1"



PCMT-FP-600A-LF Press x Male 1/2" - 1"

DIMENSIONS—WEIGHTS—QUANTITIES

S	SIZE		A		3	C		D					F	Weight	
In.	mm.	ln.	mm.	In.	mm.	ln.	mm.	ln.	mm.	In.	mm.	In.	mm.	Lbs.	Kg.
1/2	12.7	5.30	134.70	3.62	92.00	1.34	34.00	0.59	15.00	1.60	40.70	3.00	76.20	0.4520	0.2050
3/4	19.05	6.07	154.20	4.13	105.00	2.06	52.20	0.79	20.00	2.00	50.70	3.53	89.70	0.7940	0.3601
1	25.40	6.29	159.70	4.13	105.00	2.21	56.20	0.98	25.00	2.23	56.70	3.89	98.70	1.1730	0.5320

IAPMO/ANSI Z1157: in addition to meeting ICG-157 test requirements, the IAPMO/ANSI Z1157 also requires Press ends to be fully tested to IAPMO PS-117 performance requirements which includes the following additional tests:

- 1. Unrestrained Hydrostatic Pressure Test at 20 $^{\rm o}{\rm C}$ (68°F)
- 2. Unrestrained Hydrostatic Pressure Test at 93 $^{\circ}\text{C}$ (200 $^{\circ}\text{F})$
- 3. Static Torsion Test for Press Connections
- 4. Bending Test
- 5. Vacuum Test

- 6. Hydraulic Shock (Water Hammer) Test
- 7. Vibration Test
- 8. Thermal Cycling Test
- 9. Alternate Thermal Cycling Test
- 10. Dynamic Torsion Test for Press Connections

*Weighted average lead content ≤ 0.25%

†Tested to the performance criteria of ASME B16.51



Features: Press End Leak Detection • Two-Piece Body • PTFE Seats • Full Port • Blowout-Proof Stem

Approvals: IAPMO/ANSI Z1157 (IGC-157) • NSF/ANSI-61 & 372 • MSS SP-145 • Conforms to ASME B16.51†

Size range: 1/2" - 1"

Pressure rating: 250 PSI non-shock cold working pressure Maximum pressure / temperature: 225 PSI at 250° F

Lead-Free* markings:

White handle and blue hang tag

Applications: Drinking Water • Domestic Hot & Cold Water • HVAC (condensors, chilled water, hot water heating) • Isolation and Throttling (half-open to full-open only) • Connect to Rigid Copper Tubing Manufactured per ASTM B88, Condition H (hard drawn)

Reference Press System catalog for updated Approved Tool and Jaw Compatibility Matrix list.

Not intended for steam or gas usage.

MATERIAL LIST

	MAI LIMAL LIGI
PART	SPECIFICATION
1. Body	Forged DZR Copper Alloy - C46500
2. Seat Seal	PTFE
3. O-ring	EPDM - ASTM D2000
4. Washer	PTFE
5. Lock Nut	Stainless Steel + Nylon
6. Handle	Steel, Plated
7. Stem	Brass
8. Ball	Chrome Plated Brass - C46500
9. End Cap	Forged DZR Copper Alloy - C46500
10. O-ring	EPDM - ASTM D2000

Options:

- Extended lever
- **EPDM Seal for Press Ends**
- Wing Handle



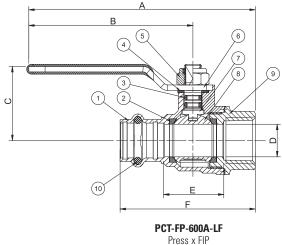
Handle Markings





PCT-FP-600A-LF

Press x FIP 1/2" - 1"



1/2" - 1"

DIMENSIONS—WEIGHTS—QUANTITIES

S	SIZE		Α		3	C			0				F	Weight	
ln.	mm.	In.	mm.	In.	mm.	ln.	mm.	In.	mm.	In.	mm.	In.	mm.	Lbs.	Kg.
1/2	12.7	4.75	120.70	3.62	92.00	1.34	34.00	0.59	15.00	1.09	27.70	2.45	62.20	0.3950	0.1791
3/4	19.05	5.42	137.70	4.13	105.00	2.06	52.20	0.79	20.00	1.37	34.70	2.88	73.20	0.7280	0.3302
1	25.40	5.64	143.20	4.13	105.00	2.21	56.20	0.98	25.00	1.62	41.20	3.24	82.20	1.0520	0.4771

IAPMO/ANSI Z1157: in addition to meeting ICG-157 test requirements, the IAPMO/ANSI Z1157 also requires Press ends to be fully tested to IAPMO PS-117 performance requirements which includes the following additional tests:

- 1. Unrestrained Hydrostatic Pressure Test at 20 °C (68°F)
- 2. Unrestrained Hydrostatic Pressure Test at 93 °C (200°F)
- 3. Static Torsion Test for Press Connections
- 4. Bending Test 5. Vacuum Test

- 6. Hydraulic Shock (Water Hammer) Test
- 7. Vibration Test
- 8. Thermal Cycling Test
- 9. Alternate Thermal Cycling Test
- 10. Dynamic Torsion Test for Press Connections

*Weighted average lead content ≤ 0.25% [†]Tested to the performance criteria of ASME B16.51



Features: Press End Leak Detection • Side Drain/Bleeder • Two-Piece Body • PTFE Seats • Full Port • Blowout-Proof Stem

Approvals: IAPMO/ANSI Z1157 (IGC-157) • NSF/ANSI-61 & 372 • MSS SP-145 • Conforms to ASME B16.51†

Size range: 1/2" - 1"

Pressure rating: 250 PSI non-shock cold working pressure Maximum pressure / temperature: 225 PSI at 250° F

Lead-Free* markings:

White handle and blue hang tag

Applications: Drinking Water • Domestic Hot & Cold Water • HVAC (condensors, chilled water, hot water heating) • Isolation and Throttling (half-open to full-open only) • Connect to Rigid Copper Tubing Manufactured per ASTM B88, Condition H (hard drawn)

Reference Press System catalog for updated Approved Tool and Jaw Compatibility Matrix list.

Not intended for steam or gas usage.

MATERIAL LIST

		, =, .=
	PART	SPECIFICATION
1.	Body	Forged DZR Copper Alloy - C46500
2.	Seat Seal	PTFE
3.	0-ring	EPDM - ASTM D2000
4.	Washer	PTFE
5.	Lock Nut	Stainless Steel + Nylon
6.	Handle	Steel, Plated
7.	Stem	Brass
8.	Ball	Chrome Plated Brass - C46500
9.	End Cap	Forged DZR Copper Alloy - C46500
10.	0-ring	EPDM - ASTM D2000
11.	Washer	EPDM
12.	Nut	Brass

Options:

- Extended lever
- **EPDM Seal for Press Ends**
- Wing Handle



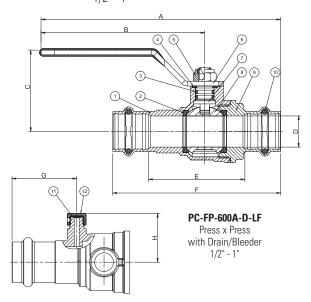
Handle Markings





PC-FP-600A-D-LF

Press x Press with Drain/Bleeder 1/2" - 1"



DIMENSIONS—WEIGHTS—QUANTITIES

S	SIZE		A		Α		Α		В		C		D		E		F		G		Н	We	ight
In.	mm.	ln.	mm.	In.	mm.	In.	mm.	ln.	mm.	ln.	mm.	In.	mm.	In.	mm.	In.	mm.	Lbs.	Kg.				
1/2	12.7	5.26	133.70	3.62	92.00	1.34	34.00	0.59	15.00	2.15	54.70	3.73	94.70	2.09	53.00	1.44	36.50	0.5220	0.2368				
3/4	19.05	6.05	153.70	4.13	105.00	2.06	52.20	0.79	20.00	2.43	61.70	4.24	107.70	2.32	59.00	1.44	36.50	0.8800	0.3991				
1	25.40	6.11	155.20	4.13	105.00	2.21	56.20	0.98	25.00	2.61	66.20	4.42	112.20	2.44	62.00	1.59	40.50	1.2610	0.5719				

IAPMO/ANSI Z1157: in addition to meeting ICG-157 test requirements, the IAPMO/ANSI Z1157 also requires Press ends to be fully tested to IAPMO PS-117 performance requirements which includes the following additional tests:

- 1. Unrestrained Hydrostatic Pressure Test at 20 °C (68°F)
- 2. Unrestrained Hydrostatic Pressure Test at 93 °C (200°F)
- 3. Static Torsion Test for Press Connections
- 4. Bending Test
- 5. Vacuum Test

- 6. Hydraulic Shock (Water Hammer) Test
- 7. Vibration Test
- 8. Thermal Cycling Test
- 9. Alternate Thermal Cycling Test
- 10. Dynamic Torsion Test for Press Connections

*Weighted average lead content ≤ 0.25% [†]Tested to the performance criteria of ASME B16.51



Features: Press End Leak Detection • 3/4" Hose Connection w/Cap • Two-Piece Body • PTFE Seats • Full Port • Blowout-Proof Stem

Approvals: IAPMO/ANSI Z1157 (IGC-157) ● NSF/ANSI-61 & 372 ● MSS SP-145 ● Conforms to ASME B16.51†

Size range: 1/2" - 3/4"

Pressure rating: 250 PSI non-shock cold working pressure Maximum pressure / temperature: 225 PSI at 250° F

Lead-Free* markings:

White handle and blue hang tag

Applications: Drinking Water ● Domestic Hot & Cold Water ● HVAC (condensors, chilled water, hot water heating) ● Isolation and Throttling (half-open to full-open only) ● Connect to Rigid Copper Tubing Manufactured per ASTM B88, Condition H (hard drawn)

Reference Press System catalog for updated Approved Tool and Jaw Compatibility Matrix list.

Not intended for steam or gas usage.

MATERIAL LIST

	PART	SPECIFICATION
1.	Body	Forged DZR Copper Alloy - C46500
2.	Seat Seal	PTFE
3.	O-ring	EPDM - ASTM D2000
4.	Washer	PTFE
5.	Lock Nut	Stainless Steel + Nylon
6.	Handle	Steel, Plated
7.	Stem	Brass
8.	Ball	Chrome Plated Brass - C46500
9.	End Cap	Forged DZR Copper Alloy - C46500
10.	O-ring	EPDM - ASTM D2000
11.	Washer	EPDM
12.	Nut	Brass
13.	Cap Retainer	NBR

Options: • Extended lever

- EPDM Seal for Press Ends
- Wing Handle



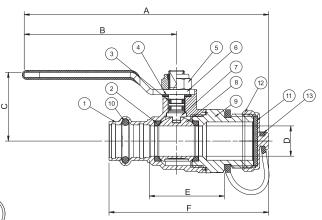
Handle Markings





PC-FP-600A-LF-HC

Press x Hose Cap 1/2" - 3/4"



PC-FP-600A-LF-HC Press x Hose Cap 1/2" - 3/4"

DIMENSIONS—WEIGHTS—QUANTITIES

S	SIZE		Α		3	C		D		E		F		Weight	
In.	mm.	In.	mm.	In.	mm.	ln.	mm.	In.	mm.	In.	mm.	In.	mm.	Lbs.	Kg.
1/2	12.7	4.51	114.50	3.62	92.00	1.34	34.00	0.59	15.00	1.46	37.20	3.11	79.00	0.5220	0.2368
3/4	19.05	5.10	129.50	4.13	105.00	2.06	52.20	0.79	20.00	1.74	44.20	3.52	89.50	0.8090	0.3669

IAPMO/ANSI Z1157: in addition to meeting ICG-157 test requirements, the IAPMO/ANSI Z1157 also requires Press ends to be fully tested to IAPMO PS-117 performance requirements which includes the following additional tests:

- 1. Unrestrained Hydrostatic Pressure Test at 20 °C (68°F)
 2. Unrestrained Hydrostatic Pressure Test at 93 °C (200°F)
- 2. Unrestrained Hydrostatic Pressure Test at 93 °C (200 3. Static Torsion Test for Press Connections
- 4. Bending Test
- 5. Vacuum Test

- 6. Hydraulic Shock (Water Hammer) Test
- 7. Vibration Test
- 8. Thermal Cycling Test
- 9. Alternate Thermal Cycling Test
- 10. Dynamic Torsion Test for Press Connections

*Weighted average lead content ≤ 0.25%
†Tested to the performance criteria of ASME B16.51



Features: Press End Leak Detection ● PEX end F1960 Cold Expansion ● Two-Piece Body ● PTFF Seats ● Blowout-Proof Stem

Approvals: IAPMO/ANSI Z1157 (IGC-157) ● NSF/ANSI-14 61 & 372 ● MSS SP-145 ● Conforms to ASME B16.51†

Size range: 1/2" - 2"

Pressure rating: 250 PSI non-shock cold working pressure Maximum pressure / temperature: 225 PSI at 250° F

Lead-Free* markings: White handle and blue hang tag

Applications: Drinking Water ● Domestic Hot & Cold Water ● HVAC (condensors, chilled water, hot water heating) ● Isolation and Throttling (half-open to full-open only) ● Connect to Rigid Copper Tubing Manufactured per ASTM B88, Condition H (hard drawn)

Reference Press System catalog for updated Approved Tool and Jaw Compatibility Matrix list.

Not intended for steam or gas usage.

MATERIAL LIST

	PART	SPECIFICATION
1.	Body	Forged DZR Copper Alloy - C46500
2.	Seat Seal	PTFE
3.	0-ring	EPDM - ASTM D2000
4.	Washer	PTFE
5.	Lock Nut	Stainless Steel + Nylon
6.	Handle	Steel, Plated
7.	Stem	Brass
8.	Ball	Chrome Plated Brass - C46500 (1/2"-1")
		Stainless Steel 316 (11/4"-2")
9.	End Cap	Forged DZR Copper Alloy - C69300
10.	0-ring	EPDM - ASTM D2000
11.	Metal Ring	Stainless Steel (1-1/4"-2")‡

Options:

- Extended lever
- EPDM Seal for Press Ends
- Wing Handle



Handle Markings





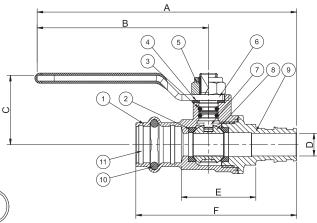




PCPXA-FP-600A-LF

Press x PEX (F1960 - Cold Expansion)

1/2" - 2" Patent Pending sizes 1-1/4" - 2"



PCPXA-FP-600A-LF

Press x PEX (F1960 - Cold Expansion) 1/2" - 2" ^{††}

DIMENSIONS—WEIGHTS—QUANTITIES

SI	SIZE		A		B		C)				F	We	ight
ln.	mm.	In.	mm.	In.	mm.	ln.	mm.	ln.	mm.	In.	mm.	In.	mm.	Lbs.	Kg.
1/2	12.7	5.15	130.90	3.62	92.00	1.20	30.55	0.39	10.00	1.30	32.90	2.79	70.90	0.3400	0.1542
3/4	19.05	5.48	139.20	3.62	92.00	1.34	34.00	0.60	15.30	1.48	37.70	3.33	84.70	0.5090	0.2308
1	25.40	6.37	161.70	4.13	105.00	2.06	52.20	0.79	20.00	1.74	44.20	3.83	97.20	0.8620	0.3909
1 1/4															
1 1/2							(Coming So	on						
2															

IAPMO/ANSI Z1157: in addition to meeting ICG-157 test requirements, the IAPMO/ANSI Z1157 also requires Press ends to be fully tested to IAPMO PS-117 performance requirements which includes the following additional tests:

- 1. Unrestrained Hydrostatic Pressure Test at 20 °C (68°F) 2. Unrestrained Hydrostatic Pressure Test at 93 °C (200°F)
- 2. Unrestrained Hydrostatic Pressure Test at 93 °C (200°)
 3. Static Torsion Test for Press Connections
- 4. Bending Test
- 5. Vacuum Test

- 6. Hydraulic Shock (Water Hammer) Test
- 7. Vibration Test
- 8. Thermal Cycling Test
- 9. Alternate Thermal Cycling Test
- 10. Dynamic Torsion Test for Press Connections

*Weighted average lead content $\leq 0.25\%$ †Tested to the performance criteria of ASME B16.51

††Patent Pending



Features: Press End Leak Detection • PEX End F1807 Crimp • Two-Piece Body • PTFE Seats • Blowout-Proof Stem

Approvals: IAPMO/ANSI Z1157 (IGC-157) ● NSF/ANSI-14 61 & 372 ● MSS SP-145 ● Conforms to ASME B16.51†

Size range: 1/2" - 2"

Pressure rating: 250 PSI non-shock cold working pressure Maximum pressure / temperature: 225 PSI at 250° F

Lead-Free* markings:

White handle and blue hang tag

Applications: Drinking Water ● Domestic Hot & Cold Water ● HVAC (condensors, chilled water, hot water heating) ● Isolation and Throttling (half-open to full-open only) ● Connect to Rigid Copper Tubing Manufactured per ASTM B88, Condition H (hard drawn)

Reference Press System catalog for updated Approved Tool and Jaw Compatibility Matrix list.

Not intended for steam or gas usage.

MATERIAL LIST

		WINTE EIGH
	PART	SPECIFICATION
1.	Body	Forged DZR Copper Alloy - C46500
2.	Seat Seal	PTFE
3.	O-ring	EPDM - ASTM D2000
4.	Washer	PTFE
5.	Lock Nut	Stainless Steel + Nylon
6.	Handle	Steel, Plated
7.	Stem	Brass
8.	Ball	Chrome Plated Brass - C46500 (1/2"-1")
		Stainless Steel 316 (11/4"-2")
9.	End Cap	Forged DZR Copper Alloy - C69300
10.	O-ring	EPDM - ASTM D2000
11.	Metal Ring	Stainless Steel (1-1/4"-2") [‡]

Options:

- Extended lever
- EPDM Seal for Press Ends
- Wing Handle



Handle Markings

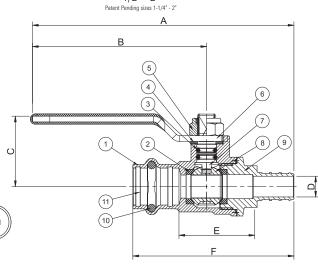
Dezincification Resistant NSF/ANSI-14 61 & 372 IAPMO/ANSI Z1157





PCPX-FP-600A-LF

Press x PEX (F1807 - Crimp) 1/2" - 2"



PCPX-FP-600A-LFPress x PEX (F1807 - Crimp)
1/2" - 2" ^{††}

DIMENSIONS—WEIGHTS—QUANTITIES

	22														
SI	SIZE		Α		В		C		D		<u> </u>		F	Weight	
ln.	mm.	ln.	mm.	In.	mm.	ln.	mm.	In.	mm.	In.	mm.	In.	mm.	Lbs.	Kg.
1/2	12.7	5.11	129.90	3.62	92.00	1.20	30.55	0.39	10.00	1.30	32.90	2.75	69.90	0.3280	0.1487
3/4	19.05	5.19	131.70	3.62	92.00	1.34	34.00	0.60	15.30	1.50	38.20	3.04	77.20	0.4810	0.2181
1	25.40	5.97	151.70	4.13	105.00	2.06	52.20	0.80	20.30	1.72	43.70	3.43	87.20	0.7850	0.3560
1 1/4															
1 1/2	Coming Soon														

IAPMO/ANSI Z1157: in addition to meeting ICG-157 test requirements, the IAPMO/ANSI Z1157 also requires Press ends to be fully tested to IAPMO PS-117 performance requirements which includes the following additional tests:

- 1. Unrestrained Hydrostatic Pressure Test at 20 $^{\circ}\text{C}$ (68°F)
- 2. Unrestrained Hydrostatic Pressure Test at 93 °C (200°F) 3. Static Torsion Test for Press Connections
- 3. Static Torsion Test for Press Connec 4. Rending Test
- 5. Vacuum Test
- 6. Hydraulic Shock (Water Hammer) Test
- 7. Vibration Test 8. Thermal Cycling Test
- 9. Alternate Thermal Cycling Test
 10. Dynamic Torsion Test for Press Connections

*Weighted average lead content $\leq 0.25\%$ †Tested to the performance criteria of ASME B16.51

**Patent Pending



Features: Press End Leak Detection ● FIP Union ● Two-Piece Body ● PTFE Seats ● Full Port ● Blowout-Proof Stem

Approvals: IAPMO/ANSI Z1157 (IGC-157) ● NSF/ANSI-61 & 372 ● MSS SP-145 ● Conforms to ASME B16.51†

Size range: 1/2" - 1"

Pressure rating: 250 PSI non-shock cold working pressure Maximum pressure / temperature: 225 PSI at 250° F

Lead-Free* markings:

White handle and blue hang tag

Applications: Drinking Water • Domestic Hot & Cold Water • HVAC (condensors, chilled water, hot water heating) • Isolation and Throttling (half-open to full-open only) • Connect to Rigid Copper Tubing Manufactured per ASTM B88, Condition H (hard drawn)


Reference Press System catalog for updated Approved Tool and Jaw Compatibility Matrix list.



MATERIAL LIST

	PART	SPECIFICATION
1.	Body	Forged DZR Copper Alloy - C46500
2.	Seat Seal	PTFE
3.	0-ring	EPDM - ASTM D2000
4.	Washer	PTFE
5.	Lock Nut	Stainless Steel + Nylon
6.	Handle	Steel, Plated
7.	Stem	Brass
8.	Ball	Chrome Plated Brass - C46500
9.	End Cap	Forged DZR Copper Alloy - C46500
10.	0-ring	EPDM - ASTM D2000
11.	Fitting	Forged DZR Copper Alloy - C46500
12.	Washer	EPDM
13.	Nut	Brass

Handle Markings



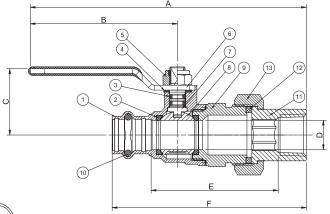






PCFU-FP-600A-LF

Press x FIP Union 1/2" - 1"



PCFU-FP-600A-LF Press x FIP Union 1/2" - 1"

DIMENSIONS—WEIGHTS—QUANTITIES

S	SIZE		Α		В		C		D		E		F		eight
In.	mm.	In.	mm.	In.	mm.	ln.	mm.	In.	mm.	In.	mm.	In.	mm.	Lbs.	Kg.
1/2	12.7	6.23	158.20	3.62	92.00	1.34	34.00	0.59	15.00	2.57	65.20	3.93	99.70	0.7720	0.3501
3/4	19.05	6.92	175.70	4.13	105.00	2.06	52.20	0.79	20.00	2.84	72.20	4.38	111.20	1.2040	0.5461
1	25 40	7 17	182 20	4 13	105.00	2 21	56 20	0.98	25.00	3 11	79 NN	4 77	121 20	1 7750	0.8051

IAPMO/ANSI Z1157: in addition to meeting ICG-157 test requirements, the IAPMO/ANSI Z1157 also requires Press ends to be fully tested to IAPMO PS-117 performance requirements which includes the following additional tests:

- 1. Unrestrained Hydrostatic Pressure Test at 20 °C (68°F)
- 2. Unrestrained Hydrostatic Pressure Test at 93 °C (200°F)
- 3. Static Torsion Test for Press Connections
- 4. Bending Test

Options:

Extended lever

Wing Handle

EPDM Seal for Press Ends

5. Vacuum Test

- 6. Hydraulic Shock (Water Hammer) Test
- 7. Vibration Test
- 8. Thermal Cycling Test
- 9. Alternate Thermal Cycling Test
- 10. Dynamic Torsion Test for Press Connections

*Weighted average lead content ≤ 0.25% [†]Tested to the performance criteria of ASME B16.51



Features: Press Ends Leak Detection • MIP Union • Two-Piece Body • PTFE Seats • Full Port • Blowout-Proof Stem

Approvals: IAPMO/ANSI Z1157 (IGC-157) ● NSF/ANSI-61 & 372 ● MSS SP-145 ● Conforms to ASME B16.51†

Size range: 1/2" - 1"

Pressure rating: 250 PSI non-shock cold working pressure Maximum pressure / temperature: 225 PSI at 250° F

Lead-Free* markings:

White handle and blue hang tag

Applications: Drinking Water ● Domestic Hot & Cold Water ● HVAC (condensors, chilled water, hot water heating) ● Isolation and Throttling (half-open to full-open only) ● Connect to Rigid Copper Tubing Manufactured per ASTM B88, Condition H (hard drawn)

Reference Press System catalog for updated Approved Tool and Jaw Compatibility Matrix list.

Not intended for steam or gas usage.

MATERIAL LIST

	PART	SPECIFICATION
1.	Body	Forged DZR Copper Alloy - C46500
2.	Seat Seal	PTFE
3.	0-ring	EPDM - ASTM D2000
4.	Washer	PTFE
5.	Lock Nut	Stainless Steel + Nylon
6.	Handle	Steel, Plated
7.	Stem	Brass
8.	Ball	Chrome Plated Brass - C46500
9.	End Cap	Forged DZR Copper Alloy - C46500
10.	0-ring	EPDM - ASTM D2000
11.	Fitting	Forged DZR Copper Alloy - C46500
12.	Washer	EPDM
13.	Nut	Brass
	·	

OI OI SE PRO-FP600A-LF INSFANSI ST ST CUPCO CUPC

Handle Markings



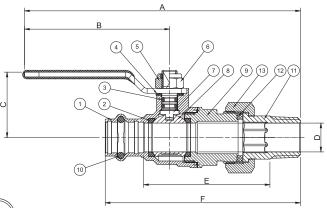






PCMU-FP-600A-LF

Press x MIP Union 1/2" - 1"



PCMU-FP-600A-LF Press x MIP Union 1/2" - 1"

DIMENSIONS—WEIGHTS—QUANTITIES

SIZ	SIZE		Α		3	C			D		<u> </u>	F		Weight	
In.	mm.	In.	mm.	In.	mm.	In.	mm.	In.	mm.	In.	mm.	In.	mm.	Lbs.	Kg.
1/2	12.7	6.31	160.20	3.62	92.00	1.34	34.00	0.59	15.00	2.60	66.00	4.00	101.70	0.6720	0.3048
3/4	19.05	6.92	175.70	4.13	105.00	2.06	52.20	0.79	20.00	2.81	71.50	4.38	111.20	1.0580	0.4799
1	25.40	7.13	181.20	4.13	105.00	2.21	56.20	0.98	25.00	3.05	77.50	4.73	120.20	1.5790	0.7162
3//1" v 1/2"							(omina So	nn						

IAPMO/ANSI Z1157: in addition to meeting ICG-157 test requirements, the IAPMO/ANSI Z1157 also requires Press ends to be fully tested to IAPMO PS-117 performance requirements which includes the following additional tests:

- 1. Unrestrained Hydrostatic Pressure Test at 20 °C (68°F)
- 2. Unrestrained Hydrostatic Pressure Test at 93 °C (200°F)
- 3. Static Torsion Test for Press Connections
- 4. Bending Test 5. Vacuum Test

Options:

Extended lever

Wing Handle

EPDM Seal for Press Ends

- 6. Hydraulic Shock (Water Hammer) Test
- 7. Vibration Test
- 8. Thermal Cycling Test
- 9. Alternate Thermal Cycling Test
- 10. Dynamic Torsion Test for Press Connections

Visit our website for the most current information.

*Weighted average lead content ≤ 0.25% †Tested to the performance criteria of ASME B16.51



Features: Press End Leak Detection • Solder Union • Two-Piece Body • PTFE Seats • Full Port • Blowout-Proof Stem

Approvals: IAPMO/ANSI Z1157 (IGC-157) ● NSF/ANSI-61 & 372 ● MSS SP-145 ● Conforms to ASME B16.51†

Size range: 1/2" - 1"

Pressure rating: 250 PSI non-shock cold working pressure Maximum pressure / temperature: 225 PSI at 250° F

Lead-Free* markings:

White handle and blue hang tag

Applications: Drinking Water ● Domestic Hot & Cold Water ● HVAC (condensors, chilled water, hot water heating) ● Isolation and Throttling (half-open to full-open only) ● Connect to Rigid Copper Tubing Manufactured per ASTM B88, Condition H (hard drawn)

Reference Press System catalog for updated Approved Tool and Jaw Compatibility Matrix list.

Not intended for steam or gas usage.

MATERIAL LIST

		W/ (I E III/ (E E I O I
	PART	SPECIFICATION
1.	Body	Forged DZR Copper Alloy - C46500
2.	Seat Seal	PTFE
3.	O-ring	EPDM - ASTM D2000
4.	Washer	PTFE
5.	Lock Nut	Stainless Steel + Nylon
6.	Handle	Steel, Plated
7.	Stem	Brass
8.	Ball	Chrome Plated Brass - C46500
9.	End Cap	Forged DZR Copper Alloy - C46500
10.	O-ring	EPDM - ASTM D2000
11.	Fitting	Forged DZR Copper Alloy - C46500
12.	Washer	EPDM
13.	Nut	Brass

Options:

- Extended lever
- EPDM Seal for Press Ends
- Wing Handle



Handle Markings



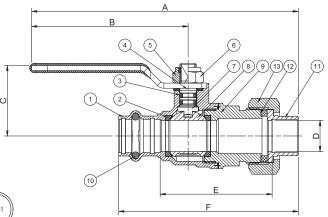






PCSU-FP-600A-LF

Press x Solder Union 1/2" - 1"



PCSU-FP-600A-LF

Press x Solder Union 1/2" - 1"

DIMENSIONS—WEIGHTS—QUANTITIES

S	SIZE		A		3	C		D		E		F		Weight	
In.	mm.	In.	mm.	In.	mm.	ln.	mm.	In.	mm.	In.	mm.	In.	mm.	Lbs.	Kg.
1/2	12.7	5.72	145.20	3.62	92.00	1.34	34.00	0.59	15.00	2.13	54.10	3.41	86.70	0.6130	0.2780
3/4	19.05	6.64	168.70	4.13	105.00	2.06	52.20	0.79	20.00	2.44	62.10	4.10	104.20	1.0010	0.4540
1	25.40	6.90	175.20	4.13	105.00	2.21	56.20	0.98	25.00	2.68	68.10	4.50	114.20	1.4880	0.6749

IAPMO/ANSI Z1157: in addition to meeting ICG-157 test requirements, the IAPMO/ANSI Z1157 also requires Press ends to be fully tested to IAPMO PS-117 performance requirements which includes the following additional tests:

- 1. Unrestrained Hydrostatic Pressure Test at 20 °C (68°F)
- 2. Unrestrained Hydrostatic Pressure Test at 93 $^{\circ}\text{C}$ (200°F)
- 3. Static Torsion Test for Press Connections
- 4. Bending Test
- 5. Vacuum Test

- 6. Hydraulic Shock (Water Hammer) Test
- 7. Vibration Test
- 8. Thermal Cycling Test
- 9. Alternate Thermal Cycling Test
- 10. Dynamic Torsion Test for Press Connections

*Weighted average lead content ≤ 0.25% [†]Tested to the performance criteria of ASME B16.51


VALVES



Pressure-rated bronze, iron and alloy-iron gate, globe and check valves • Pressure-rated bronze ball valves • Boiler specialty valves • Commercial and industrial butterfly valves • Lined butterfly valves • Circuit balancing valves • Carbon and stainless steel ball valves • ANSI flanged steel ball valves • Lined ball valves • Pneumatic and electric actuators and controls • Grooved ball and butterfly valves • High performance butterfly valves • UL/FM fire protection valves • MSS specification valves • Bronze specialty valves • Low pressure gate, globe, check and ball valves • Frostproof sillcocks • Quarter-turn supply stops • Quarter-turn low pressure valves • PVC and CPVC plumbing and industrial ball valves • Bronze & Iron Y-strainers • Sample valves • Sanitary valves • Lead-Free* valves • Coil-Connect® Kits

FITTINGS -

Wrot and cast copper pressure and drainage fittings • Cast copper alloy flanges • Wrot and cast press fittings • ABS and PVC DVVV fittings • Schedule 40 PVC pressure fittings • CPVC CTS fittings • CPVC CTS-to-metal transition fittings • Schedule 80 PVC and CPVC systems • CPVC BlazeMaster® fire protection fittings • Lead-Free* fittings





FLEXIBLE PIPING SYSTEMS



PE-RT and PEX tubing for potable and radiant applications • Insulated tubing • Risers • Ice maker tubing • Silicon Performance Bronze® fittings • Poly alloy fittings • Home Run Manifold® • Radiant heat manifolds • Ball valves and supply stops • Connections, tools and accessories • Radiant heat controls and panels

INDUSTRIAL PLASTICS

Thermoplastic pipe, valves, and fittings in PVC, Corzan® CPVC, polypropylene and PVDF Kynar® • Pneumatic and electric actuation systems • Blaze/Master® CPVC fire protection fittings

BlazeMaster® and Corzan® CPVC are registered trademarks of Lubrizol Advanced Materials. •
Kynar® is a registered trademark of Arkema Inc.



eNIBCO

EDI-Electronic Data Interchange • VMI-Vendor Managed Inventory • NIBCO.com • NIBCOpartner.com





NIBCO INC.
WORLD HEADQUARTERS

WEB: www.nibco.com

1516 MIDDLEBURY STREET ELKHART, IN 46516-4740 DOMESTIC CUSTOMER SERVICE
PHONE: 800.234.0227
FAX: 800.234.0557

PHONE: 888.446.4226 FAX: 888.336.4226

TECHNICAL SERVICE

INTERNATIONAL OFFICE
PHONE: +1/574.295.3327
FAX: +1/574.295.3455

^{*}Weighted average lead content ≤0.25%