

<u>ah</u>ead of th<u>e flo</u>w®

## NIBCO® Press System® Butterfly Valves

Ductile Iron Body • Extended Neck • Geometric Drive Molded-in Seat Liner • Lug Style with Press x Press Female Ends

## Sizes 2 1/2" through 4"

200 PSI/13.8 Bar Non-Shock Cold Working Pressure 250°F Maximum Operating Temperature

DESIGNATED TO MEET MSS-SP67 • MSS-SP25 • API-609 • NSF/ANSI-8 COMMERCIAL HOT 180°F (INCLUDES ANNEX F AND G) AND NSF/ANSI-372

## **MATERIAL LIST**

PART	SPECIFICATION						
Stem	Stainless Steel ASTM A564 Type 17-4PH						
Collar Bushing	Stainless Steel ASTM A276 Type 316						
Stem Seal	Options: See Below*						
Body Seal	Options: See Below*						
Nameplate	Aluminum						
Upper Bushing	Stainless Steel ASTM A276 Type 316						
Liner	Options: See Below*						
Disc	Stainless Steel ASTM A743 Grade CF8M						
Lower Bushing	Stainless Steel ASTM A276 Type 316						
Body Wafer	Ductile Iron ASTM A536						
Body Lug	Ductile Iron ASTM A536						
Flange Body (2)	Carbon Steel						
Flange Gasket (2)	EPDM						
Flange Press Ends (2)	Wrot Copper ASTM B 75 Alloy C12200						
0-Ring (2)	EPDM						
Cap Screws	Carbon Steel						
	Stem Collar Bushing Stem Seal Body Seal Nameplate Upper Bushing Liner Disc Lower Bushing Body Wafer Body Lug Flange Body (2) Flange Gasket (2) Flange Press Ends (2) O-Ring (2)						

Available with lock lever handle or gear operator.

## **DIMENSIONS** — WEIGHTS

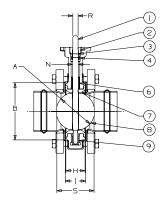
Size	_						G	Metal	Rubber
In. mn	1. A	В	C	D	E	F	Flat	Н	I
2½ 65	2.90	4.69	1.25	5.88	3.27	.38	.370	1.812	1.938
3 80	3.15	5.12	1.25	6.12	3.40	.38	.370	1.812	1.938
4 10	3 4.09	6.12	1.25	6.88	4.00	.38	.403	2.062	2.188

Si In.	ze mm.	J Square	N Dia.	0 B.C.	P Dia.	R Dia.	S No.	Lug Length	Total <u>Weight</u> Lbs. Kg.
21/2	65	3.25	.562	3.25	.437	.500	3.13	Refer to	24.00 10.88
3	80	3.25	.562	3.25	.437	.500	3.44	page 47	26.00 11.78
4	100	3.25	.625	3.25	.437	.562	4.00	for bolt	38.00 17.23
								lengths	

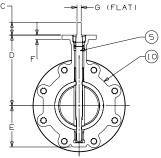
NIBCO® Press System® butterfly valves are designed to meet MSS SP-67 with the exception of the end connection. Male and female press-to-connect ends are new technology not yet covered in the current edition of this specification.

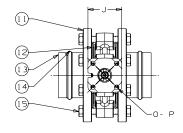
NSF/ANSI 61 NSF/ANSI 372





Female End





NOT RECOMMENDED FOR STEAM SERVICE

Visit our website for the most current information.