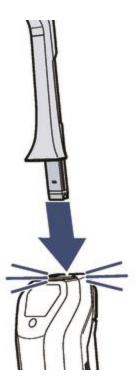
My CrossWave® Cordless Max shuts off automatically | Support

My CrossWave® Cordless Max shuts off automatically | Support

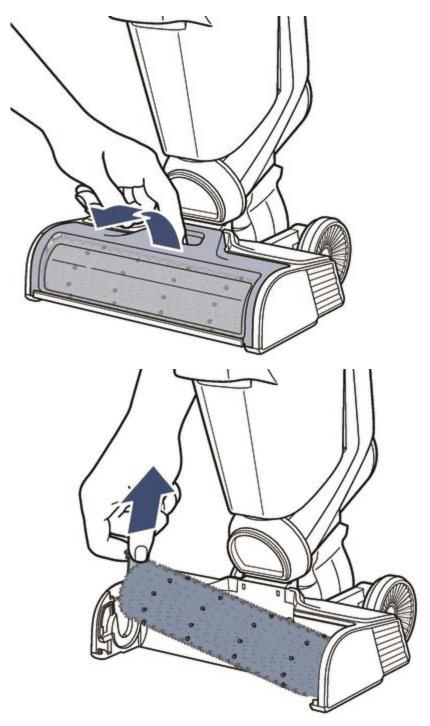
- Machine will automatically shut off if dirty water tank is full, look to see if orange dirty water tank icon is illuminated, and empty dirty water tank
- If machine is shutting off with orange dirty water tank icon is illuminated, but dirty water tank
 is not full, follow the steps in <u>Cleaning Your Dirty Water Tank</u>
- Turn machine on by pressing power button



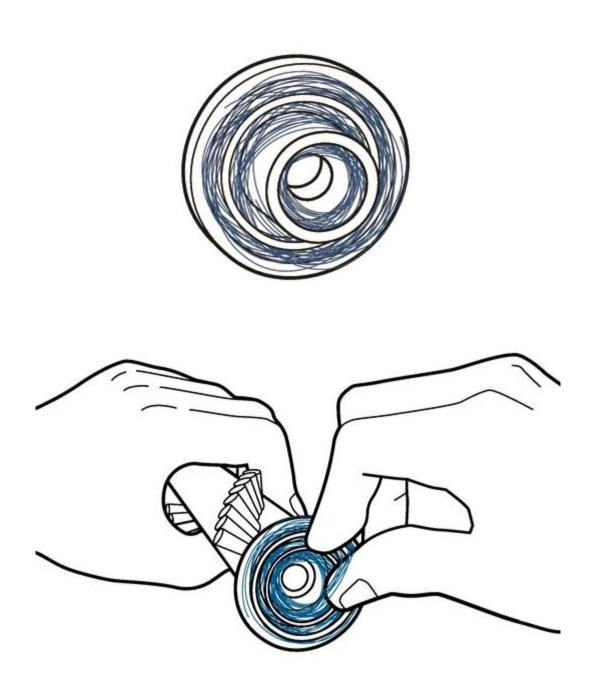
- If machine does not turn on, refer to <u>No Power troubleshooting</u>
- Remove handle by using a screwdriver or other blunt object to press round release button found above clean tank on back of machine
- Pull up on handle to remove
- Reinsert handle into machine until it clicks

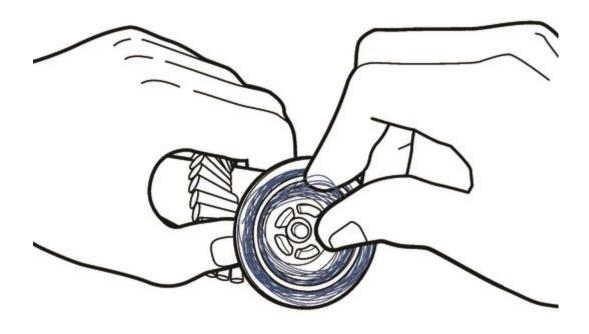


- Recline machine to activate brush roll
- If brush roll does not turn, or machine shuts off after a short time, turn machine off by pressing the Power button
- Remove brush roll window by grabbing pull tab and pulling upward
- Hold brush roll tab and pull upward to remove brush

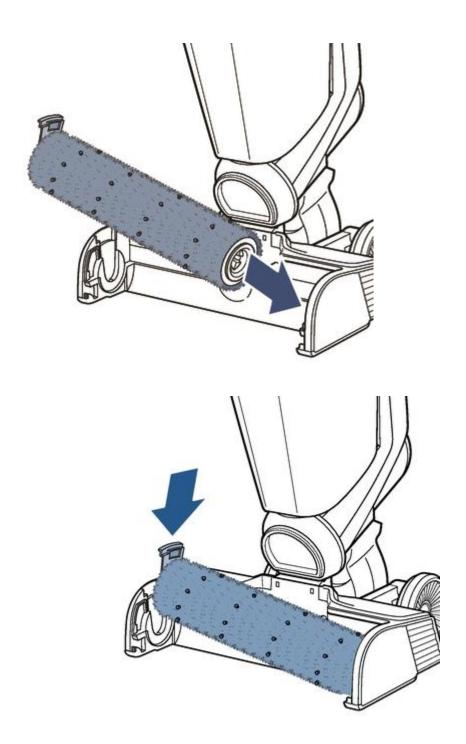


Check ends of brush roll for wrapped debris or hair

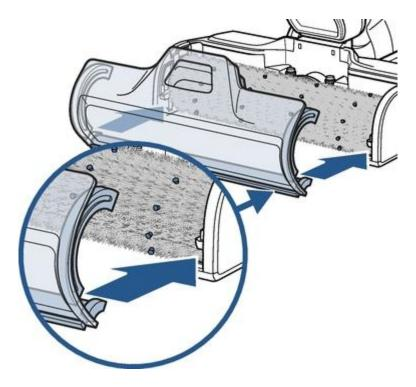




- Check plastic gear end on foot of machine and remove hair or debris wrapped in this area
- o Turn gear by hand to test spin
- If gear doesn't spin, or spins too loosely, visit a <u>BISSELL Authorized Service Center or</u>
 <u>Contact Us</u>
- Hold colored pull tab on brush roll and spin other end
- o If brush doesn't spin, a replacement should be ordered
- Reinstall brush roll by inserting gray tipped end into right side of machine and then pressing down on colored tab until it clicks into place



- Reattach brush roll window
- Line up tabs on front edges of foot and then push window into place until it clicks



- Turn machine on, recline, and test to see if **CrossWave** turns on and will run
- o If not, please contact us