### MW13BDY WALL MIXER CONCEALED BODY

# meir.



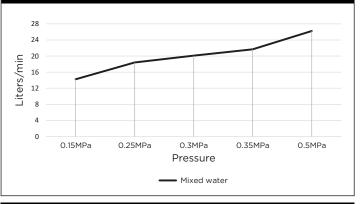
#### FEATURES

- Refer to the Meir website for warranty terms & conditions, and available finishes
- Flow rate 18L p/m at 3 bar pressure.
- European components and cartridge
- Solid brass construction

#### CARE

- Do not install tapware using any form of acetone silicones.
- Do not apply physical items (such as tools)directlytoproduct.
- Never use house-hold or commercial detergents, citrus based cleaners, or abrasive cleaners.
- Clean using a mild washing soap solution rinsed, and dry with a soft cloth.
- Check for any product defects before installation.
- Refer to the installation manual for correct installation.

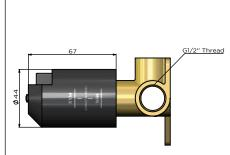
#### FLOW RATE GRAPH



#### CREDENTIALS

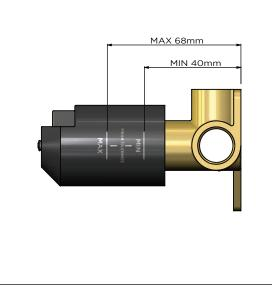
• Watermark AS/NZS 3718WMKA25013

#### SPECIFICATIONS



## 

#### TOLERANCES



#### EXPLODED VIEW

