MW07TS DIVERTER MIXER

meir.°

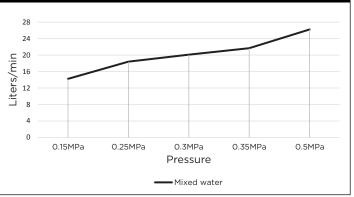
FEATURES

- Refer to the Meir website for warranty terms & conditions, and available finishes.
- In-built diverter switch
- Flow rate 18L p/m at 3 bar pressure.
- European components and cartridge
- Solid brass construction
- Box Weight 1.7Kg

CARE

- Do not install tapware using any form of acetone silicones.
- Do not apply physical items (such as tools)directlytoproduct.
- Never use house-hold or commercial detergents, citrus based cleaners, or abrasive cleaners.
- Clean using a mild washing soap solution rinsed, and dry with a soft cloth.
- Check for any product defects before installation.
- Refer to the installation manual for correct installation.

FLOW RATE GRAPH



CREDENTIALS

• Watermark AS/NZS 3718 WMKA25013

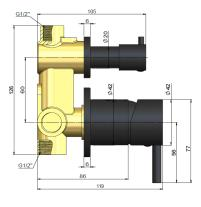
HANDLE VARIANTS

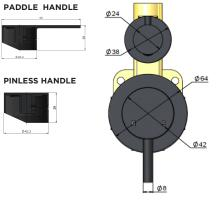


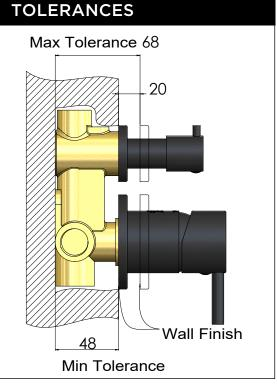


Paddle:MW07TSPD Paddle:MW07TSPDN

SPECIFICATIONS







EXPLODED VIEW

