## MZ0906 SHOWER RAIL SET

# meir.

#### FEATURES

- Refer to the Meir website for warranty terms & conditions, and available finishes
- Flow rate **9** L p/m at 3 bar pressure.
- European components and cartridge
- Solid brass construction
- Box Weight 5.8 kg
- 68mm long 1/2" threaded adapter included for non-AU regions only

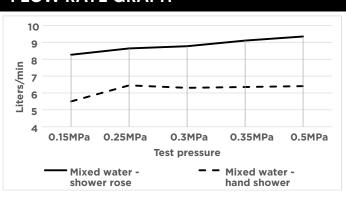
#### CARE

- Do not install tapware using any form of acetone silicones.
- Do not apply physical items (such as tools) directly to product.
- Never use house-hold or commercial detergents, citrus based cleaners, or abrasive cleaners.
- Clean using a mild washing soap solution rinsed, and dry with a soft cloth.
- Check for any product defects before installation.
- Refer to the installation manual for correct installation.

#### CREDENTIALS

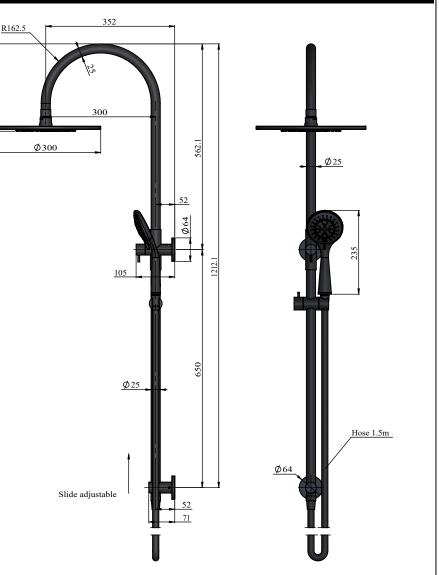
- Watermark AS/NZS3718WMK25965
- 3-star WELS rated
- 9 l**i**tres p/minute
- WELS registration No: S18150

#### FLOW RATE GRAPH

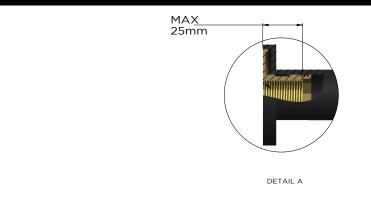


#### SPECIFICATIONS

238.



### TOLERANCES



## MZ0906 SHOWER RAIL SET

# meir.

#### **EXPLODED VIEW**

