7200 SERIES BARBECUE GRILL HOODS

Enhance your BBQ Grilling and capture the professional chef's experience.

Engineered for Beauty and Performance...

DISTINCTIVE DESIGN:

- Simplicity of Design and Function
- Available in 36", 42", 48", 54", 60", 66" and 72" widths
- Generously proportioned 32" depth of hood provides an Exceptional Capture Area
- Design of the Stainless Steel Commercial Baffle Filters adds a Professional Image
- Matching Telescopic Stainless Steel Duct Covers are available for single and double exhaust hoods
- New models have 15" deep top dimensions to improve Aesthetics and Performance

ENDURING QUALITY:

- Powerful Internal Blowers Deliver 1200CFM or 2300CFM
- Heavy gauge commercial stainless steel (#304 grade, 22-gauge)
- Four 12" by 14" baffle filters for Enhanced Performance (six or eight filters on larger models)
- Dimmable 50 watt halogen lights
- Optional In-line Blower(s) Deliver 1266CFM

EASY INSTALLATION & CLEANING:

- Remote blower models are pre-wired for use with most in-line or exterior blowers
- Hoods with internal blowers are all pre-wired and Ready for Installation
- Top only 10" round discharge, two 10" on larger models (for rear discharge use a 10" 90° elbow, not provided)
- Durable, dishwasher safe commercial stainless steel baffle filters
- All stainless steel exterior design is Easy to keep Clean and Eliminates grease traps

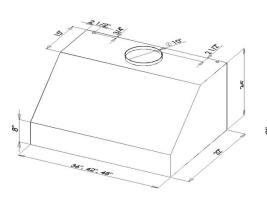
Our latest BBQ Grill Hood features cutting-edge design for maximum performance and beautiful style to bring you the ultimate barbecuing experience.

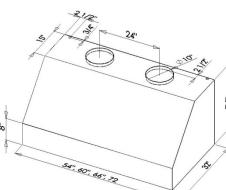


7200 SERIES BARBECUE GRILL HOODS

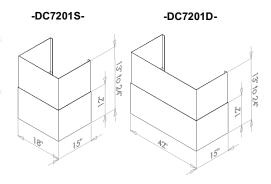
A.Range Hood

B.Range Hood

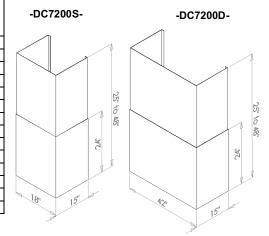




C. Duct Cover (sold separately for ceilings from 9' to 10')



D. Duct Cover (sold separately for ceilings from 10' to 12')



- In-Line Variable SS 3-Speed or Halogen Top Baffle Model Size cfm Light Discharge Motors Remote Lights Filters Control Blower 36" А 7236 X X X X X Α 7236-12 36" 1200 Х X Х Х X 7242 42" Х X А Х X X 42" 1200 Х A 7242-12 X Х X X Х 48" X А 7248 X X X Α 7248-12 48" 1200 X Х Х Х Х В 7254 54" Х X Х Х X Х В 7254-23 54" 2300 Х Х Х Х В Х X 7260 60' Х Х Х 60" 2300 Х В 7260-23 Х Х Х X 66" Х В 7266 X Х Х Х в 7266-23 66" 2300 Х X Х Х Х В Х 7272 72" X X X X 72" 2300 Х В 7272-23 X X X
- All dimensions are nominal +/- 1/8"
- All models exhaust vertically through a 10" roundduct (two 10" on larger models) (For rear discharge use a 10" 90° elbow, not provided)

Universal Metal Industries has a policy of continuous improvements and reserves the right to modify (at any time without notice) any or all of its products, features, designs, components and specifications. For exact dimensions, see the installation instructions included with the product.

For more information please contact your dealer or your Trade-Wind® representative.



UNIVERSAL METAL INDUSTRIES, INC. KITCHEN & BATH VENTILATION

> TRADE-WIND Revised 1/5/2017Item No. 0BL-00-006

800 West Grant Street, Phoenix, AZ 85007 Phone: 800 875-3654 Fax: 800 809-0995 Phone: 602 251-3654 Fax:602 251-3889 twphx.com trade-windonline.com umiphx.com

