

### **PRODUCT**

23" Height Triple Drawer

Item No. DE-DD23

### **DESCRIPTION**

Designer Series, Raised Style - 18" x 23" Height Triple Drawer

### PRODUCT DIMENSIONS

18" WIDTH x23" HEIGHT x23" DEPTH (PRODUCT SIZE) 16-1/2" WIDTH x21" HEIGHT x22" DEPTH (CUT-OUT)

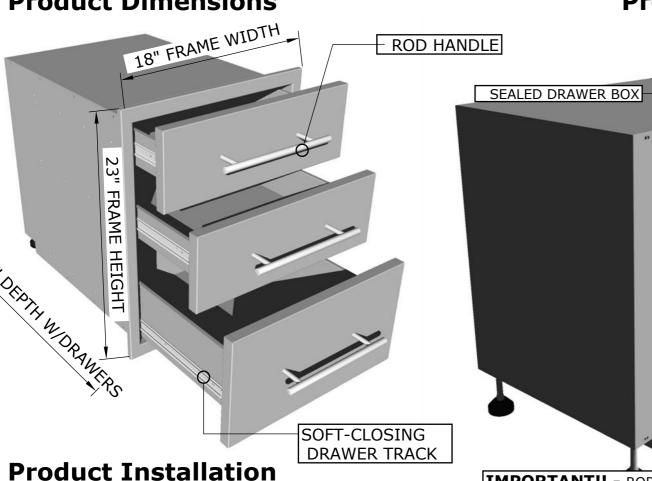
### **SPECIFICATIONS**

Frame is made from 16 gauge 304 SS, and panel's are made from 18 gauge 304 SS. Inside Drawer Box is made with 20 gauge 201 SS. Handle is Solid 304

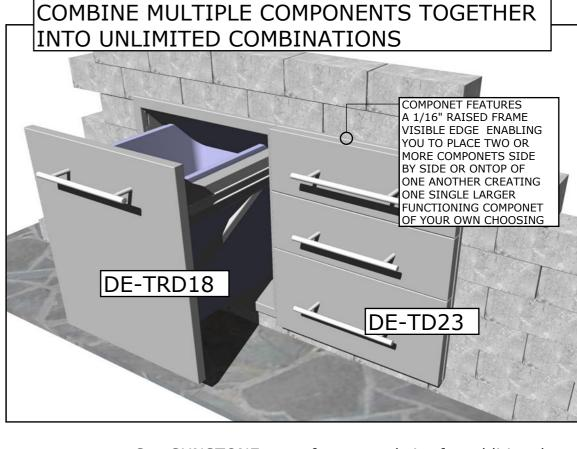
### WARRANTY

•	EXTERIOR FINISH3 YEARS
•	ROD HANDLES3 YEARS
•	DRAWER TRACK 1 YEAR
•	DEG_LEGS1 VEAD

# **Product Dimensions**



**Product Features** 



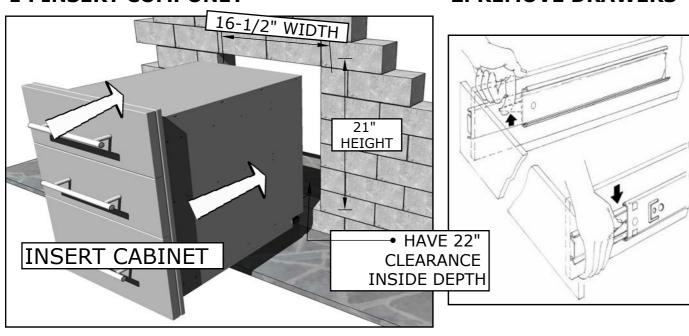
**IMPORTANT!! -** ROD HANDLES ARE MOUNTED TO INSIDE OF EACH PANEL, YOU MUST UNSCREW EACH ONE AND MOUNT ON OUTSIDE OF DRAWER OR DOOR PANEL.

See SUNSTONE manufacture website for additional product support and product tutorials:

www.sunstonemetalproducts.com

# 16-1/2" WIDTH BY 21" HEIGHT BY 22" DEPTH 1. INSERT COMPONET

ISLAND WALL CUT-OUT SIZE IS



## 2. REMOVE DRAWERS

# **REMOVE DRAWERS IN ORDER TO MOUNT BOX**

- Pull the drawer fully open so Levers are visible.
- Push "DOWN" on the right lever, and "UP" on the left lever.
- Holding levers in place, pull drawer toward you.

## 3. MOUNT DRAWER & LOWER LEGS

