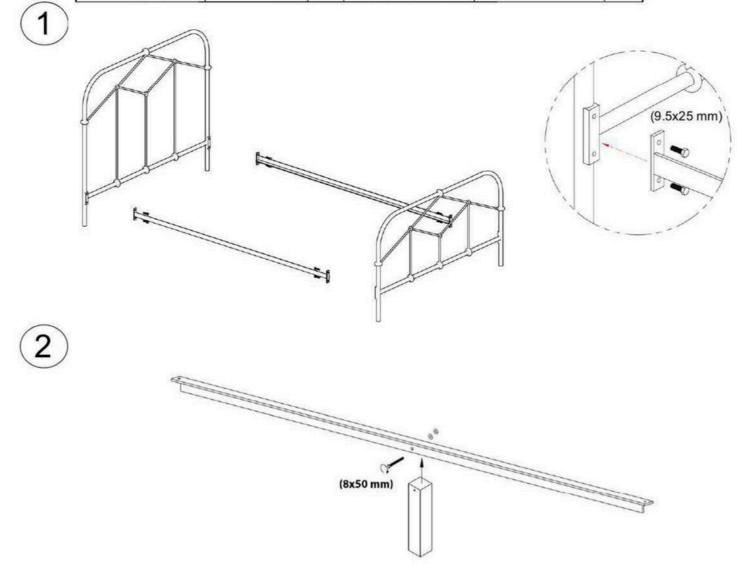
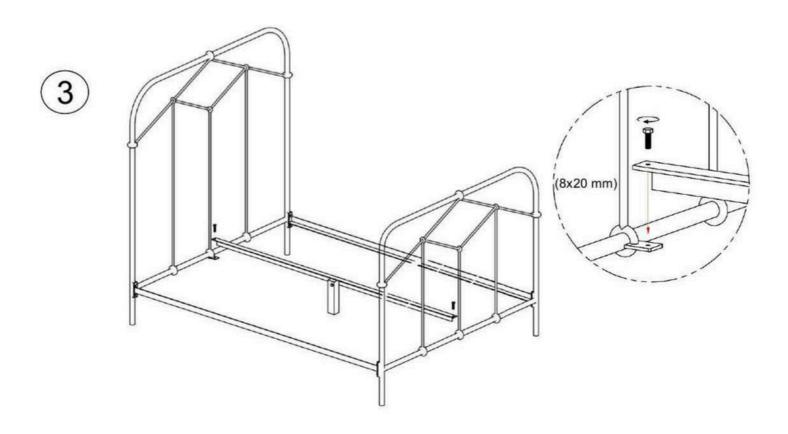
## Assembly Instruction Product Description: IRON TWIN BED

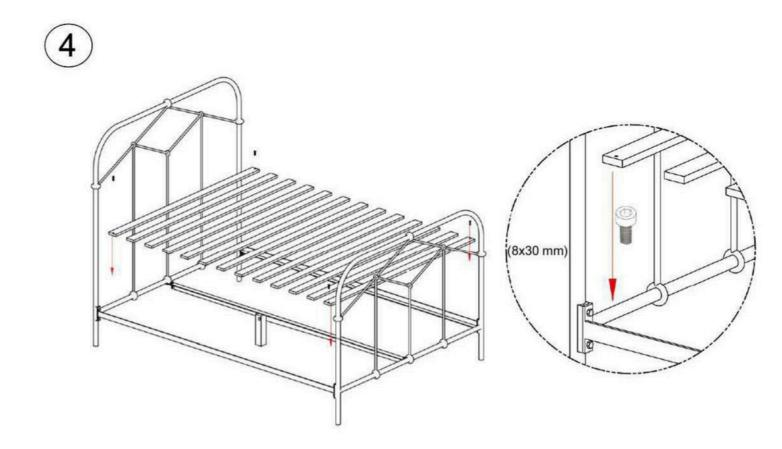
Hardware and Component List:

Hardware/Component List		Qty.	y. Hardware/Component List		Qty
	Headboard	1		Footboard	1
	Side Rail	2		Center Support	1
	Center Leg	1	<b>*</b>	Slats	1
(9.5x25 mm)	Bolt	8	(5 x 16mm)	Washer	2
(8x20 mm)	Bolt	2	(10 mm)	Nut	1
(8x50 mm)	Bolt	1	(14 x 15mm	Wrench	1
(8x30 mm)	Allen Bolt	4	(5 mm)	Allen Key	1



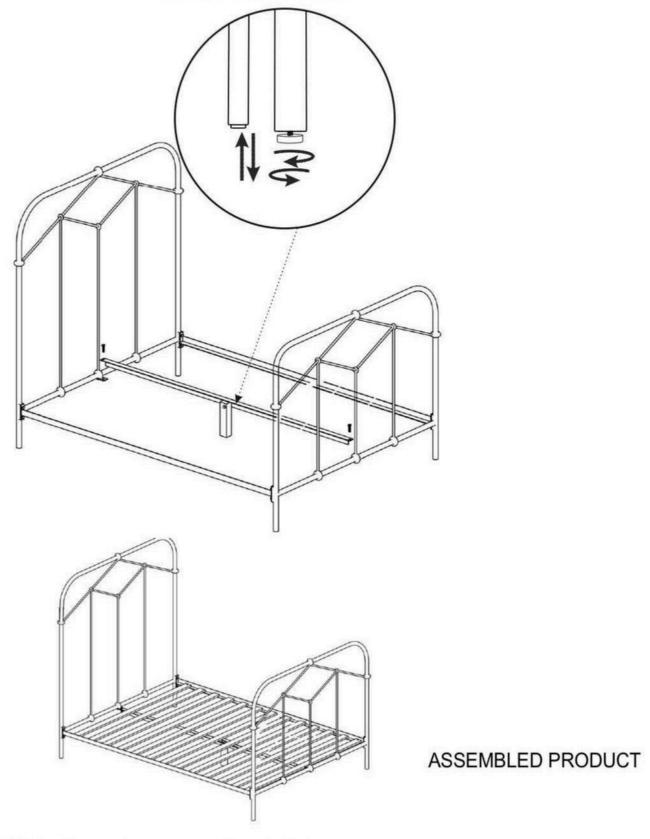
## Assembly Instruction Product Description: IRON TWIN BED







Level Adjustment - Incase any Unalinedment, use levelars to adjust the balance of the item.



CAUTION: Please do not over tighten bolts / screw.